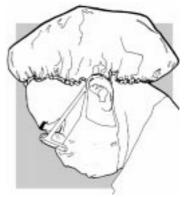
ANNEX 5 Making Protective Clothing

Instruction on Making Headwear

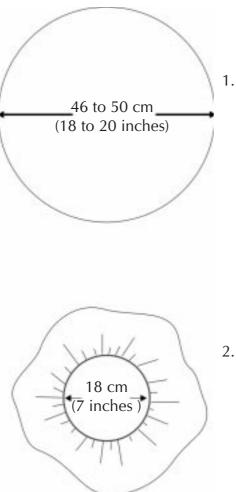
Materials needed:

Elastic 3/4 meter

Cotton cloth 51 cm² (20 square inches)



A homemade head cover



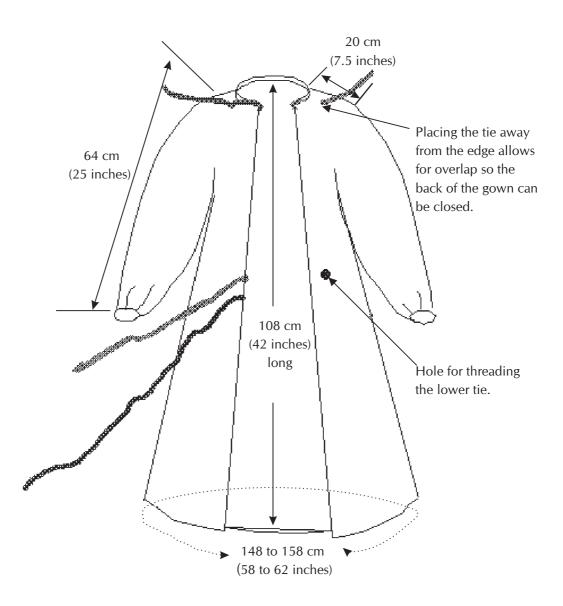
1. Cut a round piece of cotton cloth that is 46 to 50 cm (18 to 20 inches) in diameter.

2. Sew elastic on the edge and shape a circle 18 cm (7 inches) in diameter.

Instruction on Making Gown

Materials needed:

1.5 meters cotton cloth to make one gown

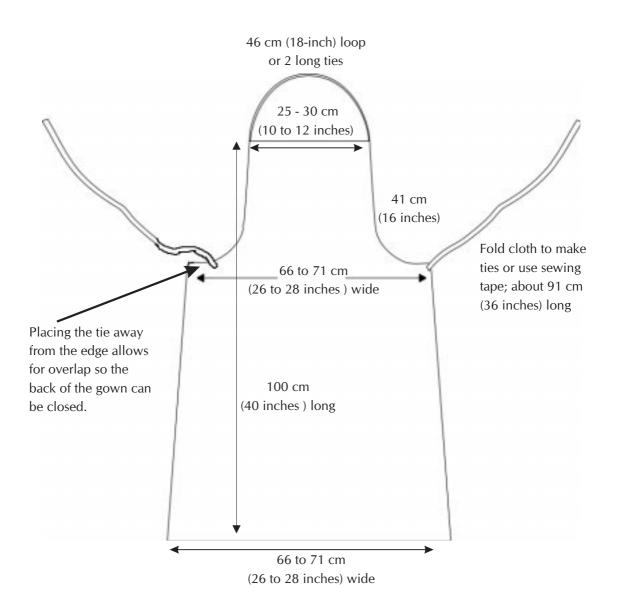


Instruction on Making Aprons

Materials needed (to make 2 aprons):

1¼ meters plastic sheeting or plastic cloth used for covering tables

91 cm (36 inches) sewing tape



Instruction on Making a Cotton Mask

1 meter cotton cloth to make at least 2 masks

50 cm in second colour to make the inside of the masks

1. Cut 4 pieces of cotton cloth to the size shown. 28 to 30 cm 20 cm 2. Cut 1 piece from a (11 to 12 inches) (8 inches) different colour. Use it as the inside of the mask. 3. Sew the 5 pieces 13 cm together and gather (5 inches) or pleat the vertical sides to 13 cm (5 inches) long. Sew all pieces in place. 4. Sew on ties.