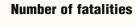
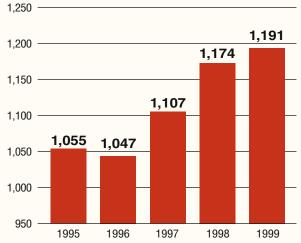
Number of fatalities, 1995–99:	5,574
Average fatalities per year:	1,115
Five-year average fatality rate:	14.3



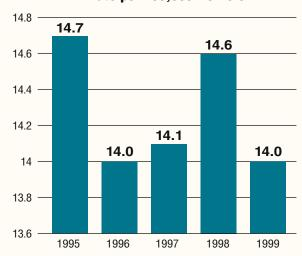
# Construction

### WORK-RELATED FATALITY NUMBERS AND RATES



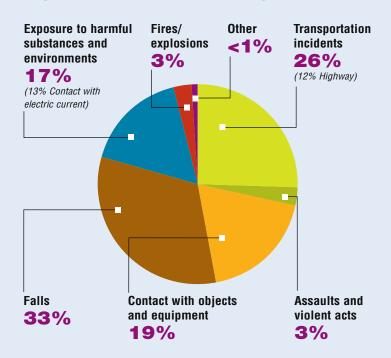


# Rate per 100,000 workers

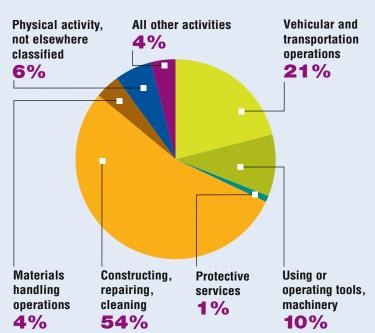


EMPLOYEE STATUS		GENDER		AGE		RACE	
Wage/Salary worker	4,730	Male	5,497	Under 20	196	White	4,072
Self-employed	844	Female	77	20 to 34	1,909	Black/African American	429
				35 to 54	2,626	Hispanic/Latino	876
				55 and older	833	Other races/Not reported	197

### **WORK-RELATED FATALITIES BY EVENT**



## **ACTIVITIES OF FATALLY INJURED WORKERS**





# CONSTRUCTION OCCUPATIONS AND LEADING FATAL EVENT

