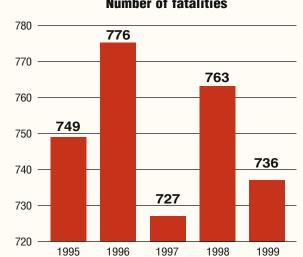
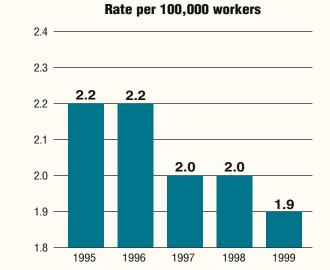
Number of fatalities, 1995–99:	3,751
Average fatalities per year:	750
Five-year average fatality rate:	2.1

Services

WORK-RELATED FATALITY NUMBERS AND RATES



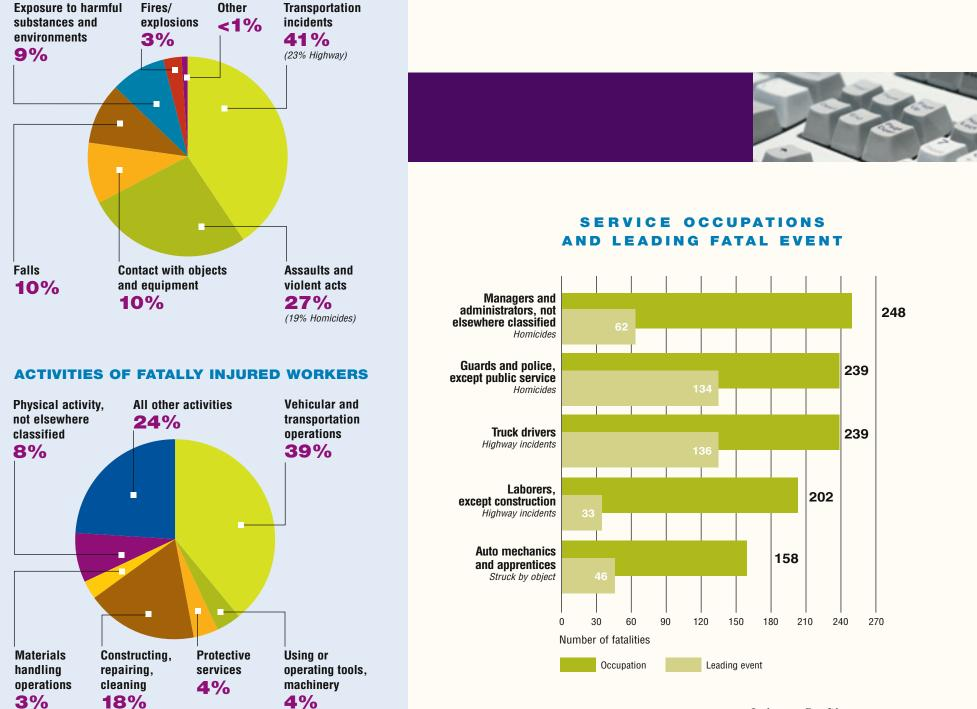




EMPLOYEE STATUS		GENDER		AGE		RACE	
Wage/Salary worker	3,016	Male	3,099	Under 20	103	White	2,679
Self-employed	735	Female	652	20 to 34	1,099	Black/African American	433
				35 to 54	1,714	Hispanic/Latino	400
				55 and older	831	Other races/Not reported	239

58 Industry Profiles

WORK-RELATED FATALITIES BY EVENT



Industry Profiles 59