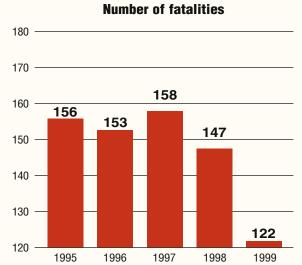
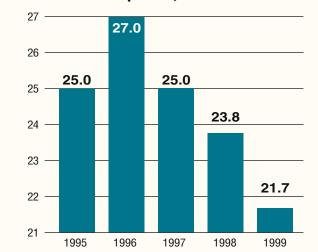
| Number of fatalities, 1995–99: | 736 |
|----------------------------------|------|
| Average fatalities per year: | 147 |
| Five-year average fatality rate: | 24.5 |

Mining

WORK-RELATED FATALITY NUMBERS RATES AND

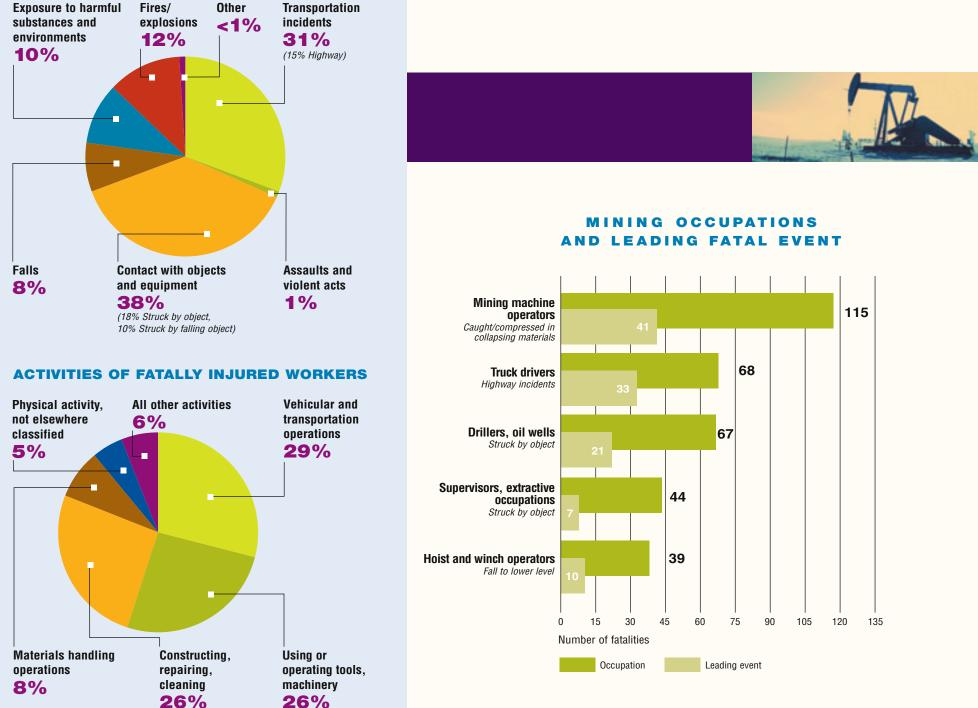




Rate per 100,000 workers

| EMPLOYEE STATUS | | GENDER | | AGE | | RACE | |
|--------------------|-----|--------|-----|--------------|-----|--------------------------|-----|
| Wage/Salary worker | 693 | Male | 728 | Under 20 | 9 | White | 593 |
| Self-employed | 43 | Female | 8 | 20 to 34 | 263 | Black/African American | 33 |
| | | | | 35 to 54 | 375 | Hispanic/Latino | 94 |
| | | | | 55 and older | 89 | Other races/Not reported | 16 |

WORK-RELATED FATALITIES BY EVENT



Industry Profiles 55