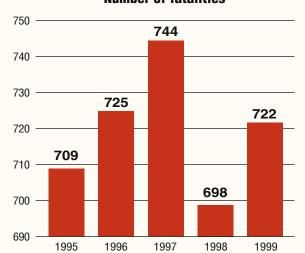
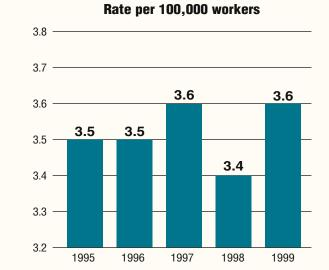
Number of fatalities, 1995–99:	3,598
Average fatalities per year:	720
Five-year average fatality rate:	3.5

## Manufacturing

## WORK-RELATED FATALITY NUMBERS AND RATES



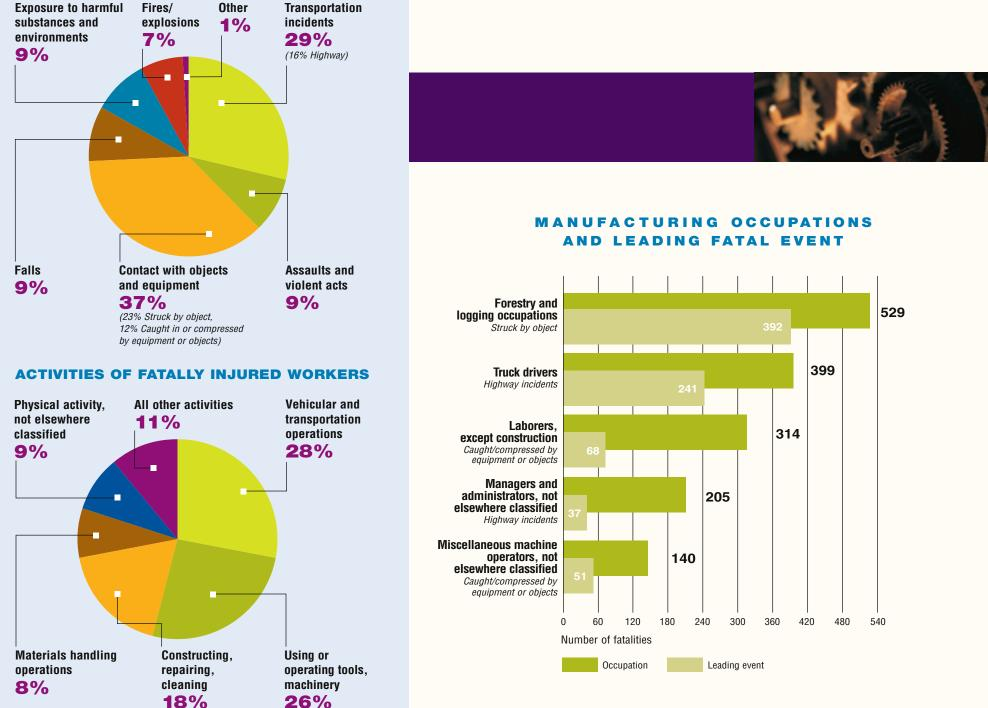
Number of fatalities



EMPLOYEE STATUS		GENDER		AGE		RACE	
Wage/Salary worker	3,257	Male	3,389	Under 20	84	White	2,688
Self-employed	341	Female	209	20 to 34	996	Black/African American	439
				35 to 54	1,775	Hispanic/Latino	327
				55 and older	737	Other races/Not reported	144

## 52 Industry Profiles

## WORK-RELATED FATALITIES BY EVENT



Industry Profiles 53