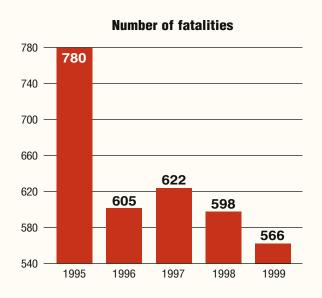
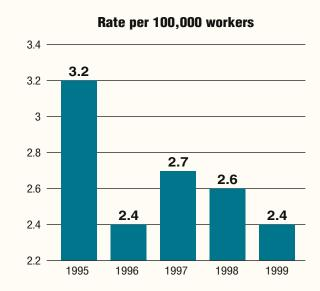
Number of fatalities, 1995–99:	3,171
Average fatalities per year:	634
Five-year average fatality rate:	2.7



# Government

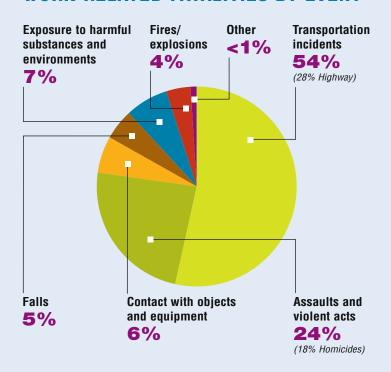
### WORK-RELATED FATALITY NUMBERS AND RATES



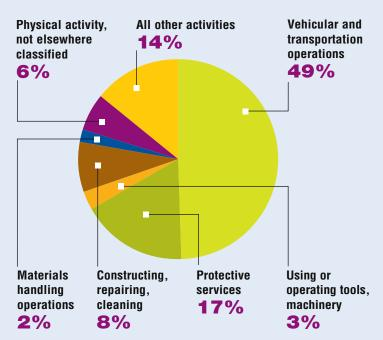


EMPLOYEE STATUS		GENDER		AGE		RACE	
Wage/Salary worker	3,171	Male	2,758	Under 20	80	White	2,470
		Female	413	20 to 34	1,073	Black/African American	386
				35 to 54	1,460	Hispanic/Latino	174
				55 and older	547	Other races/Not reported	141

### **WORK-RELATED FATALITIES BY EVENT**



## **ACTIVITIES OF FATALLY INJURED WORKERS**





# **GOVERNMENT OCCUPATIONS** AND LEADING FATAL EVENT

