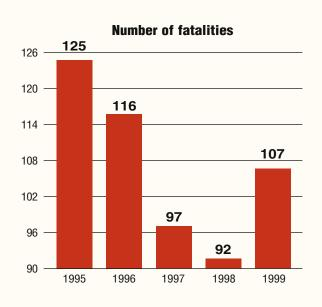
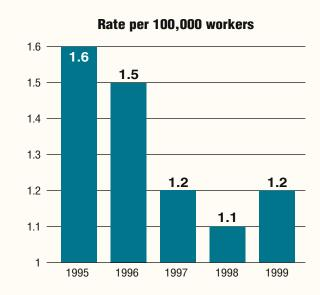
Number of fatalities, 1995–99:	537
Average fatalities per year:	107
Five-year average fatality rate:	1.3



Finance, insurance, real estate

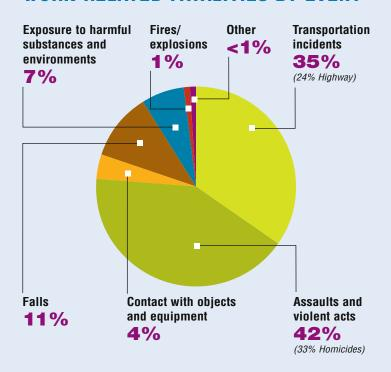
WORK-RELATED FATALITY NUMBERS AND RATES



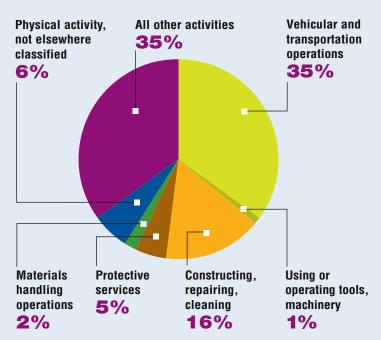


EMPLOYEE STATUS		GENDER		AGE		RACE	
Wage/Salary worker	433	Male	400	Under 20	_	White	410
Self-employed	104	Female	137	20 to 34	112	Black/African American	44
				35 to 54	267	Hispanic/Latino	52
				55 and older	155	Other races/Not reported	31

WORK-RELATED FATALITIES BY EVENT



ACTIVITIES OF FATALLY INJURED WORKERS





FINANCE, INSURANCE, AND REAL ESTATE OCCUPATIONS AND LEADING FATAL EVENT

