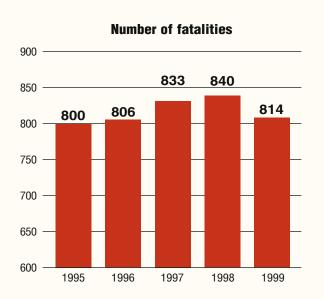
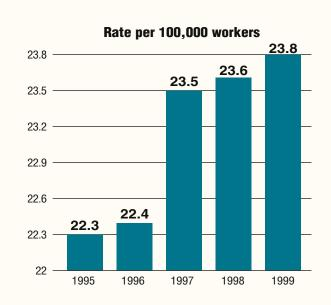
| Number of fatalities, 1995–99:   | 4,093 |
|----------------------------------|-------|
| Average fatalities per year:     | 819   |
| Five-year average fatality rate: | 23.0  |



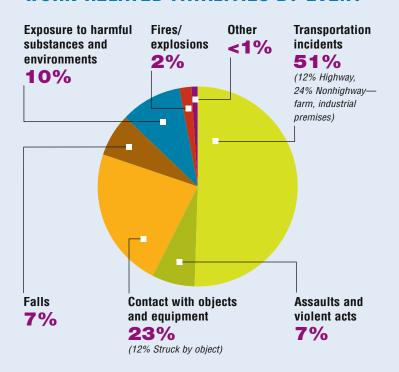
# Agriculture, forestry, and fishing



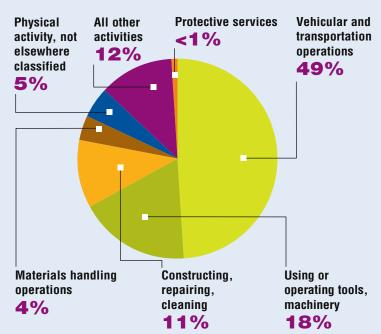


| EMPLOYEE STATUS    |       | GENDER |       | AGE          |       | RACE                     |       |
|--------------------|-------|--------|-------|--------------|-------|--------------------------|-------|
| Wage/Salary worker | 1,621 | Male   | 3,957 | Under 20     | 227   | White                    | 3,225 |
| Self-employed      | 2,472 | Female | 136   | 20 to 34     | 798   | Black/African American   | 184   |
|                    |       |        |       | 35 to 54     | 1,363 | Hispanic/Latino          | 513   |
|                    |       |        |       | 55 and older | 1,696 | Other races/Not reported | 171   |

### **WORK-RELATED FATALITIES BY EVENT**



## **ACTIVITIES OF FATALLY INJURED WORKERS**





# AGRICULTURE, FORESTRY, AND FISHING OCCUPATIONS AND LEADING FATAL EVENT

