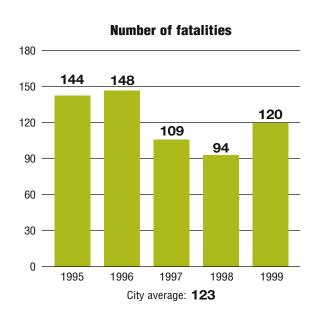
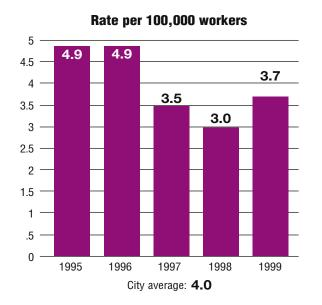
Total fatalities, 1995–99:	615
Average fatalities per year:	123
Five-year average fatality rate:	4.0



New York City

WORK-RELATED FATALITY NUMBERS AND RATES

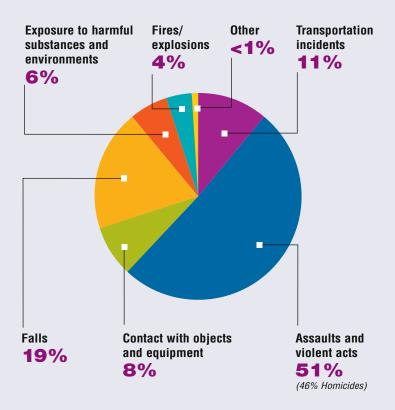




EMPLOYEE STATUS		GENDER		AGE		RACE	
Wage/Salary worker	532	Male	582	Under 20	13	White	242
Self-employed	83	Female	33	20 to 34	200	Black/African American	131
				35 to 54	315	Hispanic/Latino	172
				55 and older	87	Other races/Not reported	70

^{*}Please see caveats regarding the calculation of State rates in the State Profiles section introduction page and appendix II.

WORK-RELATED FATALITIES BY EVENT

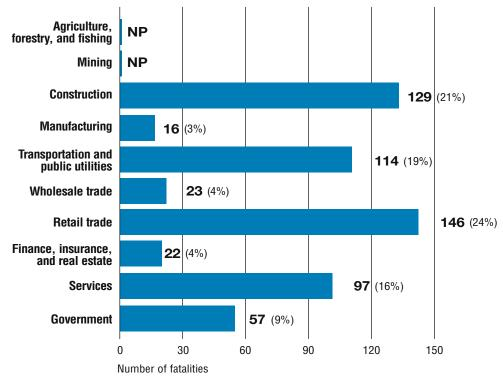


OCCUPATIONS WITH THE MOST **FATALITIES**

OCCUPATION NU	NUMBER (%)		
Transportation and material moving occupations	126 (20%)		
Sales occupations	104 (17%)		
Handlers, equipment cleaners, helpers, and laborers	91 (15%)		
Construction trades	52 (8%)		
Protective service occupations	50 (8%)		



WORK-RELATED FATALITIES BY MAJOR INDUSTRY



NP indicates no data reported or data that do not meet publication criteria.