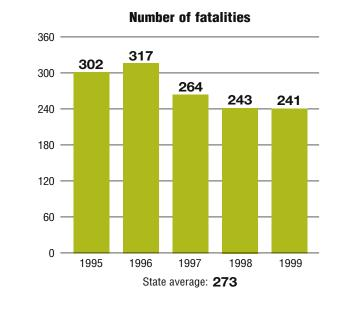
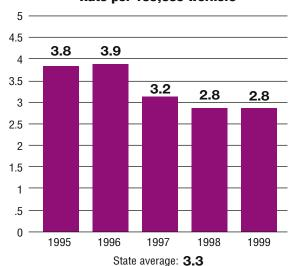
Total fatalities, 1995–99:	1,367
Average fatalities per year:	273
Five-year average fatality rate:	3.3

New York (including New York City)

WORK-RELATED FATALITY NUMBERS AND RATES*



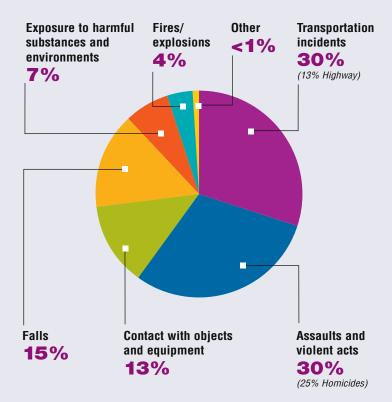


Rate per 100,000 workers

EMPLOYEE STATUS		GENDER		AGE		RACE	
Wage/Salary worker	1,102	Male	1,262	Under 20	39	White	845
Self-employed	265	Female	105	20 to 34	363	Black/African American	188
				35 to 54	654	Hispanic/Latino	219
				55 and older	284	Other races/Not reported	115

*Please see caveats regarding the calculation of State rates in the State Profiles section introduction page and appendix II.

WORK-RELATED FATALITIES BY EVENT

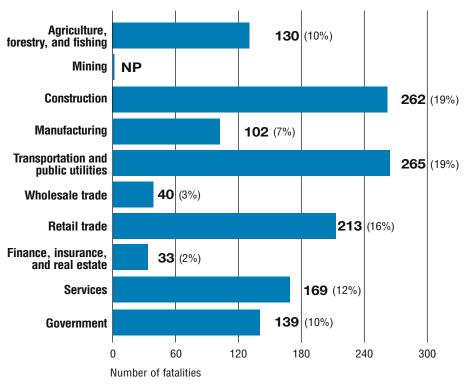


OCCUPATIONS WITH THE MOST Fatalities

OCCUPATION NUI	NUMBER (%)		
Transportation and material moving occupations	247 (18%)		
Handlers, equipment cleaners, helpers, and laborers	219 (16%)		
Sales occupations	145 (11%)		
Construction trades	106 (8%)		
Service occupations, except protective and household	90 (7%)		



WORK-RELATED FATALITIES BY MAJOR INDUSTRY



NP indicates no data reported or data that do not meet publication criteria.