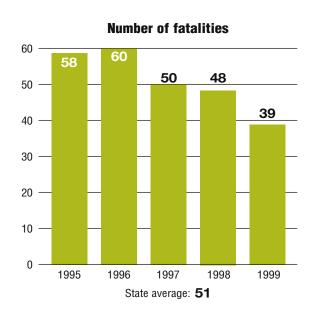
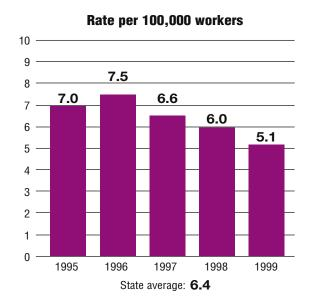
Total fatalities, 1995–99:	255
Average fatalities per year:	51
Five-year average fatality rate:	6.4



New Mexico

WORK-RELATED FATALITY NUMBERS AND RATES*

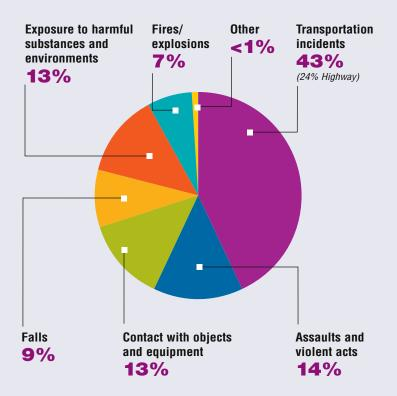




EMPLOYEE STATUS		GENDER		AGE		RACE	
Wage/Salary worker	206	Male	237	Under 20	6	White	142
Self-employed	49	Female	18	20 to 34	71	Black/African American	7
				35 to 54	136	Hispanic/Latino	93
				55 and older	41	Other races/Not reported	13

^{*}Please see caveats regarding the calculation of State rates in the State Profiles section introduction page and appendix II.

WORK-RELATED FATALITIES BY EVENT

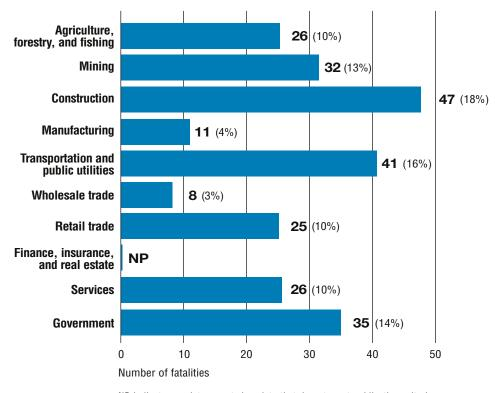


OCCUPATIONS WITH THE MOST **FATALITIES**

OCCUPATION NUI	MBER (%)
Transportation and material moving occupations	59 (23%)
Construction trades	28 (11%)
Handlers, equipment cleaners, helpers, and laborers	22 (9%)
Sales occupations	19 (7%)
Mechanics and repairers	14 (5%)
Other agricultural and related occupations	14 (5%)



WORK-RELATED FATALITIES BY MAJOR INDUSTRY



NP indicates no data reported or data that do not meet publication criteria.