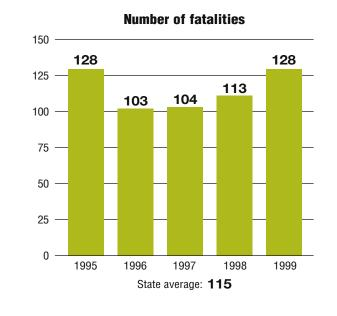
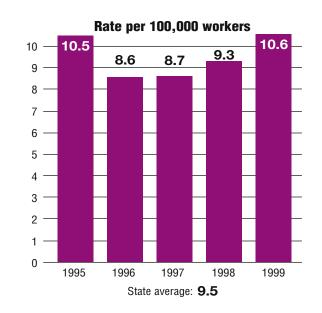
Total fatalities, 1995–99:	576
Average fatalities per year:	115
Five-year average fatality rate:	9.5

Mississippi

WORK-RELATED FATALITY NUMBERS AND RATES*

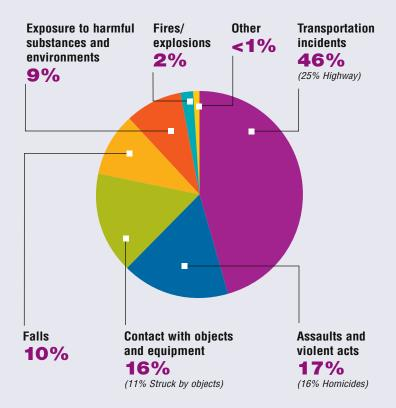




EMPLOYEE STATUS		GENDER		AGE		RACE	
Wage/Salary worker	448	Male	526	Under 20	22	White	383
Self-employed	128	Female	50	20 to 34	158	Black/African American	169
				35 to 54	261	Hispanic/Latino	12
				55 and older	135	Other races/Not reported	12

*Please see caveats regarding the calculation of State rates in the State Profiles section introduction page and appendix II.

WORK-RELATED FATALITIES BY EVENT



OCCUPATIONS WITH THE MOST Fatalities

OCCUPATION NU	NUMBER (%)		
Transportation and material moving occupations	145 (25%)		
Handlers, equipment cleaners, helpers, and laborers	59 (10%)		
Construction trades	51 (9%)		
Sales occupations	50 (9%)		
Forestry and logging occupations	46 (8%)		



WORK-RELATED FATALITIES BY MAJOR INDUSTRY

