To: County Commissioners

Community Corrections Directors

Sheriffs

Supervisory Authorities

Local Public Safety Coordinating Council Chairs

From: Ginger Martin, Administrator

Community Corrections Division

Subj: COMMUNITY CORRECTIONS OUTCOME MEASURES FOR 2nd HALF 2002

Enclosed are the 2nd Half 2002 performance outcome measure results for your county. Meeting these outcomes is part of the intergovernmental agreement between the state and the county. The outcome measures are:

- 1. Reduce recidivism, as measured by felony convictions from initial admission to probation, tracking for three years from admission.
- 2. Reduce recidivism, as measured by felony convictions from first release to parole/post-prison supervision, tracking for three years from release.
- 3. Increase the percentage of positive case closures for offenders on probation.
- 4. Increase the percentage of positive case closures for offenders on parole/post-prison supervision.
- 5. Reduce the rate of high-risk offenders on abscond status.
- 6. Increase the percentage of restitution and compensatory fines collected that is owed to victims (this outcome is in development and is not being reported out on at this time).

Also enclosed are performance data, tables and charts for each outcome. If you do not receive certain charts specific to your county's performance, it is because the number of offenders in the category was very small, making such charts difficult to interpret and present. For comparison purposes, additional tables and charts are included to demonstrate how your 2nd Half 2002 rates compare to other counties.

If you have any questions, comments, or suggestions about the attachments, please contact Denise Sitler at (503) 945-9061 or by email at denise.sitler@doc.state.or.us.

c: Central Office Administration Director's Office

Baker

PAROLE/PPS

Cumulative Percent Convicted of Any Felony After First Release to Parole/PPS

Release	Percent convicted in months		
Cohort	12	24	36
2nd/94	0.0	0.0	33.3
1st/95	0.0	0.0	25.0
2nd/95	33.3	33.3	100.0
1st/96	33.3	33.3	40.0
2nd/96	33.3	40.0	45.5
1st/97	0.0	0.0	12.5
2nd/97	0.0	66.7	66.7
1st/98	33.3	33.3	50.0
2nd/98	30.0	30.0	36.4
1st/99	0.0	28.6	22.2
2nd/99	0.0	0.0	0.0
1st/00	0.0	16.7	_
2nd/00	0.0	0.0	
1st/01	25.0		<u> </u>
2nd/01	22.2		

PROBATION

Cumulative Percent Convicted of Any Felony After First Sentence to Felony Probation

	Percent conv	/icted in n	nonths
	12	24	36
L	0.0	10.0	10.0
	18.8	22.2	23.5
L	20.0	29.0	29.0
	21.4	30.8	30.8
L	15.4	13.3	28.6
	22.2	22.2	20.0
	5.0	15.8	15.8
	26.3	41.2	44.4
	0.0	0.0	0.0
Γ	15.4	21.4	33.3
L	12.5	17.6	17.6
	13.3	13.3	
	7.4	14.8	
Г	15.8		<u> </u>
I	11.8		

Note: Slight changes from previous reports may occur due to data updating/editing.

Parole:

Recidivism is defined as the total percentage of a release cohort that was convicted of any felony at any time within the specified number of months following release from prison.

A release cohort is defined as comprising all individuals who were released to parole or PPS during a six month period. It excludes those released from prison following a revocation from parole/PPS. Inmates initially released on temporary or transitional leave are also included as of their parole or PPS date.

A county's release cohorts are defined as offenders under the county's supervision at the end of the specified number of months following release from incarceration, plus offenders who committed new felonies within that period.

Probation: Recidivism is defined as the total percentage of an admission cohort that was convicted of any felony at any time within the specified number of months after beginning probation. New convictions within 60 days of the original sentence are not counted, as they are assumed to be due to later court hearings for crimes committed prior or current to the subject probation.

> An admission cohort is defined as comprising all individuals who were sentenced for the first time to felony probation during the same six month period. Some offenders have been sentenced to probation more than once. Each new probation admission is considered a separate case.

A county's admission cohorts are defined as offenders under the county's supervision at the end of the specified number of months following admission to probation, plus offenders who committed new felonies within that period.

Benton

PAROLE/PPS

Cumulative Percent Convicted of Any Felony After First Release to Parole/PPS

	Percent convicted in months		
Cohort	12	24	36
2nd/94	23.1	53.8	53.8
1st/95	23.1	53.8	53.8
2nd/95	27.3	45.5	45.5
1st/96	18.8	26.7	40.0
2nd/96	22.2	27.8	27.8
1st/97	6.7	6.3	18.8
2nd/97	16.7	27.3	50.0
1st/98	7.7	15.4	15.4
2nd/98	9.5	19.0	19.0
1st/99	20.0	33.3	40.9
2nd/99	7.1	50.0	50.0
1st/00	9.1	10.0	
2nd/00	7.1	5.3	
1st/01	9.5		
2nd/01	3.8		

PROBATION

Cumulative Percent Convicted of Any Felony After First Sentence to Felony Probation

Percent convicted in months			
12	24	36	
11.4	14.3	18.2	
18.2	26.5	27.5	
9.1	24.6	24.1	
16.1	23.7	25.4	
16.3	17.0	23.9	
4.6	20.0	22.2	
15.2	22.2	25.0	
17.0	23.5	33.3	
7.0	17.9	24.5	
10.7	14.3	19.0	
15.6	22.2	25.0	
13.6	25.0		
24.4	32.5		
11.3			
11.9			

Note: Slight changes from previous reports may occur due to data updating/editing.

Parole:

Recidivism is defined as the total percentage of a release cohort that was convicted of any felony at any time within the specified number of months following release from prison.

A release cohort is defined as comprising all individuals who were released to parole or PPS during a six month period. It excludes those released from prison following a revocation from parole/PPS. Inmates initially released on temporary or transitional leave are also included as of their parole or PPS date.

A county's release cohorts are defined as offenders under the county's supervision at the end of the specified number of months following release from incarceration, plus offenders who committed new felonies within that period.

Probation: Recidivism is defined as the total percentage of an admission cohort that was convicted of any felony at any time within the specified number of months after beginning probation. New convictions within 60 days of the original sentence are not counted, as they are assumed to be due to later court hearings for crimes committed prior or current to the subject probation.

> An admission cohort is defined as comprising all individuals who were sentenced for the first time to felony probation during the same six month period. Some offenders have been sentenced to probation more than once. Each new probation admission is considered a separate case.

A county's admission cohorts are defined as offenders under the county's supervision at the end of the specified number of months following admission to probation, plus offenders who committed new felonies within that period.

Clackamas

PAROLE/PPS

Cumulative Percent Convicted of Any Felony After First Release to Parole/PPS

Percent convicted in ... months Cohort 12 24 2nd/94 16.4 15.1 31.5 1st/95 13.6 23.2 28.4 2nd/95 13.3 23.8 34.9 1st/96 11.3 21.6 29.2 2nd/96 14.7 29.0 41.4 1st/97 7.9 17.5 23.7 2nd/97 13.6 32.3 24.8 1st/98 11.8 22.4 31.5 2nd/98 18.9 26.7 32.0 1st/99 10.6 16.3 21.3 2nd/99 12.1 25.0 30.0 1st/00 16.0 19.6 2nd/00 12.1 17.9 1st/01 11.9 2nd/01 14.2

PROBATION

Cumulative Percent Convicted of Any Felony After First Sentence to Felony Probation

Percent convicted in months			
12	24	36	
11.8	18.1	23.0	
16.6	22.3	24.9	
12.2	21.5	24.5	
10.6	20.8	25.0	
8.6	15.1	18.6	
9.0	14.3	20.0	
12.6	17.9	21.6	
10.3	16.8	21.9	
10.7	15.2	18.1	
12.7	18.5	20.6	
10.2	17.1	19.8	
8.6	14.7		
8.1	15.4		
8.8			
8.9			

Note: Slight changes from previous reports may occur due to data updating/editing.

Parole:

Recidivism is defined as the total percentage of a release cohort that was convicted of any felony at any time within the specified number of months following release from prison.

A release cohort is defined as comprising all individuals who were released to parole or PPS during a six month period. It excludes those released from prison following a revocation from parole/PPS. Inmates initially released on temporary or transitional leave are also included as of their parole or PPS date.

A county's release cohorts are defined as offenders under the county's supervision at the end of the specified number of months following release from incarceration, plus offenders who committed new felonies within that period.

Probation: Recidivism is defined as the total percentage of an admission cohort that was convicted of any felony at any time within the specified number of months after beginning probation. New convictions within 60 days of the original sentence are not counted, as they are assumed to be due to later court hearings for crimes committed prior or current to the subject probation.

> An admission cohort is defined as comprising all individuals who were sentenced for the first time to felony probation during the same six month period. Some offenders have been sentenced to probation more than once. Each new probation admission is considered a separate case.

A county's admission cohorts are defined as offenders under the county's supervision at the end of the specified number of months following admission to probation, plus offenders who committed new felonies within that period.

Clatsop

PAROLE/PPS

Cumulative Percent Convicted of Any Felony After First Release to Parole/PPS

	Percent convicted in months		
Cohort	12	24	36
2nd/94	6.7	21.4	26.7
1st/95	12.5	33.3	44.4
2nd/95	23.5	26.3	33.3
1st/96	12.5	37.5	30.0
2nd/96	14.3	19.0	23.8
1st/97	8.7	12.5	12.5
2nd/97	13.6	28.6	27.3
1st/98	12.5	12.5	25.0
2nd/98	16.7	26.9	34.6
1st/99	14.3	40.0	55.0
2nd/99	14.8	29.6	33.3
1st/00	21.1	31.6	
2nd/00	6.7	20.0	
1st/01	9.7		
2nd/01	10.3		

PROBATION

Cumulative Percent Convicted of Any Felony After First Sentence to Felony Probation

Percent conv	icted in r	nonths
12	24	36
10.3	21.6	25.6
0.0	12.9	16.7
21.6	23.7	27.5
8.7	12.8	19.1
14.9	20.8	29.8
8.7	22.2	24.4
17.0	23.9	28.3
4.0	20.0	24.0
4.4	13.3	22.2
5.7	17.3	18.9
6.3	19.6	25.5
8.9	17.4	
7.4	13.5	
6.6		
11.9		

Note: Slight changes from previous reports may occur due to data updating/editing.

Parole:

Recidivism is defined as the total percentage of a release cohort that was convicted of any felony at any time within the specified number of months following release from prison.

A release cohort is defined as comprising all individuals who were released to parole or PPS during a six month period. It excludes those released from prison following a revocation from parole/PPS. Inmates initially released on temporary or transitional leave are also included as of their parole or PPS date.

A county's release cohorts are defined as offenders under the county's supervision at the end of the specified number of months following release from incarceration, plus offenders who committed new felonies within that period.

Probation: Recidivism is defined as the total percentage of an admission cohort that was convicted of any felony at any time within the specified number of months after beginning probation. New convictions within 60 days of the original sentence are not counted, as they are assumed to be due to later court hearings for crimes committed prior or current to the subject probation.

> An admission cohort is defined as comprising all individuals who were sentenced for the first time to felony probation during the same six month period. Some offenders have been sentenced to probation more than once. Each new probation admission is considered a separate case.

A county's admission cohorts are defined as offenders under the county's supervision at the end of the specified number of months following admission to probation, plus offenders who committed new felonies within that period.

Columbia

PAROLE/PPS

Cumulative Percent Convicted of Any Felony After First Release to Parole/PPS

	Percent convicted in months		
Cohort	12	24	36
2nd/94	0.0	25.0	23.1
1st/95	0.0	30.0	27.3
2nd/95	19.0	38.1	38.1
1st/96	23.1	23.1	30.8
2nd/96	12.5	13.3	26.7
1st/97	9.1	9.1	18.2
2nd/97	13.3	18.8	29.4
1st/98	4.0	7.7	11.5
2nd/98	8.3	16.0	29.2
1st/99	27.3	41.7	45.5
2nd/99	15.2	20.6	24.2
1st/00	13.6	16.7	
2nd/00	13.6	21.7	
1st/01	12.0		
2nd/01	7.1		

PROBATION

Cumulative Percent Convicted of Any Felony After First Sentence to Felony Probation

Percent convicted in months			
12	24	36	
15.8	25.0	26.8	
15.2	23.9	25.5	
5.3	5.7	8.8	
3.8	7.4	9.1	
3.3	10.2	15.0	
3.2	16.1	23.3	
3.8	17.0	16.7	
7.3	14.3	26.2	
13.3	21.7	21.3	
13.4	15.7	21.4	
2.4	5.1	7.5	
1.5	10.4		
6.3	12.5		
13.2			
10.2			

Note: Slight changes from previous reports may occur due to data updating/editing.

Parole:

Recidivism is defined as the total percentage of a release cohort that was convicted of any felony at any time within the specified number of months following release from prison.

A release cohort is defined as comprising all individuals who were released to parole or PPS during a six month period. It excludes those released from prison following a revocation from parole/PPS. Inmates initially released on temporary or transitional leave are also included as of their parole or PPS date.

A county's release cohorts are defined as offenders under the county's supervision at the end of the specified number of months following release from incarceration, plus offenders who committed new felonies within that period.

Probation: Recidivism is defined as the total percentage of an admission cohort that was convicted of any felony at any time within the specified number of months after beginning probation. New convictions within 60 days of the original sentence are not counted, as they are assumed to be due to later court hearings for crimes committed prior or current to the subject probation.

> An admission cohort is defined as comprising all individuals who were sentenced for the first time to felony probation during the same six month period. Some offenders have been sentenced to probation more than once. Each new probation admission is considered a separate case.

A county's admission cohorts are defined as offenders under the county's supervision at the end of the specified number of months following admission to probation, plus offenders who committed new felonies within that period.

Coos

PAROLE/PPS

Cumulative Percent Convicted of Any Felony After First Release to Parole/PPS

	Percent convicted in months		
Cohort	12	24	36
2nd/94	11.4	14.3	34.3
1st/95	17.8	22.7	25.6
2nd/95	6.1	18.2	37.5
1st/96	17.6	35.3	41.2
2nd/96	19.5	27.9	32.6
1st/97	7.3	17.5	31.6
2nd/97	7.1	9.3	14.6
1st/98	9.8	16.7	21.4
2nd/98	9.4	27.5	31.4
1st/99	6.5	16.7	23.3
2nd/99	4.8	12.2	22.0
1st/00	11.4	26.7	<u>.</u>
2nd/00	4.3	10.6	
1st/01	9.3		
2nd/01	10		

PROBATION

Cumulative Percent Convicted of Any Felony After First Sentence to Felony Probation

Percent convicted in months			
12	24	36	
10.0	18.1	20.8	
12.6	20.5	25.2	
11.2	16.7	22.9	
8.1	16.0	18.6	
11.9	18.1	28.0	
14.1	20.5	23.2	
8.8	15.3	22.9	
13.2	22.3	25.6	
8.8	12.1	18.1	
8.3	13.7	19.1	
9.7	12.8	16.1	
7.9	12.0		
11.4	19.8		
9.5			
14.3			

Note: Slight changes from previous reports may occur due to data updating/editing.

Parole:

Recidivism is defined as the total percentage of a release cohort that was convicted of any felony at any time within the specified number of months following release from prison.

A release cohort is defined as comprising all individuals who were released to parole or PPS during a six month period. It excludes those released from prison following a revocation from parole/PPS. Inmates initially released on temporary or transitional leave are also included as of their parole or PPS date.

A county's release cohorts are defined as offenders under the county's supervision at the end of the specified number of months following release from incarceration, plus offenders who committed new felonies within that period.

Probation: Recidivism is defined as the total percentage of an admission cohort that was convicted of any felony at any time within the specified number of months after beginning probation. New convictions within 60 days of the original sentence are not counted, as they are assumed to be due to later court hearings for crimes committed prior or current to the subject probation.

> An admission cohort is defined as comprising all individuals who were sentenced for the first time to felony probation during the same six month period. Some offenders have been sentenced to probation more than once. Each new probation admission is considered a separate case.

A county's admission cohorts are defined as offenders under the county's supervision at the end of the specified number of months following admission to probation, plus offenders who committed new felonies within that period.

Crook

PAROLE/PPS

Cumulative Percent Convicted of Any Felony After First Release to Parole/PPS

	Percent convicted in months		
Cohort	12	24	36
2nd/94	100.0	50.0	50.0
1st/95	0.0	0.0	14.3
2nd/95	8.3	36.4	60.0
1st/96	11.1	12.5	25.0
2nd/96	21.4	35.7	53.3
1st/97	20.0	33.3	33.3
2nd/97	18.2	27.3	45.5
1st/98	16.7	40.0	45.5
2nd/98	14.3	14.3	14.3
1st/99	0.0	0.0	0.0
2nd/99	0.0	36.4	40.0
1st/00	12.5	37.5	
2nd/00	0.0	16.7	
1st/01	6.3		
2nd/01	0.0		

PROBATION

Cumulative Percent Convicted of Any Felony After First Sentence to Felony Probation

Percent conv	icted in r	nonths
12	24	36
19.4	32.3	33.3
22.2	36.0	34.6
20.0	28.6	33.3
16.1	25.0	30.0
5.0	19.0	33.3
18.8	23.1	28.6
20.0	27.8	26.3
7.7	16.0	15.4
37.0	38.7	46.9
0.0	8.8	16.7
14.7	24.2	29.4
10.0	13.0	
6.3	6.7	
10.8		
13.0		

Note: Slight changes from previous reports may occur due to data updating/editing.

Parole:

Recidivism is defined as the total percentage of a release cohort that was convicted of any felony at any time within the specified number of months following release from prison.

A release cohort is defined as comprising all individuals who were released to parole or PPS during a six month period. It excludes those released from prison following a revocation from parole/PPS. Inmates initially released on temporary or transitional leave are also included as of their parole or PPS date.

A county's release cohorts are defined as offenders under the county's supervision at the end of the specified number of months following release from incarceration, plus offenders who committed new felonies within that period.

Probation: Recidivism is defined as the total percentage of an admission cohort that was convicted of any felony at any time within the specified number of months after beginning probation. New convictions within 60 days of the original sentence are not counted, as they are assumed to be due to later court hearings for crimes committed prior or current to the subject probation.

> An admission cohort is defined as comprising all individuals who were sentenced for the first time to felony probation during the same six month period. Some offenders have been sentenced to probation more than once. Each new probation admission is considered a separate case.

A county's admission cohorts are defined as offenders under the county's supervision at the end of the specified number of months following admission to probation, plus offenders who committed new felonies within that period.

Curry

PAROLE/PPS

Cumulative Percent Convicted of Any Felony After First Release to Parole/PPS

	Percent convicted in months		
Cohort	12	24	36
_			
2nd/94	0.0	0.0	40.0
1st/95	14.3	42.9	42.9
2nd/95	0.0	33.3	25.0
1st/96	0.0	16.7	16.7
2nd/96	0.0	0.0	0.0
1st/97	0.0	28.6	28.6
2nd/97	12.5	25.0	25.0
1st/98	0.0	0.0	0.0
2nd/98	0.0	0.0	16.7
1st/99	10.0	20.0	22.2
2nd/99	7.1	14.3	14.3
1st/00	0.0	6.7	
2nd/00	0.0	0.0	
1st/01	26.7		<u>. </u>
2nd/01	6.7		

PROBATION

Cumulative Percent Convicted of Any Felony After First Sentence to Felony Probation

Percent conv	ricted in r	nonths
12	24	36
13.3	16.7	24.1
12.5	16.7	22.9
11.1	15.2	17.6
11.9	21.4	25.0
18.8	27.3	30.3
10.2	16.7	18.8
11.1	17.2	20.7
10.9	16.4	19.4
13.0	17.8	22.2
6.9	20.7	24.1
11.1	16.0	18.5
11.9	12.2	
7.4	14.3	
15.0		
4.8		

Note: Slight changes from previous reports may occur due to data updating/editing.

Parole:

Recidivism is defined as the total percentage of a release cohort that was convicted of any felony at any time within the specified number of months following release from prison.

A release cohort is defined as comprising all individuals who were released to parole or PPS during a six month period. It excludes those released from prison following a revocation from parole/PPS. Inmates initially released on temporary or transitional leave are also included as of their parole or PPS date.

A county's release cohorts are defined as offenders under the county's supervision at the end of the specified number of months following release from incarceration, plus offenders who committed new felonies within that period.

Probation: Recidivism is defined as the total percentage of an admission cohort that was convicted of any felony at any time within the specified number of months after beginning probation. New convictions within 60 days of the original sentence are not counted, as they are assumed to be due to later court hearings for crimes committed prior or current to the subject probation.

> An admission cohort is defined as comprising all individuals who were sentenced for the first time to felony probation during the same six month period. Some offenders have been sentenced to probation more than once. Each new probation admission is considered a separate case.

A county's admission cohorts are defined as offenders under the county's supervision at the end of the specified number of months following admission to probation, plus offenders who committed new felonies within that period.

Deschutes

PAROLE/PPS

Cumulative Percent Convicted of Any Felony After First Release to Parole/PPS

	Percent convicted in months		
Cohort	12	24	36
2nd/94	8.8	20.0	25.0
1st/95	6.5	19.6	25.0
2nd/95	23.1	28.9	31.6
1st/96	8.0	21.2	25.9
2nd/96	12.2	34.1	35.7
1st/97	11.9	30.4	36.6
2nd/97	16.3	29.5	37.8
1st/98	23.2	34.2	43.8
2nd/98	23.0	26.7	38.3
1st/99	12.0	24.7	31.6
2nd/99	15.6	25.6	32.2
1st/00	7.7	20.5	
2nd/00	18.1	27.2	
1st/01	15.7		
2nd/01	10		

PROBATION

Cumulative Percent Convicted of Any Felony After First Sentence to Felony Probation

Percent conv	icted in n	nonths
12	24	36
11.2	23.6	28.2
19.5	24.3	28.4
14.8	22.0	30.6
8.2	14.9	24.8
14.5	22.7	27.7
10.1	14.8	22.9
15.4	24.2	25.3
9.3	18.4	24.1
14.8	23.8	27.0
11.9	18.2	22.7
11.7	22.1	28.4
8.5	19.9	
12.8	19.0	
14.1		
15.3		

Note: Slight changes from previous reports may occur due to data updating/editing.

Parole:

Recidivism is defined as the total percentage of a release cohort that was convicted of any felony at any time within the specified number of months following release from prison.

A release cohort is defined as comprising all individuals who were released to parole or PPS during a six month period. It excludes those released from prison following a revocation from parole/PPS. Inmates initially released on temporary or transitional leave are also included as of their parole or PPS date.

A county's release cohorts are defined as offenders under the county's supervision at the end of the specified number of months following release from incarceration, plus offenders who committed new felonies within that period.

Probation: Recidivism is defined as the total percentage of an admission cohort that was convicted of any felony at any time within the specified number of months after beginning probation. New convictions within 60 days of the original sentence are not counted, as they are assumed to be due to later court hearings for crimes committed prior or current to the subject probation.

> An admission cohort is defined as comprising all individuals who were sentenced for the first time to felony probation during the same six month period. Some offenders have been sentenced to probation more than once. Each new probation admission is considered a separate case.

A county's admission cohorts are defined as offenders under the county's supervision at the end of the specified number of months following admission to probation, plus offenders who committed new felonies within that period.

Douglas

PAROLE/PPS

Cumulative Percent Convicted of Any Felony After First Release to Parole/PPS

	Percent convicted in months		
Cohort	12	24	36
2nd/94	11.8	21.2	26.5
1st/95	12.8	31.4	38.9
2nd/95	19.4	31.3	34.4
1st/96	11.1	25.0	28.9
2nd/96	20.5	27.5	35.9
1st/97	11.1	23.0	31.7
2nd/97	5.0	10.2	20.3
1st/98	12.5	23.6	28.1
2nd/98	7.2	18.4	26.5
1st/99	9.2	18.7	25.3
2nd/99	4.4	14.7	23.5
1st/00	9.1	23.9	
2nd/00	13.3	24.4	
1st/01	12.5		
2nd/01	6.2		

PROBATION

Cumulative Percent Convicted of Any Felony After First Sentence to Felony Probation

Percent conv	icted in r	nonths
12	24	36
10.3	16.7	22.4
13.6	21.1	25.2
11.7	20.0	26.9
12.1	19.9	25.0
10.8	14.4	18.6
8.5	16.7	23.1
12.1	21.1	28.1
12.6	18.7	22.1
13.1	16.0	22.5
8.2	12.2	17.6
8.3	13.7	16.8
6.6	14.4	
9.5	12.5	
12.6	•	<u>. </u>
8.4		

Note: Slight changes from previous reports may occur due to data updating/editing.

Parole:

Recidivism is defined as the total percentage of a release cohort that was convicted of any felony at any time within the specified number of months following release from prison.

A release cohort is defined as comprising all individuals who were released to parole or PPS during a six month period. It excludes those released from prison following a revocation from parole/PPS. Inmates initially released on temporary or transitional leave are also included as of their parole or PPS date.

A county's release cohorts are defined as offenders under the county's supervision at the end of the specified number of months following release from incarceration, plus offenders who committed new felonies within that period.

Probation: Recidivism is defined as the total percentage of an admission cohort that was convicted of any felony at any time within the specified number of months after beginning probation. New convictions within 60 days of the original sentence are not counted, as they are assumed to be due to later court hearings for crimes committed prior or current to the subject probation.

> An admission cohort is defined as comprising all individuals who were sentenced for the first time to felony probation during the same six month period. Some offenders have been sentenced to probation more than once. Each new probation admission is considered a separate case.

A county's admission cohorts are defined as offenders under the county's supervision at the end of the specified number of months following admission to probation, plus offenders who committed new felonies within that period.

Grant

PAROLE/PPS

Cumulative Percent Convicted of Any Felony After First Release to Parole/PPS

	Percent convicted in months		
Cohort	12	24	36
2nd/94	0.0	0.0	0.0
1st/95	0.0	0.0	0.0
2nd/95	0.0	0.0	0.0
1st/96	0.0	50.0	50.0
2nd/96	0.0	0.0	0.0
1st/97	0.0	0.0	0.0
2nd/97	0.0	0.0	0.0
1st/98	0.0	0.0	100.0
2nd/98	0.0	33.3	33.3
1st/99	50.0	50.0	50.0
2nd/99	0.0	0.0	0.0
1st/00	0.0	0.0	
2nd/00	0.0	0.0	
1st/01	0.0		
2nd/01	0.0		

PROBATION

Cumulative Percent Convicted of Any Felony After First Sentence to Felony Probation

Percent convicted in months			
12	24	36	
0.0	0.0	0.0	
0.0	0.0	0.0	
0.0	0.0	25.0	
0.0	0.0	0.0	
0.0	0.0	0.0	
16.7	20.0	20.0	
0.0	0.0	0.0	
0.0	0.0	0.0	
0.0	0.0	0.0	
0.0	0.0	0.0	
16.7	33.3	33.3	
0.0	0.0		
20.0	20.0		
0.0			
14.3			

Note: Slight changes from previous reports may occur due to data updating/editing.

Parole:

Recidivism is defined as the total percentage of a release cohort that was convicted of any felony at any time within the specified number of months following release from prison.

A release cohort is defined as comprising all individuals who were released to parole or PPS during a six month period. It excludes those released from prison following a revocation from parole/PPS. Inmates initially released on temporary or transitional leave are also included as of their parole or PPS date.

A county's release cohorts are defined as offenders under the county's supervision at the end of the specified number of months following release from incarceration, plus offenders who committed new felonies within that period.

Probation: Recidivism is defined as the total percentage of an admission cohort that was convicted of any felony at any time within the specified number of months after beginning probation. New convictions within 60 days of the original sentence are not counted, as they are assumed to be due to later court hearings for crimes committed prior or current to the subject probation.

> An admission cohort is defined as comprising all individuals who were sentenced for the first time to felony probation during the same six month period. Some offenders have been sentenced to probation more than once. Each new probation admission is considered a separate case.

A county's admission cohorts are defined as offenders under the county's supervision at the end of the specified number of months following admission to probation, plus offenders who committed new felonies within that period.

Harney

PAROLE/PPS

Cumulative Percent Convicted of Any Felony After First Release to Parole/PPS

	Percent convicted in months		
Cohort	12	24	36
2nd/94	0.0	33.3	33.3
1st/95	0.0	25.0	25.0
2nd/95	20.0	12.5	12.5
1st/96	0.0	0.0	0.0
2nd/96	0.0	50.0	50.0
1st/97	0.0	33.3	33.3
2nd/97	0.0	0.0	0.0
1st/98	0.0	0.0	16.7
2nd/98	0.0	0.0	0.0
1st/99	0.0	0.0	0.0
2nd/99	33.3	33.3	33.3
1st/00	42.9	50.0	
2nd/00	0.0	0.0	
1st/01	28.6		
2nd/01	0.0		

PROBATION

Cumulative Percent Convicted of Any Felony After First Sentence to Felony Probation

Percent conv	icted in r	nonths
12	24	36
7.1	6.7	7.7
8.3	8.3	30.8
5.6	11.8	20.0
7.1	10.0	30.0
0.0	25.0	25.0
0.0	0.0	0.0
33.3	33.3	33.3
0.0	0.0	16.7
0.0	11.1	25.0
10.0	27.3	27.3
10.0	18.2	18.2
20.0	16.7	
22.2	27.3	
12.5		
5.6		

Note: Slight changes from previous reports may occur due to data updating/editing.

Parole:

Recidivism is defined as the total percentage of a release cohort that was convicted of any felony at any time within the specified number of months following release from prison.

A release cohort is defined as comprising all individuals who were released to parole or PPS during a six month period. It excludes those released from prison following a revocation from parole/PPS. Inmates initially released on temporary or transitional leave are also included as of their parole or PPS date.

A county's release cohorts are defined as offenders under the county's supervision at the end of the specified number of months following release from incarceration, plus offenders who committed new felonies within that period.

Probation: Recidivism is defined as the total percentage of an admission cohort that was convicted of any felony at any time within the specified number of months after beginning probation. New convictions within 60 days of the original sentence are not counted, as they are assumed to be due to later court hearings for crimes committed prior or current to the subject probation.

> An admission cohort is defined as comprising all individuals who were sentenced for the first time to felony probation during the same six month period. Some offenders have been sentenced to probation more than once. Each new probation admission is considered a separate case.

A county's admission cohorts are defined as offenders under the county's supervision at the end of the specified number of months following admission to probation, plus offenders who committed new felonies within that period.

Hood River

PAROLE/PPS

Cumulative Percent Convicted of Any Felony After First Release to Parole/PPS

	Percent convicted in months		
Cohort	12	24	36
2nd/94	0.0	33.3	33.3
1st/95	20.0	25.0	25.0
2nd/95	14.3	14.3	28.6
1st/96	0.0	14.3	16.7
2nd/96	0.0	0.0	0.0
1st/97	12.5	11.1	12.5
2nd/97	0.0	0.0	0.0
1st/98	16.7	16.7	18.2
2nd/98	0.0	0.0	0.0
1st/99	7.7	7.7	7.7
2nd/99	12.5	12.5	14.3
1st/00	12.5	22.2	
2nd/00	0.0	33.3	
1st/01	12.5		
2nd/01	12.5		

PROBATION

Cumulative Percent Convicted of Any Felony After First Sentence to Felony Probation

Percent convicted in months			
12	24	36	
5.9	17.6	25.0	
10.0	25.0	28.6	
5.0	5.3	10.0	
8.8	11.1	13.5	
7.1	17.2	25.0	
16.7	25.9	25.9	
13.0	13.6	25.0	
17.2	23.3	26.7	
20.8	21.7	31.8	
0.0	7.7	8.3	
7.9	10.5	10.5	
6.3	13.3		
13.8	16.7		
0.0			
0.0			

Note: Slight changes from previous reports may occur due to data updating/editing.

Parole:

Recidivism is defined as the total percentage of a release cohort that was convicted of any felony at any time within the specified number of months following release from prison.

A release cohort is defined as comprising all individuals who were released to parole or PPS during a six month period. It excludes those released from prison following a revocation from parole/PPS. Inmates initially released on temporary or transitional leave are also included as of their parole or PPS date.

A county's release cohorts are defined as offenders under the county's supervision at the end of the specified number of months following release from incarceration, plus offenders who committed new felonies within that period.

Probation: Recidivism is defined as the total percentage of an admission cohort that was convicted of any felony at any time within the specified number of months after beginning probation. New convictions within 60 days of the original sentence are not counted, as they are assumed to be due to later court hearings for crimes committed prior or current to the subject probation.

> An admission cohort is defined as comprising all individuals who were sentenced for the first time to felony probation during the same six month period. Some offenders have been sentenced to probation more than once. Each new probation admission is considered a separate case.

A county's admission cohorts are defined as offenders under the county's supervision at the end of the specified number of months following admission to probation, plus offenders who committed new felonies within that period.

Jackson

PAROLE/PPS

Cumulative Percent Convicted of Any Felony After First Release to Parole/PPS

	Percent convicted in months		
Cohort	12	24	36
2nd/94	10.9	11.1	21.5
1st/95	20.6	27.4	43.8
2nd/95	12.6	21.6	29.8
1st/96	9.6	25.0	30.9
2nd/96	10.7	23.3	27.5
1st/97	18.4	28.6	30.0
2nd/97	15.6	23.3	33.0
1st/98	7.5	19.8	26.3
2nd/98	11.5	25.0	35.0
1st/99	13.3	22.6	29.2
2nd/99	15.6	26.9	36.4
1st/00	16.3	26.9	
2nd/00	14.9	23.5	
1st/01	18.9		
2nd/01	12.2		

PROBATION

Cumulative Percent Convicted of Any Felony After First Sentence to Felony Probation

Percent conv	icted in r	nonths
12	24	36
20.0	25.6	30.9
14.2	20.7	25.2
14.1	20.1	25.6
12.4	18.5	22.5
13.8	20.0	23.8
15.1	21.9	28.3
13.8	20.2	25.2
15.6	20.1	25.8
12.3	18.2	23.7
10.4	17.9	23.6
16.3	22.4	24.7
17.7	26.5	
13.5	22.1	
10.3		
11.8		

Note: Slight changes from previous reports may occur due to data updating/editing.

Parole:

Recidivism is defined as the total percentage of a release cohort that was convicted of any felony at any time within the specified number of months following release from prison.

A release cohort is defined as comprising all individuals who were released to parole or PPS during a six month period. It excludes those released from prison following a revocation from parole/PPS. Inmates initially released on temporary or transitional leave are also included as of their parole or PPS date.

A county's release cohorts are defined as offenders under the county's supervision at the end of the specified number of months following release from incarceration, plus offenders who committed new felonies within that period.

Probation: Recidivism is defined as the total percentage of an admission cohort that was convicted of any felony at any time within the specified number of months after beginning probation. New convictions within 60 days of the original sentence are not counted, as they are assumed to be due to later court hearings for crimes committed prior or current to the subject probation.

> An admission cohort is defined as comprising all individuals who were sentenced for the first time to felony probation during the same six month period. Some offenders have been sentenced to probation more than once. Each new probation admission is considered a separate case.

A county's admission cohorts are defined as offenders under the county's supervision at the end of the specified number of months following admission to probation, plus offenders who committed new felonies within that period.

Jefferson

PAROLE/PPS

Cumulative Percent Convicted of Any Felony After First Release to Parole/PPS

	Percent convicted in months		
Cohort	12	24	36
2nd/94	0.0	22.2	22.2
1st/95	66.7	40.0	40.0
2nd/95	14.3	28.6	42.9
1st/96	7.7	30.8	30.8
2nd/96	50.0	60.0	60.0
1st/97	20.0	21.4	21.4
2nd/97	18.2	18.2	27.3
1st/98	19.0	20.0	21.1
2nd/98	14.3	15.4	21.4
1st/99	0.0	13.6	18.2
2nd/99	0.0	9.1	23.1
1st/00	0.0	4.5	
2nd/00	18.2	26.1	
1st/01	9.1		
2nd/01	15.8		

PROBATION

Cumulative Percent Convicted of Any Felony After First Sentence to Felony Probation

Percent conv	icted in r	nonths
12	24	36
9.7	14.3	21.2
8.1	16.2	21.6
5.6	16.2	20.5
9.5	31.7	36.6
16.2	26.3	26.3
3.4	6.5	10.0
2.5	7.5	10.5
14.3	17.9	20.7
12.9	16.1	22.6
9.1	13.3	20.0
8.8	13.9	13.5
8.8	16.2	
21.1	27.8	
10.8		
0.0		

Note: Slight changes from previous reports may occur due to data updating/editing.

Parole:

Recidivism is defined as the total percentage of a release cohort that was convicted of any felony at any time within the specified number of months following release from prison.

A release cohort is defined as comprising all individuals who were released to parole or PPS during a six month period. It excludes those released from prison following a revocation from parole/PPS. Inmates initially released on temporary or transitional leave are also included as of their parole or PPS date.

A county's release cohorts are defined as offenders under the county's supervision at the end of the specified number of months following release from incarceration, plus offenders who committed new felonies within that period.

Probation: Recidivism is defined as the total percentage of an admission cohort that was convicted of any felony at any time within the specified number of months after beginning probation. New convictions within 60 days of the original sentence are not counted, as they are assumed to be due to later court hearings for crimes committed prior or current to the subject probation.

> An admission cohort is defined as comprising all individuals who were sentenced for the first time to felony probation during the same six month period. Some offenders have been sentenced to probation more than once. Each new probation admission is considered a separate case.

A county's admission cohorts are defined as offenders under the county's supervision at the end of the specified number of months following admission to probation, plus offenders who committed new felonies within that period.

Josephine

PAROLE/PPS

Cumulative Percent Convicted of Any Felony After First Release to Parole/PPS

	Percent convicted in months		
Cohort	12	24	36
2nd/94	14.3	33.3	31.0
1st/95	24.1	22.6	26.7
2nd/95	30.2	32.6	39.5
1st/96	17.1	25.0	24.3
2nd/96	12.2	22.9	24.5
1st/97	11.9	22.0	31.6
2nd/97	13.0	17.8	24.4
1st/98	17.0	21.7	21.7
2nd/98	7.1	25.6	29.3
1st/99	13.0	20.4	29.1
2nd/99	7.7	13.8	21.2
1st/00	17.6	24.0	
2nd/00	8.1	19.0	
1st/01	16.1		
2nd/01	20.8		

PROBATION

Cumulative Percent Convicted of Any Felony After First Sentence to Felony Probation

Percent conv	icted in r	nonths
12	24	36
20.5	28.2	34.9
15.6	22.3	27.4
15.7	24.3	28.3
11.4	23.5	27.3
12.2	19.8	26.1
10.9	25.8	29.3
14.8	27.3	34.1
9.8	15.8	19.6
11.5	18.8	24.6
12.6	19.7	20.3
18.9	23.9	33.3
7.9	19.0	
12.8	23.7	
20.2	·	
13.0		

Note: Slight changes from previous reports may occur due to data updating/editing.

Parole:

Recidivism is defined as the total percentage of a release cohort that was convicted of any felony at any time within the specified number of months following release from prison.

A release cohort is defined as comprising all individuals who were released to parole or PPS during a six month period. It excludes those released from prison following a revocation from parole/PPS. Inmates initially released on temporary or transitional leave are also included as of their parole or PPS date.

A county's release cohorts are defined as offenders under the county's supervision at the end of the specified number of months following release from incarceration, plus offenders who committed new felonies within that period.

Probation: Recidivism is defined as the total percentage of an admission cohort that was convicted of any felony at any time within the specified number of months after beginning probation. New convictions within 60 days of the original sentence are not counted, as they are assumed to be due to later court hearings for crimes committed prior or current to the subject probation.

> An admission cohort is defined as comprising all individuals who were sentenced for the first time to felony probation during the same six month period. Some offenders have been sentenced to probation more than once. Each new probation admission is considered a separate case.

A county's admission cohorts are defined as offenders under the county's supervision at the end of the specified number of months following admission to probation, plus offenders who committed new felonies within that period.

Klamath

PAROLE/PPS

Cumulative Percent Convicted of Any Felony After First Release to Parole/PPS

	Percent convicted in months		
Cohort	12	24	36
2nd/94	13.3	35.7	42.9
1st/95	0.0	0.0	0.0
2nd/95	14.7	26.5	51.4
1st/96	17.4	30.4	34.8
2nd/96	23.5	29.4	37.1
1st/97	0.0	22.2	22.2
2nd/97	11.1	22.2	27.8
1st/98	14.3	27.6	42.9
2nd/98	13.3	15.6	20.0
1st/99	18.2	20.0	27.8
2nd/99	27.5	35.0	48.7
1st/00	7.3	27.5	
2nd/00	14.0	25.6	
1st/01	14.7		
2nd/01	22.5		

PROBATION

Cumulative Percent Convicted of Any Felony After First Sentence to Felony Probation

Percent conv	icted in r	nonths
12	24	36
15.4	24.7	27.5
10.1	24.1	31.8
16.8	27.5	34.1
10.1	19.7	27.9
12.2	19.2	25.0
11.0	19.3	21.3
14.6	22.5	26.1
12.2	20.7	25.9
7.6	13.2	16.9
13.5	17.1	20.2
8.3	17.4	24.4
10.4	18.1	
11.1	22.7	
10.0		
9.1		

Note: Slight changes from previous reports may occur due to data updating/editing.

Parole:

Recidivism is defined as the total percentage of a release cohort that was convicted of any felony at any time within the specified number of months following release from prison.

A release cohort is defined as comprising all individuals who were released to parole or PPS during a six month period. It excludes those released from prison following a revocation from parole/PPS. Inmates initially released on temporary or transitional leave are also included as of their parole or PPS date.

A county's release cohorts are defined as offenders under the county's supervision at the end of the specified number of months following release from incarceration, plus offenders who committed new felonies within that period.

Probation: Recidivism is defined as the total percentage of an admission cohort that was convicted of any felony at any time within the specified number of months after beginning probation. New convictions within 60 days of the original sentence are not counted, as they are assumed to be due to later court hearings for crimes committed prior or current to the subject probation.

> An admission cohort is defined as comprising all individuals who were sentenced for the first time to felony probation during the same six month period. Some offenders have been sentenced to probation more than once. Each new probation admission is considered a separate case.

A county's admission cohorts are defined as offenders under the county's supervision at the end of the specified number of months following admission to probation, plus offenders who committed new felonies within that period.

Lake

PAROLE/PPS

Cumulative Percent Convicted of Any Felony After First Release to Parole/PPS

	Percent convicted in months		
Cohort	12	24	36
2nd/94	50.0	50.0	100.0
1st/95	100.0	100.0	100.0
2nd/95	50.0	50.0	50.0
1st/96	50.0	60.0	60.0
2nd/96	0.0	33.3	33.3
1st/97	0.0	0.0	0.0
2nd/97	0.0	0.0	0.0
1st/98	0.0	0.0	20.0
2nd/98	0.0	20.0	20.0
1st/99	0.0	0.0	0.0
2nd/99	0.0	33.3	33.3
1st/00	0.0	25.0	_
2nd/00	0.0	0.0	
1st/01	0.0		
2nd/01	0.0		

PROBATION

Cumulative Percent Convicted of Any Felony After First Sentence to Felony Probation

Percent convicted in months			
12	24	36	
22.2	31.3	35.3	
16.7	16.7	27.3	
23.1	21.4	23.1	
20.0	20.0	22.2	
0.0	11.1	20.0	
25.0	37.5	50.0	
20.0	20.0	40.0	
9.1	22.2	33.3	
25.0	25.0	25.0	
6.3	26.7	33.3	
16.7	16.7	20.0	
20.0	12.5		
0.0	0.0		
12.5			
16.7			

Note: Slight changes from previous reports may occur due to data updating/editing.

Parole:

Recidivism is defined as the total percentage of a release cohort that was convicted of any felony at any time within the specified number of months following release from prison.

A release cohort is defined as comprising all individuals who were released to parole or PPS during a six month period. It excludes those released from prison following a revocation from parole/PPS. Inmates initially released on temporary or transitional leave are also included as of their parole or PPS date.

A county's release cohorts are defined as offenders under the county's supervision at the end of the specified number of months following release from incarceration, plus offenders who committed new felonies within that period.

Probation: Recidivism is defined as the total percentage of an admission cohort that was convicted of any felony at any time within the specified number of months after beginning probation. New convictions within 60 days of the original sentence are not counted, as they are assumed to be due to later court hearings for crimes committed prior or current to the subject probation.

> An admission cohort is defined as comprising all individuals who were sentenced for the first time to felony probation during the same six month period. Some offenders have been sentenced to probation more than once. Each new probation admission is considered a separate case.

A county's admission cohorts are defined as offenders under the county's supervision at the end of the specified number of months following admission to probation, plus offenders who committed new felonies within that period.

Lane

PAROLE/PPS

Cumulative Percent Convicted of Any Felony After First Release to Parole/PPS

	Percent convicted in months		
Cohort	12	24	36
_			
2nd/94	12.0	23.4	28.2
1st/95	17.9	29.6	34.5
2nd/95	14.0	24.1	29.8
1st/96	8.8	25.5	30.7
2nd/96	12.5	22.6	35.4
1st/97	9.3	20.3	29.4
2nd/97	8.0	18.8	29.0
1st/98	9.9	22.1	28.2
2nd/98	9.5	22.8	34.3
1st/99	15.6	26.8	37.0
2nd/99	13.0	25.6	36.2
1st/00	14.2	24.3	
2nd/00	14.5	31.1	
1st/01	15.5		
2nd/01	16.1		

PROBATION

Cumulative Percent Convicted of Any Felony After First Sentence to Felony Probation

Percent convicted in months			
12	24	36	
10.7	19.9	24.5	
13.7	21.9	25.9	
14.7	20.9	25.9	
10.4	17.9	23.2	
10.6	19.0	23.8	
6.8	15.9	23.5	
7.7	14.6	22.1	
9.7	19.4	25.8	
10.3	18.6	24.9	
13.0	22.8	27.8	
15.3	25.4	30.6	
12.2	21.8		
14.5	22.8		
13.0	_		
12.8			

Note: Slight changes from previous reports may occur due to data updating/editing.

Parole:

Recidivism is defined as the total percentage of a release cohort that was convicted of any felony at any time within the specified number of months following release from prison.

A release cohort is defined as comprising all individuals who were released to parole or PPS during a six month period. It excludes those released from prison following a revocation from parole/PPS. Inmates initially released on temporary or transitional leave are also included as of their parole or PPS date.

A county's release cohorts are defined as offenders under the county's supervision at the end of the specified number of months following release from incarceration, plus offenders who committed new felonies within that period.

Probation: Recidivism is defined as the total percentage of an admission cohort that was convicted of any felony at any time within the specified number of months after beginning probation. New convictions within 60 days of the original sentence are not counted, as they are assumed to be due to later court hearings for crimes committed prior or current to the subject probation.

> An admission cohort is defined as comprising all individuals who were sentenced for the first time to felony probation during the same six month period. Some offenders have been sentenced to probation more than once. Each new probation admission is considered a separate case.

A county's admission cohorts are defined as offenders under the county's supervision at the end of the specified number of months following admission to probation, plus offenders who committed new felonies within that period.

Lincoln

PAROLE/PPS

Cumulative Percent Convicted of Any Felony After First Release to Parole/PPS

	Percent convicted in months		
Cohort	12	24	36
_			
2nd/94	13.3	16.1	35.7
1st/95	5.7	8.1	8.1
2nd/95	7.7	20.8	28.0
1st/96	9.5	20.8	32.0
2nd/96	13.3	18.8	21.4
1st/97	11.5	20.8	22.7
2nd/97	18.2	25.0	33.3
1st/98	13.8	16.1	22.2
2nd/98	5.3	5.9	29.4
1st/99	13.3	16.1	20.6
2nd/99	5.3	10.0	20.0
1st/00	5.9	20.0	
2nd/00	4.2	13.6	
1st/01	6.5		
2nd/01	9.1		

PROBATION

Cumulative Percent Convicted of Any Felony After First Sentence to Felony Probation

Percent conv	icted in r	nonths
12	24	36
14.8	25.0	29.5
13.6	18.2	25.8
11.3	13.7	22.9
12.7	15.3	20.0
16.4	26.6	31.1
11.0	19.2	22.5
14.8	31.9	30.6
9.5	16.9	23.0
11.5	13.8	20.7
9.0	12.3	17.2
7.1	16.4	20.8
10.6	15.4	
5.3	12.5	
9.3		
14.3		

Note: Slight changes from previous reports may occur due to data updating/editing.

Parole:

Recidivism is defined as the total percentage of a release cohort that was convicted of any felony at any time within the specified number of months following release from prison.

A release cohort is defined as comprising all individuals who were released to parole or PPS during a six month period. It excludes those released from prison following a revocation from parole/PPS. Inmates initially released on temporary or transitional leave are also included as of their parole or PPS date.

A county's release cohorts are defined as offenders under the county's supervision at the end of the specified number of months following release from incarceration, plus offenders who committed new felonies within that period.

Probation: Recidivism is defined as the total percentage of an admission cohort that was convicted of any felony at any time within the specified number of months after beginning probation. New convictions within 60 days of the original sentence are not counted, as they are assumed to be due to later court hearings for crimes committed prior or current to the subject probation.

> An admission cohort is defined as comprising all individuals who were sentenced for the first time to felony probation during the same six month period. Some offenders have been sentenced to probation more than once. Each new probation admission is considered a separate case.

A county's admission cohorts are defined as offenders under the county's supervision at the end of the specified number of months following admission to probation, plus offenders who committed new felonies within that period.

Linn

PAROLE/PPS

Cumulative Percent Convicted of Any Felony After First Release to Parole/PPS

	Percent convicted in months		
Cohort	12	24	36
2nd/94	23.4	28.6	34.7
1st/95	24.3	33.3	37.5
2nd/95	23.5	32.4	39.7
1st/96	12.7	27.2	31.6
2nd/96	12.3	24.6	30.9
1st/97	13.7	30.1	35.5
2nd/97	18.4	28.7	32.9
1st/98	12.3	25.4	30.6
2nd/98	14.3	25.6	33.7
1st/99	18.7	29.7	39.2
2nd/99	13.4	23.5	28.0
1st/00	12.1	20.0	
2nd/00	12.9	20.5	
1st/01	14.8		
2nd/01	7.2		

PROBATION

Cumulative Percent Convicted of Any Felony After First Sentence to Felony Probation

Percent convicted in months			
12	24	36	
21.1	30.0	35.9	
16.0	28.3	34.1	
12.8	20.8	29.4	
10.8	19.3	23.0	
12.2	19.4	24.7	
9.1	22.6	32.1	
15.5	26.9	34.5	
18.0	26.7	31.1	
11.7	20.5	25.5	
12.5	21.8	28.1	
9.3	14.7	17.2	
15.6	27.0		
17.0	28.2		
15.1			
19.1			

Note: Slight changes from previous reports may occur due to data updating/editing.

Parole:

Recidivism is defined as the total percentage of a release cohort that was convicted of any felony at any time within the specified number of months following release from prison.

A release cohort is defined as comprising all individuals who were released to parole or PPS during a six month period. It excludes those released from prison following a revocation from parole/PPS. Inmates initially released on temporary or transitional leave are also included as of their parole or PPS date.

A county's release cohorts are defined as offenders under the county's supervision at the end of the specified number of months following release from incarceration, plus offenders who committed new felonies within that period.

Probation: Recidivism is defined as the total percentage of an admission cohort that was convicted of any felony at any time within the specified number of months after beginning probation. New convictions within 60 days of the original sentence are not counted, as they are assumed to be due to later court hearings for crimes committed prior or current to the subject probation.

> An admission cohort is defined as comprising all individuals who were sentenced for the first time to felony probation during the same six month period. Some offenders have been sentenced to probation more than once. Each new probation admission is considered a separate case.

A county's admission cohorts are defined as offenders under the county's supervision at the end of the specified number of months following admission to probation, plus offenders who committed new felonies within that period.

Malheur

PAROLE/PPS

Cumulative Percent Convicted of Any Felony After First Release to Parole/PPS

	Percent convicted in months		
Cohort	12	24	36
2nd/94	5.6	15.0	14.3
1st/95	8.3	7.7	26.9
2nd/95	16.7	26.1	34.8
1st/96	0.0	10.0	10.0
2nd/96	7.1	17.2	26.7
1st/97	12.5	21.9	25.8
2nd/97	4.2	13.0	21.7
1st/98	4.0	12.0	15.4
2nd/98	13.2	17.9	20.5
1st/99	13.8	21.4	26.9
2nd/99	0.0	16.2	21.6
1st/00	2.6	10.3	
2nd/00	8.1	12.8	
1st/01	8.9		
2nd/01	4.0		

PROBATION

Cumulative Percent Convicted of Any Felony After First Sentence to Felony Probation

Percent conv	icted in r	nonths
12	24	36
4.2	16.3	22.9
9.4	15.1	23.2
6.8	11.6	14.3
9.7	25.4	31.7
7.8	22.0	24.0
11.3	18.5	22.6
10.0	17.8	23.6
7.7	14.3	18.6
6.7	9.8	9.8
12.0	12.0	14.6
4.8	12.9	18.0
7.0	14.3	
5.3	12.3	
6.9	•	
9.3		

Note: Slight changes from previous reports may occur due to data updating/editing.

Parole:

Recidivism is defined as the total percentage of a release cohort that was convicted of any felony at any time within the specified number of months following release from prison.

A release cohort is defined as comprising all individuals who were released to parole or PPS during a six month period. It excludes those released from prison following a revocation from parole/PPS. Inmates initially released on temporary or transitional leave are also included as of their parole or PPS date.

A county's release cohorts are defined as offenders under the county's supervision at the end of the specified number of months following release from incarceration, plus offenders who committed new felonies within that period.

Probation: Recidivism is defined as the total percentage of an admission cohort that was convicted of any felony at any time within the specified number of months after beginning probation. New convictions within 60 days of the original sentence are not counted, as they are assumed to be due to later court hearings for crimes committed prior or current to the subject probation.

> An admission cohort is defined as comprising all individuals who were sentenced for the first time to felony probation during the same six month period. Some offenders have been sentenced to probation more than once. Each new probation admission is considered a separate case.

A county's admission cohorts are defined as offenders under the county's supervision at the end of the specified number of months following admission to probation, plus offenders who committed new felonies within that period.

Marion

PAROLE/PPS

Cumulative Percent Convicted of Any Felony After First Release to Parole/PPS

	Percent convicted in months		
Cohort	12	24	36
_			
2nd/94	12.5	16.8	21.5
1st/95	13.0	23.5	31.8
2nd/95	15.5	24.9	30.8
1st/96	14.1	22.2	29.6
2nd/96	7.6	20.2	25.9
1st/97	15.4	23.9	27.7
2nd/97	9.4	23.7	29.8
1st/98	10.2	22.7	29.3
2nd/98	11.7	21.1	28.6
1st/99	14.8	29.3	36.4
2nd/99	15.2	31.6	38.1
1st/00	14.1	26.6	
2nd/00	18.1	28.3	
1st/01	16.2		
2nd/01	13.0		

PROBATION

Cumulative Percent Convicted of Any Felony After First Sentence to Felony Probation

Percent conv	ricted in n	nonths
12	24	36
13.4	20.7	23.5
14.8	22.3	25.6
12.6	21.5	27.5
10.8	18.6	22.9
10.5	18.6	22.9
11.6	17.3	22.9
14.2	23.5	29.6
11.3	21.9	28.9
11.0	18.6	25.0
12.5	23.1	28.1
11.8	18.5	23.4
12.5	23.2	
11.4	20.2	
9.5		<u> </u>
11.1		

Note: Slight changes from previous reports may occur due to data updating/editing.

Parole:

Recidivism is defined as the total percentage of a release cohort that was convicted of any felony at any time within the specified number of months following release from prison.

A release cohort is defined as comprising all individuals who were released to parole or PPS during a six month period. It excludes those released from prison following a revocation from parole/PPS. Inmates initially released on temporary or transitional leave are also included as of their parole or PPS date.

A county's release cohorts are defined as offenders under the county's supervision at the end of the specified number of months following release from incarceration, plus offenders who committed new felonies within that period.

Probation: Recidivism is defined as the total percentage of an admission cohort that was convicted of any felony at any time within the specified number of months after beginning probation. New convictions within 60 days of the original sentence are not counted, as they are assumed to be due to later court hearings for crimes committed prior or current to the subject probation.

> An admission cohort is defined as comprising all individuals who were sentenced for the first time to felony probation during the same six month period. Some offenders have been sentenced to probation more than once. Each new probation admission is considered a separate case.

A county's admission cohorts are defined as offenders under the county's supervision at the end of the specified number of months following admission to probation, plus offenders who committed new felonies within that period.

Morrow

PAROLE/PPS

Cumulative Percent Convicted of Any Felony After First Release to Parole/PPS

	Percent convicted in months		
Cohort	12	24	36
2nd/94	0.0	0.0	0.0
1st/95	0.0	0.0	0.0
2nd/95	0.0	0.0	33.3
1st/96	0.0	0.0	0.0
2nd/96	0.0	66.7	50.0
1st/97	0.0	50.0	50.0
2nd/97	0.0	0.0	0.0
1st/98	0.0	25.0	25.0
2nd/98	0.0	33.3	33.3
1st/99	0.0	0.0	0.0
2nd/99	0.0	0.0	0.0
1st/00	0.0	33.3	
2nd/00	0.0	0.0	
1st/01	14.3		
2nd/01	12.5		

PROBATION

Cumulative Percent Convicted of Any Felony After First Sentence to Felony Probation

Percent convicted in months			
12	24	36	
0.0	0.0	0.0	
0.0	0.0	33.3	
0.0	0.0	0.0	
0.0	20.0	18.2	
20.0	28.6	28.6	
11.1	8.3	9.1	
18.8	30.8	33.3	
0.0	0.0	0.0	
25.0	42.9	50.0	
6.3	13.3	25.0	
12.5	12.5	12.5	
17.6	21.4		
6.7	12.5		
0.0			
7.7			

Note: Slight changes from previous reports may occur due to data updating/editing.

Parole:

Recidivism is defined as the total percentage of a release cohort that was convicted of any felony at any time within the specified number of months following release from prison.

A release cohort is defined as comprising all individuals who were released to parole or PPS during a six month period. It excludes those released from prison following a revocation from parole/PPS. Inmates initially released on temporary or transitional leave are also included as of their parole or PPS date.

A county's release cohorts are defined as offenders under the county's supervision at the end of the specified number of months following release from incarceration, plus offenders who committed new felonies within that period.

Probation: Recidivism is defined as the total percentage of an admission cohort that was convicted of any felony at any time within the specified number of months after beginning probation. New convictions within 60 days of the original sentence are not counted, as they are assumed to be due to later court hearings for crimes committed prior or current to the subject probation.

> An admission cohort is defined as comprising all individuals who were sentenced for the first time to felony probation during the same six month period. Some offenders have been sentenced to probation more than once. Each new probation admission is considered a separate case.

A county's admission cohorts are defined as offenders under the county's supervision at the end of the specified number of months following admission to probation, plus offenders who committed new felonies within that period.

MTCB

PAROLE/PPS

Cumulative Percent Convicted of Any Felony After First Release to Parole/PPS

Percent convicted in ... months Cohort 12 24 2nd/94 0.0 0.0 0.0 1st/95 0.0 0.0 5.6 2nd/95 0.0 0.0 0.0 1st/96 0.0 3.4 24.1 2nd/96 0.0 11.9 18.0 1st/97 4.3 17.9 27.9 2nd/97 6.3 21.2 25.0 1st/98 0.0 8.6 14.3 2nd/98 0.0 0.0 8.0 1st/99 3.7 2.6 12.8 2nd/99 0.0 11.5 13.7 1st/00 9.7 2.1 2nd/00 6.3 11.1 1st/01 0.0 2nd/01 0.0

PROBATION

Cumulative Percent Convicted of Any Felony After First Sentence to Felony Probation

Percent conv	icted in r	nonths
12	24	36
0.0	0.0	3.8
0.0	2.4	4.3
1.6	3.6	6.8
3.0	6.0	9.5
3.0	7.4	11.7
7.6	13.3	16.2
11.6	18.0	22.1
10.1	15.9	19.6
4.4	11.7	15.2
6.0	11.8	17.2
11.5	17.9	20.9
9.7	17.8	
10.9	14.5	
10.1		
6.5		

Note: Slight changes from previous reports may occur due to data updating/editing.

Parole:

Recidivism is defined as the total percentage of a release cohort that was convicted of any felony at any time within the specified number of months following release from prison.

A release cohort is defined as comprising all individuals who were released to parole or PPS during a six month period. It excludes those released from prison following a revocation from parole/PPS. Inmates initially released on temporary or transitional leave are also included as of their parole or PPS date.

A county's release cohorts are defined as offenders under the county's supervision at the end of the specified number of months following release from incarceration, plus offenders who committed new felonies within that period.

Probation: Recidivism is defined as the total percentage of an admission cohort that was convicted of any felony at any time within the specified number of months after beginning probation. New convictions within 60 days of the original sentence are not counted, as they are assumed to be due to later court hearings for crimes committed prior or current to the subject probation.

> An admission cohort is defined as comprising all individuals who were sentenced for the first time to felony probation during the same six month period. Some offenders have been sentenced to probation more than once. Each new probation admission is considered a separate case.

A county's admission cohorts are defined as offenders under the county's supervision at the end of the specified number of months following admission to probation, plus offenders who committed new felonies within that period.

MTCE

PAROLE/PPS

Cumulative Percent Convicted of Any Felony After First Release to Parole/PPS

	Percent convicted in months		
Cohort	12	24	36
_			
2nd/94	14.5	25.4	35.3
1st/95	15.8	29.5	33.8
2nd/95	9.6	15.9	32.1
1st/96	9.6	22.1	30.9
2nd/96	8.3	19.8	29.3
1st/97	15.6	24.4	35.4
2nd/97	15.6	24.4	26.7
1st/98	14.6	26.7	30.2
2nd/98	18.5	28.3	40.0
1st/99	9.1	18.8	25.2
2nd/99	19.1	26.4	36.1
1st/00	15.8	25.5	
2nd/00	15.7	27.0	
1st/01	14.3		
2nd/01	13.0		

PROBATION

Cumulative Percent Convicted of Any Felony After First Sentence to Felony Probation

Percent convicted in months			
12	24	36	
15.0	25.6	26.9	
12.8	19.3	25.2	
8.5	19.5	21.3	
11.3	25.0	28.9	
18.7	27.7	27.7	
14.1	26.8	34.0	
18.2	21.3	21.7	
9.2	19.2	29.4	
17.2	23.7	28.0	
25.8	36.4	41.0	
15.8	21.3	32.8	
14.5	23.3		
15.6	20.4		
16.4			
21.8			

Note: Slight changes from previous reports may occur due to data updating/editing.

Parole:

Recidivism is defined as the total percentage of a release cohort that was convicted of any felony at any time within the specified number of months following release from prison.

A release cohort is defined as comprising all individuals who were released to parole or PPS during a six month period. It excludes those released from prison following a revocation from parole/PPS. Inmates initially released on temporary or transitional leave are also included as of their parole or PPS date.

A county's release cohorts are defined as offenders under the county's supervision at the end of the specified number of months following release from incarceration, plus offenders who committed new felonies within that period.

Probation: Recidivism is defined as the total percentage of an admission cohort that was convicted of any felony at any time within the specified number of months after beginning probation. New convictions within 60 days of the original sentence are not counted, as they are assumed to be due to later court hearings for crimes committed prior or current to the subject probation.

> An admission cohort is defined as comprising all individuals who were sentenced for the first time to felony probation during the same six month period. Some offenders have been sentenced to probation more than once. Each new probation admission is considered a separate case.

A county's admission cohorts are defined as offenders under the county's supervision at the end of the specified number of months following admission to probation, plus offenders who committed new felonies within that period.

MTEA

PAROLE/PPS

Cumulative Percent Convicted of Any Felony After First Release to Parole/PPS

	Percent convicted in months		
Cohort	12	24	36
_			
2nd/94	8.0	21.2	25.9
1st/95	8.3	11.4	20.9
2nd/95	28.3	43.5	53.3
1st/96	12.7	27.7	35.4
2nd/96	11.1	23.2	30.8
1st/97	19.2	26.5	34.0
2nd/97	13.0	27.3	39.6
1st/98	13.5	22.0	31.3
2nd/98	14.1	18.8	23.0
1st/99	13.9	23.8	32.8
2nd/99	16.5	24.4	33.8
1st/00	16.2	31.6	
2nd/00	12.3	23.0	
1st/01	12.3		
2nd/01	9.3		

PROBATION

Cumulative Percent Convicted of Any Felony After First Sentence to Felony Probation

Percent convicted in months			
12	24	36	
10.0	15.1	25.8	
10.5	18.2	24.5	
10.3	26.1	28.3	
11.8	19.3	22.9	
14.3	15.9	18.4	
20.3	27.6	36.2	
5.9	10.0	21.4	
12.5	18.2	24.2	
13.3	20.6	26.0	
14.1	25.6	29.0	
13.1	23.1	25.0	
12.4	21.2		
10.3	23.0		
9.1	•		
15.5			

Note: Slight changes from previous reports may occur due to data updating/editing.

Parole:

Recidivism is defined as the total percentage of a release cohort that was convicted of any felony at any time within the specified number of months following release from prison.

A release cohort is defined as comprising all individuals who were released to parole or PPS during a six month period. It excludes those released from prison following a revocation from parole/PPS. Inmates initially released on temporary or transitional leave are also included as of their parole or PPS date.

A county's release cohorts are defined as offenders under the county's supervision at the end of the specified number of months following release from incarceration, plus offenders who committed new felonies within that period.

Probation: Recidivism is defined as the total percentage of an admission cohort that was convicted of any felony at any time within the specified number of months after beginning probation. New convictions within 60 days of the original sentence are not counted, as they are assumed to be due to later court hearings for crimes committed prior or current to the subject probation.

> An admission cohort is defined as comprising all individuals who were sentenced for the first time to felony probation during the same six month period. Some offenders have been sentenced to probation more than once. Each new probation admission is considered a separate case.

A county's admission cohorts are defined as offenders under the county's supervision at the end of the specified number of months following admission to probation, plus offenders who committed new felonies within that period.

MTGR

PAROLE/PPS

Cumulative Percent Convicted of Any Felony After First Release to Parole/PPS

	Percent convicted in months		
Cohort	12	24	36
_			
2nd/94	25.0	36.7	39.4
1st/95	10.7	21.4	21.9
2nd/95	11.1	10.5	14.4
1st/96	6.7	13.9	17.9
2nd/96	4.5	6.7	9.5
1st/97	4.3	10.0	12.5
2nd/97	8.1	16.1	20.8
1st/98	5.7	7.0	10.6
2nd/98	6.0	9.5	13.2
1st/99	7.4	12.4	16.3
2nd/99	8.8	12.6	20.9
1st/00	7.7	19.4	
2nd/00	8.8	14.9	
1st/01	8.5		
2nd/01	6.1		

PROBATION

Cumulative Percent Convicted of Any Felony After First Sentence to Felony Probation

Percent convicted in months			
12	24	36	
13.9	23.2	26.3	
15.5	31.3	34.4	
22.0	23.4	27.8	
13.4	13.8	20.3	
3.8	9.4	10.6	
4.0	9.6	10.4	
8.4	11.8	14.3	
5.5	8.0	9.8	
6.7	8.2	10.9	
8.3	15.2	16.1	
7.6	12.1	15.9	
1.9	8.7		
8.0	13.0		
7.7			
5.1			

Note: Slight changes from previous reports may occur due to data updating/editing.

Parole:

Recidivism is defined as the total percentage of a release cohort that was convicted of any felony at any time within the specified number of months following release from prison.

A release cohort is defined as comprising all individuals who were released to parole or PPS during a six month period. It excludes those released from prison following a revocation from parole/PPS. Inmates initially released on temporary or transitional leave are also included as of their parole or PPS date.

A county's release cohorts are defined as offenders under the county's supervision at the end of the specified number of months following release from incarceration, plus offenders who committed new felonies within that period.

Probation: Recidivism is defined as the total percentage of an admission cohort that was convicted of any felony at any time within the specified number of months after beginning probation. New convictions within 60 days of the original sentence are not counted, as they are assumed to be due to later court hearings for crimes committed prior or current to the subject probation.

> An admission cohort is defined as comprising all individuals who were sentenced for the first time to felony probation during the same six month period. Some offenders have been sentenced to probation more than once. Each new probation admission is considered a separate case.

A county's admission cohorts are defined as offenders under the county's supervision at the end of the specified number of months following admission to probation, plus offenders who committed new felonies within that period.

MTNO

PAROLE/PPS

Cumulative Percent Convicted of Any Felony After First Release to Parole/PPS

	Percent convicted in months		
Cohort	12	24	36
2nd/94	23.1	37.0	45.2
1st/95	17.6	31.5	39.4
2nd/95	18.9	31.4	42.5
1st/96	8.8	21.8	34.1
2nd/96	18.0	36.2	42.5
1st/97	15.0	27.8	37.2
2nd/97	17.5	28.1	33.0
1st/98	13.6	30.1	37.3
2nd/98	14.2	24.3	31.7
1st/99	20.5	34.6	38.9
2nd/99	20.1	29.1	35.1
1st/00	10.2	21.7	
2nd/00	11.6	22.8	
1st/01	12.9		
2nd/01	11.8		

PROBATION

Cumulative Percent Convicted of Any Felony After First Sentence to Felony Probation

Percent convicted in months			
12	24	36	
15.1	25.1	28.9	
23.5	37.9	48.7	
19.6	29.1	35.6	
12.6	26.6	35.8	
20.8	32.6	36.4	
24.6	31.8	34.7	
23.5	31.7	33.8	
20.8	32.6	37.8	
20.8	31.3	35.9	
11.0	19.4	27.7	
12.8	17.2	26.8	
11.0	17.3		
19.3	26.9		
14.5			
14.0			

Note: Slight changes from previous reports may occur due to data updating/editing.

Parole:

Recidivism is defined as the total percentage of a release cohort that was convicted of any felony at any time within the specified number of months following release from prison.

A release cohort is defined as comprising all individuals who were released to parole or PPS during a six month period. It excludes those released from prison following a revocation from parole/PPS. Inmates initially released on temporary or transitional leave are also included as of their parole or PPS date.

A county's release cohorts are defined as offenders under the county's supervision at the end of the specified number of months following release from incarceration, plus offenders who committed new felonies within that period.

Probation: Recidivism is defined as the total percentage of an admission cohort that was convicted of any felony at any time within the specified number of months after beginning probation. New convictions within 60 days of the original sentence are not counted, as they are assumed to be due to later court hearings for crimes committed prior or current to the subject probation.

> An admission cohort is defined as comprising all individuals who were sentenced for the first time to felony probation during the same six month period. Some offenders have been sentenced to probation more than once. Each new probation admission is considered a separate case.

A county's admission cohorts are defined as offenders under the county's supervision at the end of the specified number of months following admission to probation, plus offenders who committed new felonies within that period.

MTPN

PAROLE/PPS

Cumulative Percent Convicted of Any Felony After First Release to Parole/PPS

	Percent convicted in months		
Cohort	12	24	36
2nd/94	0.0	0.0	0.0
1st/95	0.0	9.1	13.3
2nd/95	6.3	14.3	30.0
1st/96	14.6	18.4	29.8
2nd/96	10.2	22.2	40.0
1st/97	8.7	33.3	39.1
2nd/97	12.0	25.0	34.6
1st/98	30.4	51.1	55.8
2nd/98	16.3	34.1	36.6
1st/99	20.4	30.0	37.3
2nd/99	13.3	31.6	32.8
1st/00	14.6	31.6	
2nd/00	20.4	25.0	
1st/01	10.0		
2nd/01	18.8		

PROBATION

Cumulative Percent Convicted of Any Felony After First Sentence to Felony Probation

Percent conv	icted in r	nonths
12	24	36
0.0	0.0	4.8
0.0	10.7	15.8
1.9	8.3	17.2
9.6	20.0	31.3
11.4	27.9	31.1
13.9	25.0	29.3
16.0	44.0	46.7
9.5	28.6	33.3
6.5	17.1	32.6
20.7	24.3	27.5
25.7	29.3	31.6
23.3	27.1	
28.2	41.5	
14.6		
16.1		

Note: Slight changes from previous reports may occur due to data updating/editing.

Parole:

Recidivism is defined as the total percentage of a release cohort that was convicted of any felony at any time within the specified number of months following release from prison.

A release cohort is defined as comprising all individuals who were released to parole or PPS during a six month period. It excludes those released from prison following a revocation from parole/PPS. Inmates initially released on temporary or transitional leave are also included as of their parole or PPS date.

A county's release cohorts are defined as offenders under the county's supervision at the end of the specified number of months following release from incarceration, plus offenders who committed new felonies within that period.

Probation: Recidivism is defined as the total percentage of an admission cohort that was convicted of any felony at any time within the specified number of months after beginning probation. New convictions within 60 days of the original sentence are not counted, as they are assumed to be due to later court hearings for crimes committed prior or current to the subject probation.

> An admission cohort is defined as comprising all individuals who were sentenced for the first time to felony probation during the same six month period. Some offenders have been sentenced to probation more than once. Each new probation admission is considered a separate case.

A county's admission cohorts are defined as offenders under the county's supervision at the end of the specified number of months following admission to probation, plus offenders who committed new felonies within that period.

MTSW

PAROLE/PPS

Cumulative Percent Convicted of Any Felony After First Release to Parole/PPS

	Percent convicted in months		
Cohort	12	24	36
_			
2nd/94	19.7	28.0	38.5
1st/95	16.3	24.3	39.5
2nd/95	19.0	30.3	41.9
1st/96	17.6	39.2	48.0
2nd/96	16.1	31.9	43.5
1st/97	17.7	29.0	32.8
2nd/97	30.5	35.6	35.5
1st/98	15.2	25.0	29.5
2nd/98	26.1	35.7	39.6
1st/99	21.2	27.8	37.4
2nd/99	16.0	28.7	39.3
1st/00	8.9	21.1	
2nd/00	18.4	32.7	
1st/01	21.4		
2nd/01	20.5		

PROBATION

Cumulative Percent Convicted of Any Felony After First Sentence to Felony Probation

Percent convicted in months			
12	24	36	
8.9	17.0	21.2	
9.6	20.7	26.4	
13.4	30.5	34.0	
21.2	38.2	47.4	
20.9	36.3	42.0	
26.7	32.7	42.3	
28.4	39.4	38.0	
17.7	28.4	30.4	
15.0	28.7	33.6	
41.7	44.0	43.8	
28.2	32.4	47.8	
19.7	25.8		
19.1	28.2		
14.3			
16.7			

Note: Slight changes from previous reports may occur due to data updating/editing.

Parole:

Recidivism is defined as the total percentage of a release cohort that was convicted of any felony at any time within the specified number of months following release from prison.

A release cohort is defined as comprising all individuals who were released to parole or PPS during a six month period. It excludes those released from prison following a revocation from parole/PPS. Inmates initially released on temporary or transitional leave are also included as of their parole or PPS date.

A county's release cohorts are defined as offenders under the county's supervision at the end of the specified number of months following release from incarceration, plus offenders who committed new felonies within that period.

Probation: Recidivism is defined as the total percentage of an admission cohort that was convicted of any felony at any time within the specified number of months after beginning probation. New convictions within 60 days of the original sentence are not counted, as they are assumed to be due to later court hearings for crimes committed prior or current to the subject probation.

> An admission cohort is defined as comprising all individuals who were sentenced for the first time to felony probation during the same six month period. Some offenders have been sentenced to probation more than once. Each new probation admission is considered a separate case.

A county's admission cohorts are defined as offenders under the county's supervision at the end of the specified number of months following admission to probation, plus offenders who committed new felonies within that period.

Multnomah-Other

PAROLE/PPS

Cumulative Percent Convicted of Any Felony After First Release to Parole/PPS

	Percent convicted in months		
Cohort	12	24	36
_			
2nd/94	21.2	33.3	51.7
1st/95	26.0	50.6	70.8
2nd/95	17.5	42.2	48.2
1st/96	28.0	52.9	64.2
2nd/96	42.1	54.3	61.5
1st/97	55.6	65.6	61.5
2nd/97	32.4	41.5	53.5
1st/98	43.4	64.6	68.6
2nd/98	37.5	49.3	55.4
1st/99	51.3	60.7	64.7
2nd/99	49.3	58.0	64.1
1st/00	37.3	48.1	
2nd/00	34.8	45.5	
1st/01	31.9		<u>. </u>
2nd/01	22.0		

PROBATION

Cumulative Percent Convicted of Any Felony After First Sentence to Felony Probation

Percent convicted in months			
12	24	36	
10.5	23.7	32.6	
11.3	24.3	34.3	
13.1	26.5	33.9	
17.5	32.2	37.9	
22.2	32.8	41.3	
24.5	43.3	51.4	
30.2	42.7	50.4	
27.8	38.1	45.5	
23.3	39.3	44.1	
25.3	38.5	45.1	
20.9	31.9	35.8	
18.0	26.9		
17.8	30.3		
14.5			
17.9			

Note: Slight changes from previous reports may occur due to data updating/editing.

Parole:

Recidivism is defined as the total percentage of a release cohort that was convicted of any felony at any time within the specified number of months following release from prison.

A release cohort is defined as comprising all individuals who were released to parole or PPS during a six month period. It excludes those released from prison following a revocation from parole/PPS. Inmates initially released on temporary or transitional leave are also included as of their parole or PPS date.

A county's release cohorts are defined as offenders under the county's supervision at the end of the specified number of months following release from incarceration, plus offenders who committed new felonies within that period.

Probation: Recidivism is defined as the total percentage of an admission cohort that was convicted of any felony at any time within the specified number of months after beginning probation. New convictions within 60 days of the original sentence are not counted, as they are assumed to be due to later court hearings for crimes committed prior or current to the subject probation.

> An admission cohort is defined as comprising all individuals who were sentenced for the first time to felony probation during the same six month period. Some offenders have been sentenced to probation more than once. Each new probation admission is considered a separate case.

A county's admission cohorts are defined as offenders under the county's supervision at the end of the specified number of months following admission to probation, plus offenders who committed new felonies within that period.

Multnomah-Total

PAROLE/PPS

Cumulative Percent Convicted of Any Felony After First Release to Parole/PPS

	Percent convicted in months		
Cohort	12	24	36
2nd/94	19.5	30.5	38.3
1st/95	17.4	29.2	37.9
2nd/95	17.1	27.5	36.9
1st/96	14.3	26.3	35.7
2nd/96	12.5	23.9	32.0
1st/97	13.2	23.8	30.5
2nd/97	15.4	25.1	30.5
1st/98	15.4	25.9	31.0
2nd/98	16.3	24.1	29.9
1st/99	17.9	26.7	33.1
2nd/99	18.2	27.2	34.7
1st/00	13.2	25.1	
2nd/00	15.6	25.4	
1st/01	15.6		
2nd/01	12.9		

PROBATION

Cumulative Percent Convicted of Any Felony After First Sentence to Felony Probation

Percent convicted in months			
12	24	36	
11.5	19.9	24.1	
13.1	21.6	27.9	
11.5	19.7	24.2	
11.1	18.5	24.2	
10.5	17.3	21.2	
11.1	19.4	23.2	
16.2	23.9	28.1	
15.3	22.6	27.4	
12.9	21.5	26.1	
15.0	23.0	28.1	
14.8	21.7	26.7	
12.5	20.5		
14.3	21.7		
12.3			
12.8			

Note: Slight changes from previous reports may occur due to data updating/editing.

Parole:

Recidivism is defined as the total percentage of a release cohort that was convicted of any felony at any time within the specified number of months following release from prison.

A release cohort is defined as comprising all individuals who were released to parole or PPS during a six month period. It excludes those released from prison following a revocation from parole/PPS. Inmates initially released on temporary or transitional leave are also included as of their parole or PPS date.

A county's release cohorts are defined as offenders under the county's supervision at the end of the specified number of months following release from incarceration, plus offenders who committed new felonies within that period.

Probation: Recidivism is defined as the total percentage of an admission cohort that was convicted of any felony at any time within the specified number of months after beginning probation. New convictions within 60 days of the original sentence are not counted, as they are assumed to be due to later court hearings for crimes committed prior or current to the subject probation.

> An admission cohort is defined as comprising all individuals who were sentenced for the first time to felony probation during the same six month period. Some offenders have been sentenced to probation more than once. Each new probation admission is considered a separate case.

A county's admission cohorts are defined as offenders under the county's supervision at the end of the specified number of months following admission to probation, plus offenders who committed new felonies within that period.

Polk

PAROLE/PPS

Cumulative Percent Convicted of Any Felony After First Release to Parole/PPS

	Percent convicted in months		
Cohort	12	24	36
_			
2nd/94	0.0	0.0	9.1
1st/95	7.1	7.1	7.1
2nd/95	17.4	30.4	36.0
1st/96	4.8	19.0	23.8
2nd/96	20.7	35.7	39.3
1st/97	12.5	12.5	22.2
2nd/97	20.0	25.9	33.3
1st/98	7.4	7.4	18.5
2nd/98	16.7	30.4	30.4
1st/99	3.8	14.8	25.0
2nd/99	6.1	10.0	25.0
1st/00	3.7	8.0	
2nd/00	19.4	26.7	
1st/01	14.6		
2nd/01	9.4		

PROBATION

Cumulative Percent Convicted of Any Felony After First Sentence to Felony Probation

Percent convicted in months			
12	24	36	
13.6	20.6	30.4	
13.2	17.9	20.3	
3.4	12.3	17.9	
19.7	32.8	43.4	
11.7	24.1	30.2	
10.3	30.5	34.5	
7.0	20.8	28.9	
8.9	13.2	19.2	
12.1	16.4	18.2	
5.8	9.3	13.5	
11.9	17.0	18.2	
15.4	19.2		
9.0	13.4		
10.3			
19.6			

Note: Slight changes from previous reports may occur due to data updating/editing.

Parole:

Recidivism is defined as the total percentage of a release cohort that was convicted of any felony at any time within the specified number of months following release from prison.

A release cohort is defined as comprising all individuals who were released to parole or PPS during a six month period. It excludes those released from prison following a revocation from parole/PPS. Inmates initially released on temporary or transitional leave are also included as of their parole or PPS date.

A county's release cohorts are defined as offenders under the county's supervision at the end of the specified number of months following release from incarceration, plus offenders who committed new felonies within that period.

Probation: Recidivism is defined as the total percentage of an admission cohort that was convicted of any felony at any time within the specified number of months after beginning probation. New convictions within 60 days of the original sentence are not counted, as they are assumed to be due to later court hearings for crimes committed prior or current to the subject probation.

> An admission cohort is defined as comprising all individuals who were sentenced for the first time to felony probation during the same six month period. Some offenders have been sentenced to probation more than once. Each new probation admission is considered a separate case.

A county's admission cohorts are defined as offenders under the county's supervision at the end of the specified number of months following admission to probation, plus offenders who committed new felonies within that period.

Tillamook

PAROLE/PPS

Cumulative Percent Convicted of Any Felony After First Release to Parole/PPS

	Percent convicted in months		
Cohort	12	24	36
2nd/94	35.3	37.5	37.5
1st/95	0.0	11.1	11.1
2nd/95	0.0	10.0	26.3
1st/96	20.0	41.7	41.7
2nd/96	8.3	33.3	43.8
1st/97	11.8	11.8	11.1
2nd/97	0.0	15.4	14.3
1st/98	4.8	25.0	25.0
2nd/98	19.0	28.6	45.0
1st/99	16.7	28.0	32.0
2nd/99	12.5	17.4	31.8
1st/00	26.3	45.0	
2nd/00	11.8	29.4	
1st/01	11.8	•	
2nd/01	4.8		

PROBATION

Cumulative Percent Convicted of Any Felony After First Sentence to Felony Probation

Percent convicted in months			
12	24	36	
3.3	29.6	42.3	
27.3	38.1	38.1	
21.7	36.0	43.5	
6.3	12.5	20.6	
3.3	23.3	27.6	
9.1	17.4	26.1	
13.0	20.0	30.8	
14.3	31.6	40.0	
6.9	16.0	16.7	
9.1	15.6	15.6	
8.6	10.8	12.1	
5.6	12.8		
7.3	7.5		
9.7	·		
14.0			

Note: Slight changes from previous reports may occur due to data updating/editing.

Parole:

Recidivism is defined as the total percentage of a release cohort that was convicted of any felony at any time within the specified number of months following release from prison.

A release cohort is defined as comprising all individuals who were released to parole or PPS during a six month period. It excludes those released from prison following a revocation from parole/PPS. Inmates initially released on temporary or transitional leave are also included as of their parole or PPS date.

A county's release cohorts are defined as offenders under the county's supervision at the end of the specified number of months following release from incarceration, plus offenders who committed new felonies within that period.

Probation: Recidivism is defined as the total percentage of an admission cohort that was convicted of any felony at any time within the specified number of months after beginning probation. New convictions within 60 days of the original sentence are not counted, as they are assumed to be due to later court hearings for crimes committed prior or current to the subject probation.

> An admission cohort is defined as comprising all individuals who were sentenced for the first time to felony probation during the same six month period. Some offenders have been sentenced to probation more than once. Each new probation admission is considered a separate case.

A county's admission cohorts are defined as offenders under the county's supervision at the end of the specified number of months following admission to probation, plus offenders who committed new felonies within that period.

Umatilla

PAROLE/PPS

Cumulative Percent Convicted of Any Felony After First Release to Parole/PPS

	Percent convicted in months		
Cohort	12	24	36
2nd/94	20.8	32.0	41.7
1st/95	17.2	29.0	40.0
2nd/95	10.5	22.2	29.7
1st/96	25.9	41.4	43.3
2nd/96	13.0	16.3	25.6
1st/97	28.2	37.8	42.1
2nd/97	9.4	28.1	38.7
1st/98	15.2	24.2	24.2
2nd/98	16.1	24.1	23.3
1st/99	12.8	17.1	29.3
2nd/99	8.2	18.8	25.0
1st/00	7.7	11.8	
2nd/00	8.2	24.0	
1st/01	12.7		
2nd/01	9.6		

PROBATION

Cumulative Percent Convicted of Any Felony After First Sentence to Felony Probation

Percent convicted in months			
12	24	36	
11.1	24.2	31.9	
15.9	21.5	27.8	
21.7	32.7	39.6	
18.4	31.5	33.0	
9.7	20.6	26.7	
14.9	21.7	27.3	
19.7	28.9	34.8	
23.1	35.8	41.1	
16.5	25.2	30.7	
16.3	21.6	24.2	
15.1	21.0	27.2	
7.1	18.4		
6.8	9.8		
15.2			
12.1			

Note: Slight changes from previous reports may occur due to data updating/editing.

Parole:

Recidivism is defined as the total percentage of a release cohort that was convicted of any felony at any time within the specified number of months following release from prison.

A release cohort is defined as comprising all individuals who were released to parole or PPS during a six month period. It excludes those released from prison following a revocation from parole/PPS. Inmates initially released on temporary or transitional leave are also included as of their parole or PPS date.

A county's release cohorts are defined as offenders under the county's supervision at the end of the specified number of months following release from incarceration, plus offenders who committed new felonies within that period.

Probation: Recidivism is defined as the total percentage of an admission cohort that was convicted of any felony at any time within the specified number of months after beginning probation. New convictions within 60 days of the original sentence are not counted, as they are assumed to be due to later court hearings for crimes committed prior or current to the subject probation.

> An admission cohort is defined as comprising all individuals who were sentenced for the first time to felony probation during the same six month period. Some offenders have been sentenced to probation more than once. Each new probation admission is considered a separate case.

A county's admission cohorts are defined as offenders under the county's supervision at the end of the specified number of months following admission to probation, plus offenders who committed new felonies within that period.

Union

PAROLE/PPS

Cumulative Percent Convicted of Any Felony After First Release to Parole/PPS

	Percent convicted in months		
Cohort	12	24	36
2nd/94	0.0	25.0	25.0
1st/95	0.0	40.0	40.0
2nd/95	36.8	52.6	55.0
1st/96	0.0	66.7	40.0
2nd/96	22.2	37.5	44.4
1st/97	50.0	50.0	50.0
2nd/97	40.0	50.0	50.0
1st/98	0.0	0.0	10.0
2nd/98	27.3	36.4	50.0
1st/99	9.5	42.9	57.1
2nd/99	11.8	17.6	23.5
1st/00	0.0	7.7	
2nd/00	18.2	27.3	
1st/01	13.6		
2nd/01	0.0		

PROBATION

Cumulative Percent Convicted of Any Felony After First Sentence to Felony Probation

Percent convicted in months			
12	24	36	
3.4	7.1	17.2	
17.5	27.0	34.2	
16.2	35.3	45.7	
13.5	18.2	26.5	
7.7	26.3	34.2	
17.0	26.1	33.3	
12.5	22.7	28.6	
21.6	27.0	33.3	
17.2	31.0	29.0	
15.0	28.9	30.8	
7.9	26.3	28.9	
20.0	22.6		
17.6	26.5		
17.1			
14.3			

Note: Slight changes from previous reports may occur due to data updating/editing.

Parole:

Recidivism is defined as the total percentage of a release cohort that was convicted of any felony at any time within the specified number of months following release from prison.

A release cohort is defined as comprising all individuals who were released to parole or PPS during a six month period. It excludes those released from prison following a revocation from parole/PPS. Inmates initially released on temporary or transitional leave are also included as of their parole or PPS date.

A county's release cohorts are defined as offenders under the county's supervision at the end of the specified number of months following release from incarceration, plus offenders who committed new felonies within that period.

Probation: Recidivism is defined as the total percentage of an admission cohort that was convicted of any felony at any time within the specified number of months after beginning probation. New convictions within 60 days of the original sentence are not counted, as they are assumed to be due to later court hearings for crimes committed prior or current to the subject probation.

> An admission cohort is defined as comprising all individuals who were sentenced for the first time to felony probation during the same six month period. Some offenders have been sentenced to probation more than once. Each new probation admission is considered a separate case.

A county's admission cohorts are defined as offenders under the county's supervision at the end of the specified number of months following admission to probation, plus offenders who committed new felonies within that period.

Wallowa

PAROLE/PPS

Cumulative Percent Convicted of Any Felony After First Release to Parole/PPS

	Percent convicted in months		
Cohort	12	24	36
2nd/94	0.0	0.0	0.0
1st/95	0.0	0.0	0.0
2nd/95	0.0	0.0	0.0
1st/96	0.0	100.0	100.0
2nd/96	0.0	0.0	0.0
1st/97	20.0	20.0	40.0
2nd/97	0.0	0.0	0.0
1st/98	0.0	0.0	0.0
2nd/98	0.0	0.0	0.0
1st/99	0.0	0.0	0.0
2nd/99	0.0	100.0	100.0
1st/00	33.3	33.3	
2nd/00	0.0	0.0	
1st/01	0.0	•	<u> </u>
2nd/01	0.0		

PROBATION

Cumulative Percent Convicted of Any Felony After First Sentence to Felony Probation

Percent convicted in months			
12	24	36	
0.0	0.0	0.0	
0.0	0.0	0.0	
0.0	0.0	0.0	
0.0	33.3	33.3	
0.0	0.0	33.3	
0.0	0.0	0.0	
0.0	0.0	0.0	
0.0	0.0	0.0	
20.0	37.5	37.5	
0.0	0.0	0.0	
16.7	14.3	14.3	
25.0	66.7		
0.0	25.0		
20.0			
0.0			

Note: Slight changes from previous reports may occur due to data updating/editing.

Parole:

Recidivism is defined as the total percentage of a release cohort that was convicted of any felony at any time within the specified number of months following release from prison.

A release cohort is defined as comprising all individuals who were released to parole or PPS during a six month period. It excludes those released from prison following a revocation from parole/PPS. Inmates initially released on temporary or transitional leave are also included as of their parole or PPS date.

A county's release cohorts are defined as offenders under the county's supervision at the end of the specified number of months following release from incarceration, plus offenders who committed new felonies within that period.

Probation: Recidivism is defined as the total percentage of an admission cohort that was convicted of any felony at any time within the specified number of months after beginning probation. New convictions within 60 days of the original sentence are not counted, as they are assumed to be due to later court hearings for crimes committed prior or current to the subject probation.

> An admission cohort is defined as comprising all individuals who were sentenced for the first time to felony probation during the same six month period. Some offenders have been sentenced to probation more than once. Each new probation admission is considered a separate case.

A county's admission cohorts are defined as offenders under the county's supervision at the end of the specified number of months following admission to probation, plus offenders who committed new felonies within that period.

Wasco

PAROLE/PPS

Cumulative Percent Convicted of Any Felony After First Release to Parole/PPS

	Percent convicted in months		
Cohort	12	24	36
2nd/94	22.2	44.4	44.4
1st/95	28.6	43.8	50.0
2nd/95	35.0	47.6	50.0
1st/96	17.2	36.7	48.4
2nd/96	23.5	35.3	38.9
1st/97	9.1	18.2	23.8
2nd/97	14.3	16.7	40.0
1st/98	0.0	6.7	13.3
2nd/98	22.2	22.2	22.2
1st/99	25.0	33.3	45.5
2nd/99	11.1	27.8	31.6
1st/00	4.2	8.7	
2nd/00	8.7	13.0	
1st/01	15.0		
2nd/01	13.6		

PROBATION

Cumulative Percent Convicted of Any Felony After First Sentence to Felony Probation

Percent conv	icted in r	nonths
12	24	36
15.6	29.0	33.3
19.6	32.7	37.7
11.1	22.7	27.9
13.0	21.6	21.6
11.3	19.6	28.8
16.4	25.0	25.0
16.2	26.2	28.1
13.4	22.2	24.2
13.0	19.6	27.7
10.9	15.9	20.5
7.8	9.8	15.4
8.3	12.0	
10.7	17.9	
3.4		
5.6		

Note: Slight changes from previous reports may occur due to data updating/editing.

Parole:

Recidivism is defined as the total percentage of a release cohort that was convicted of any felony at any time within the specified number of months following release from prison.

A release cohort is defined as comprising all individuals who were released to parole or PPS during a six month period. It excludes those released from prison following a revocation from parole/PPS. Inmates initially released on temporary or transitional leave are also included as of their parole or PPS date.

A county's release cohorts are defined as offenders under the county's supervision at the end of the specified number of months following release from incarceration, plus offenders who committed new felonies within that period.

Probation: Recidivism is defined as the total percentage of an admission cohort that was convicted of any felony at any time within the specified number of months after beginning probation. New convictions within 60 days of the original sentence are not counted, as they are assumed to be due to later court hearings for crimes committed prior or current to the subject probation.

> An admission cohort is defined as comprising all individuals who were sentenced for the first time to felony probation during the same six month period. Some offenders have been sentenced to probation more than once. Each new probation admission is considered a separate case.

A county's admission cohorts are defined as offenders under the county's supervision at the end of the specified number of months following admission to probation, plus offenders who committed new felonies within that period.

Washington

PAROLE/PPS

Cumulative Percent Convicted of Any Felony After First Release to Parole/PPS

Percent convicted in ... months Cohort 12 24 2nd/94 13.6 29.9 33.3 28.0 1st/95 34.5 15.9 2nd/95 18.4 25.0 32.1 1st/96 17.2 26.8 35.7 2nd/96 14.8 30.5 37.5 1st/97 16.5 31.9 39.1 2nd/97 12.6 23.6 27.2 1st/98 27.6 14.9 33.3 2nd/98 14.6 27.6 32.0 1st/99 17.6 29.1 36.8 2nd/99 15.9 24.3 31.8 1st/00 20.6 10.6 2nd/00 12.3 21.5 1st/01 15.1 2nd/01 14.2

PROBATION

Cumulative Percent Convicted of Any Felony After First Sentence to Felony Probation

Percent convicted in months			
12	24	36	
10.6	21.6	25.1	
17.2	24.6	30.6	
10.6	18.5	25.8	
11.6	22.3	28.8	
11.7	20.2	25.0	
12.8	20.8	23.9	
15.4	22.7	27.3	
14.9	22.9	26.7	
11.2	18.5	22.9	
9.0	16.0	20.7	
13.1	19.8	25.3	
11.2	18.1		
10.2	16.7		
9.9			
11.6			

Note: Slight changes from previous reports may occur due to data updating/editing.

Parole:

Recidivism is defined as the total percentage of a release cohort that was convicted of any felony at any time within the specified number of months following release from prison.

A release cohort is defined as comprising all individuals who were released to parole or PPS during a six month period. It excludes those released from prison following a revocation from parole/PPS. Inmates initially released on temporary or transitional leave are also included as of their parole or PPS date.

A county's release cohorts are defined as offenders under the county's supervision at the end of the specified number of months following release from incarceration, plus offenders who committed new felonies within that period.

Probation: Recidivism is defined as the total percentage of an admission cohort that was convicted of any felony at any time within the specified number of months after beginning probation. New convictions within 60 days of the original sentence are not counted, as they are assumed to be due to later court hearings for crimes committed prior or current to the subject probation.

> An admission cohort is defined as comprising all individuals who were sentenced for the first time to felony probation during the same six month period. Some offenders have been sentenced to probation more than once. Each new probation admission is considered a separate case.

A county's admission cohorts are defined as offenders under the county's supervision at the end of the specified number of months following admission to probation, plus offenders who committed new felonies within that period.

Wheeler/Sherman/Gilliam

PAROLE/PPS

Cumulative Percent Convicted of Any Felony After First Release to Parole/PPS

	Percent convicted in months		
Cohort	12	24	36
_			
2nd/94	0.0	0.0	0.0
1st/95	0.0	0.0	0.0
2nd/95	0.0	0.0	0.0
1st/96	0.0	0.0	0.0
2nd/96	0.0	0.0	0.0
1st/97	0.0	0.0	100.0
2nd/97	0.0	0.0	0.0
1st/98	0.0	0.0	0.0
2nd/98	0.0	33.3	50.0
1st/99	25.0	20.0	20.0
2nd/99	0.0	0.0	0.0
1st/00	0.0	0.0	
2nd/00	0.0	16.7	
1st/01	0.0		
2nd/01	25.0		

PROBATION

Cumulative Percent Convicted of Any Felony After First Sentence to Felony Probation

Percent convicted in months			
12	24	36	
0.0	0.0	0.0	
0.0	0.0	0.0	
0.0	0.0	0.0	
0.0	33.3	33.3	
16.7	20.0	16.7	
0.0	0.0	0.0	
0.0	7.7	8.3	
0.0	0.0	0.0	
14.3	16.7	33.3	
14.3	25.0	25.0	
0.0	0.0	0.0	
14.3	11.1		
0.0	0.0		
14.3			
0.0			

Note: Slight changes from previous reports may occur due to data updating/editing.

Parole:

Recidivism is defined as the total percentage of a release cohort that was convicted of any felony at any time within the specified number of months following release from prison.

A release cohort is defined as comprising all individuals who were released to parole or PPS during a six month period. It excludes those released from prison following a revocation from parole/PPS. Inmates initially released on temporary or transitional leave are also included as of their parole or PPS date.

A county's release cohorts are defined as offenders under the county's supervision at the end of the specified number of months following release from incarceration, plus offenders who committed new felonies within that period.

Probation: Recidivism is defined as the total percentage of an admission cohort that was convicted of any felony at any time within the specified number of months after beginning probation. New convictions within 60 days of the original sentence are not counted, as they are assumed to be due to later court hearings for crimes committed prior or current to the subject probation.

> An admission cohort is defined as comprising all individuals who were sentenced for the first time to felony probation during the same six month period. Some offenders have been sentenced to probation more than once. Each new probation admission is considered a separate case.

A county's admission cohorts are defined as offenders under the county's supervision at the end of the specified number of months following admission to probation, plus offenders who committed new felonies within that period.

Yamhill

PAROLE/PPS

Cumulative Percent Convicted of Any Felony After First Release to Parole/PPS

	Percent convicted in months		
Cohort	12	24	36
2nd/94	5.6	23.5	37.5
1st/95	23.5	47.1	56.3
2nd/95	15.2	26.7	33.3
1st/96	11.4	25.8	31.3
2nd/96	8.7	33.3	34.8
1st/97	7.7	21.6	27.0
2nd/97	5.1	19.5	25.0
1st/98	15.0	24.4	41.5
2nd/98	13.5	24.5	33.3
1st/99	10.0	16.0	31.4
2nd/99	15.2	34.0	33.3
1st/00	14.0	26.2	<u>.</u>
2nd/00	14.6	29.2	
1st/01	18.9		
2nd/01	2.2		

PROBATION

Cumulative Percent Convicted of Any Felony After First Sentence to Felony Probation

Percent convicted in months								
12	24	36						
14.4	21.4	25.2						
11.5	18.4	23.5						
11.4	18.4	24.7						
12.9	23.1	25.6						
14.9	23.6	26.4						
11.9	19.8	26.0						
16.9	21.5	24.7						
5.9	14.3	16.3						
8.4	15.1	17.3						
8.3	13.3	16.8						
7.1	13.4	19.8						
9.3	21.7							
7.8	9.1							
8.0								
15.0								

Note: Slight changes from previous reports may occur due to data updating/editing.

Parole:

Recidivism is defined as the total percentage of a release cohort that was convicted of any felony at any time within the specified number of months following release from prison.

A release cohort is defined as comprising all individuals who were released to parole or PPS during a six month period. It excludes those released from prison following a revocation from parole/PPS. Inmates initially released on temporary or transitional leave are also included as of their parole or PPS date.

A county's release cohorts are defined as offenders under the county's supervision at the end of the specified number of months following release from incarceration, plus offenders who committed new felonies within that period.

Probation: Recidivism is defined as the total percentage of an admission cohort that was convicted of any felony at any time within the specified number of months after beginning probation. New convictions within 60 days of the original sentence are not counted, as they are assumed to be due to later court hearings for crimes committed prior or current to the subject probation.

> An admission cohort is defined as comprising all individuals who were sentenced for the first time to felony probation during the same six month period. Some offenders have been sentenced to probation more than once. Each new probation admission is considered a separate case.

A county's admission cohorts are defined as offenders under the county's supervision at the end of the specified number of months following admission to probation, plus offenders who committed new felonies within that period.

All Offenders Updated 5/8/03

PAROLE/PPS Cumulative Percent Convicted of Any Felony After First Release to Parole/PPS					PROBATION Cumulative Percent Convicted of Any Felony After First Sentence to Felony Probation			
	Percent convicted in months			Total	Percent con	Percent convicted in months Total		
Cohort	12	24	36	released	12	24	36 se	entenced
1st/87	15.2	26.8	36.3	906				
2nd/87	18.5	31.4	38.9	1049				
1st/88	19.0	31.3	38.5	1093				
2nd/88	16.6	29.7	36.6	1078				
1st/89	17.2	28.2	33.8	1137				
2nd/89	18.3	27.7	34.3	1166				
1st/90	19.6	30.0	36.6	1406	11.4	17.9	22.0	4503
2nd/90	14.6	24.9	31.6	1475	11.0	17.7	21.9	3857
1st/91	14.6	26.0	32.9	1545	10.4	16.8	21.8	4280
2nd/91	13.7	24.8	33.3	1450	10.5	18.2	22.1	3840
1st/92	13.9	23.8	31.3	1667	10.3	17.1	21.4	4383
2nd/92	14.2	23.7	29.9	1685	10.4	17.6	22.0	3982
1st/93	15.5	25.2	31.6	1521	11.7	18.9	23.0	4176
2nd/93	13.5	24.0	30.5	1599	11.2	18.3	23.0	4080
1st/94	13.4	23.0	30.6	1494	12.2	20.6	25.5	4317
2nd/94	13.6	22.6	29.0	1571	12.2	20.5	25.0	4088
1st/95	14.2	23.9	30.6	1627	13.9	21.6	26.6	4606
2nd/95	16.0	25.5	33.5	1871	12.3	20.1	25.3	4529
1st/96	12.3	24.8	31.6	1839	11.0	19.3	24.4	4779
2nd/96	12.5	24.1	31.4	1972	11.0	18.6	23.3	4398
1st/97	12.6	23.4	29.6	1933	11.0	19.1	23.9	4629
2nd/97	12.7	22.9	29.4	1793	13.9	22.0	26.8	4367
1st/98	12.9	23.2	29.4	1982	13.3	21.2	26.2	4828
2nd/98	14.0	23.5	30.4	2268	11.9	19.2	24.1	4840
1st/99	15.2	25.2	32.5	2299	12.0	19.31	23.9	4853
2nd/99	14.5	25.3	32.6	2467	12.6	19.7	24.3	4671
1st/00	12.3	23.2		2435	11.4	19.7		4960
2nd/00	13.8	24.1		2413	12.1	19.3		4426
1st/01 2nd/01	14.8 12.4			2578 2599	11.3 12.1			4864 4463
				_000				

Parole:

Recidivism is defined as the total percentage of a release cohort that was convicted of any felony at any time within the specified number of months following release from prison.

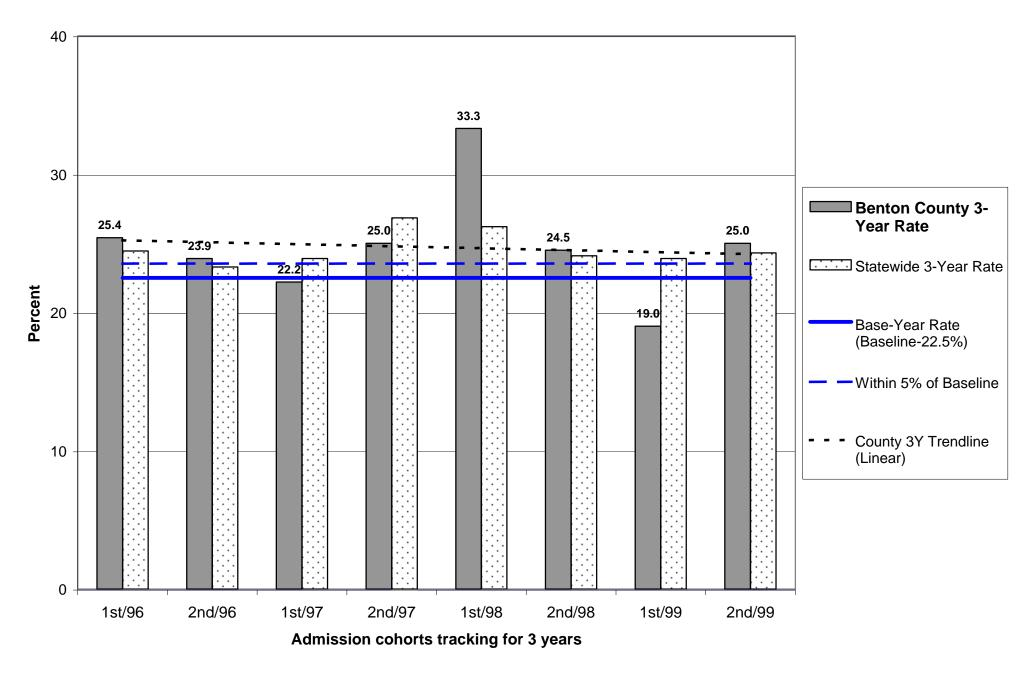
A release cohort is defined as comprising all individuals who were released to parole or PPS during a six month period. It excludes those released from prison following a revocation from parole/PPS. Inmates initially released on temporary or transitional leave are also included as of their parole or PPS date.

Probation: Recidivism is defined as the total percentage of an admission cohort that was convicted of any felony at any time within the specified number of months after beginning probation.

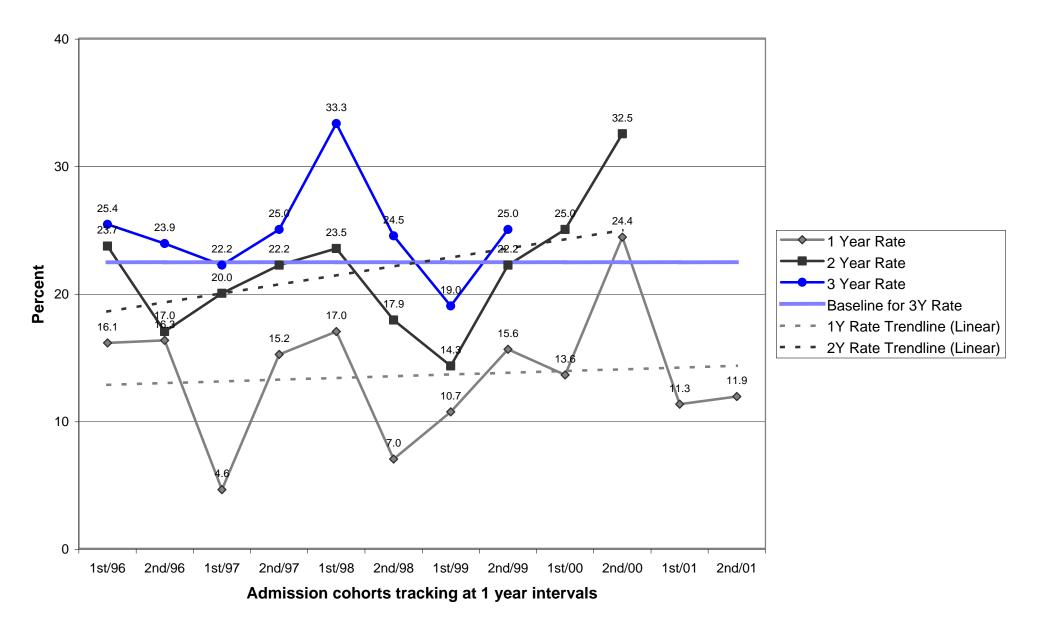
> An admission cohort is defined as comprising all individuals who were sentenced for the first time to felony probation during the same six month period. Some offenders have been sentenced to probation more than once. Each new probation admission is considered a separate case.

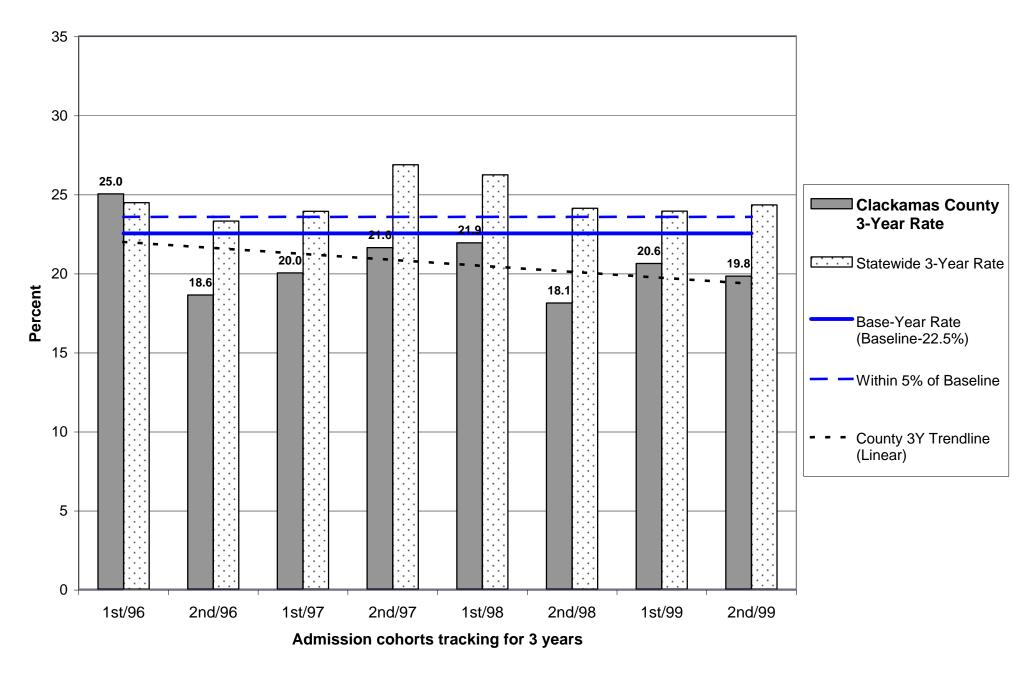
> An admission cohort is defined as comprising all individuals who were sentenced for the first time to felony probation during the same six month period. Some offenders have been sentenced to probation more than once. Each new probation admission is considered a separate case.

A county's admission cohorts are defined as offenders under the county's supervision at the end of the specified number of months following admission to probation, plus offenders who committed new felonies within that period.

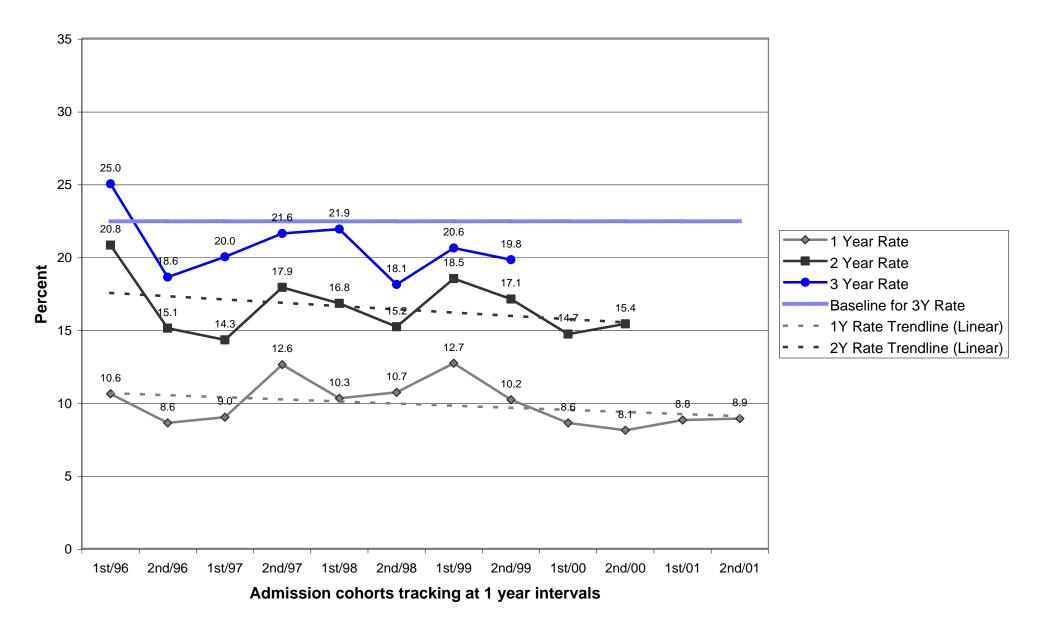


Benton County

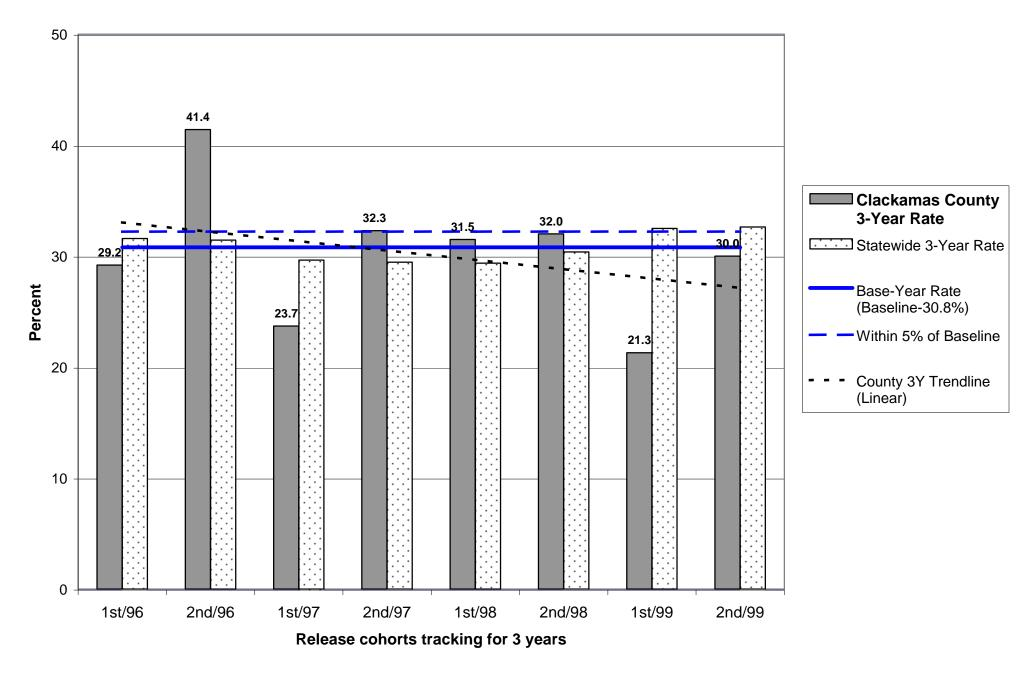




Clackamas County

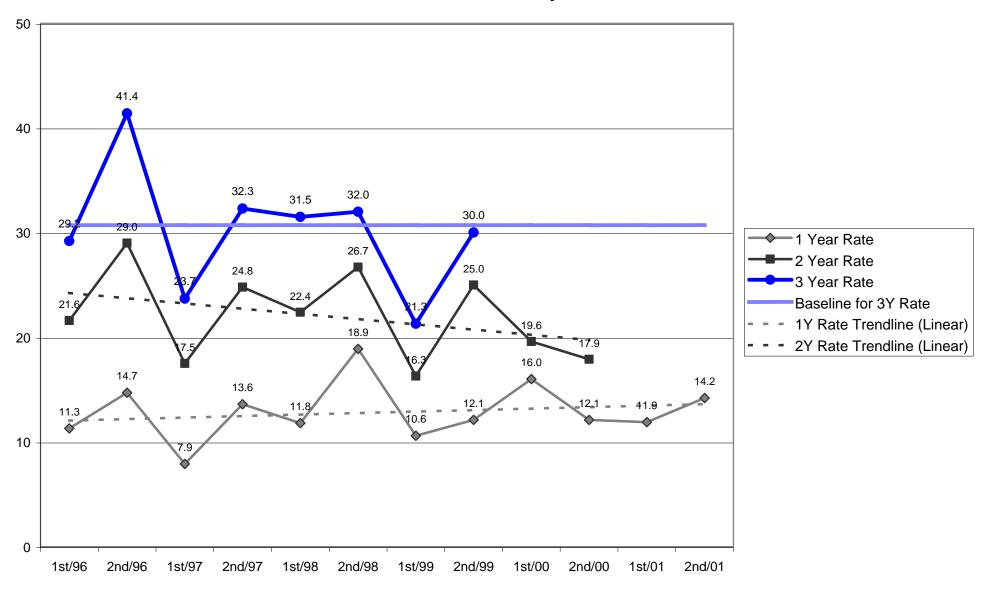


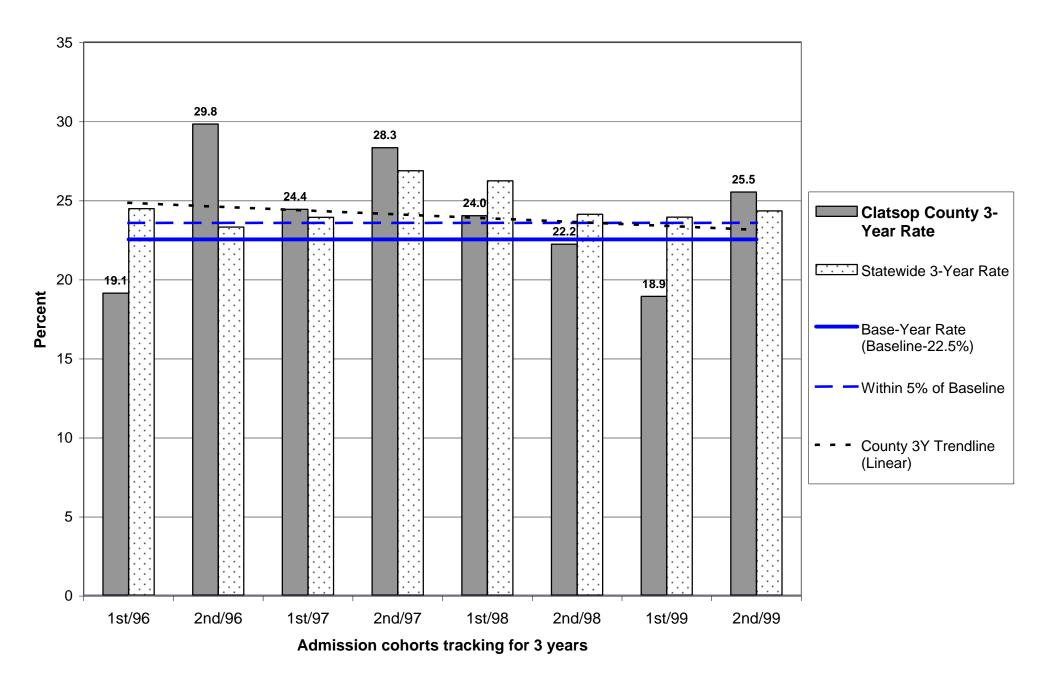
Parole/Post-Prison Supervision Recidivism Rates - 1st Half 2002



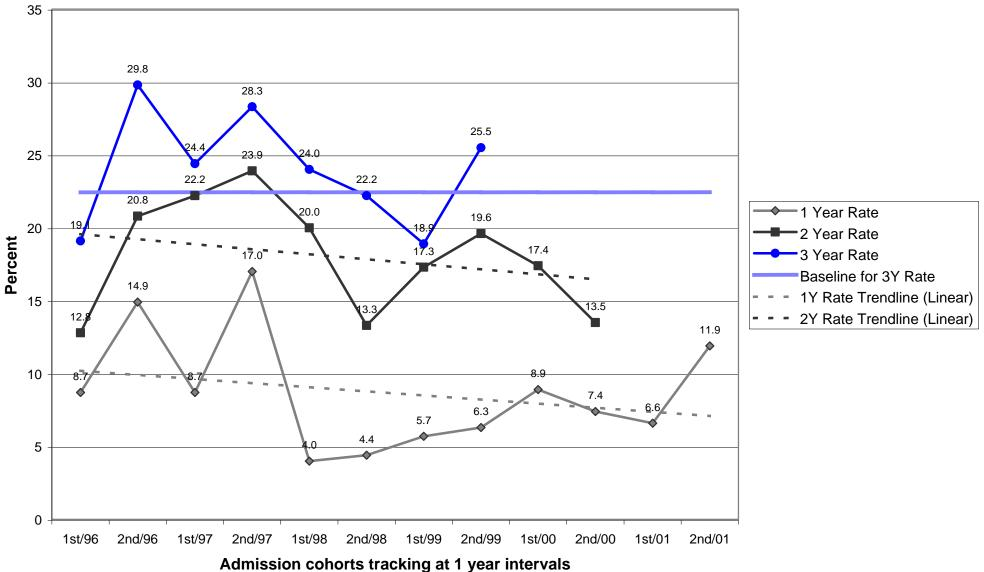
Parole/Post-Prison Supervision Recidivism Rates - 1st Half 2002

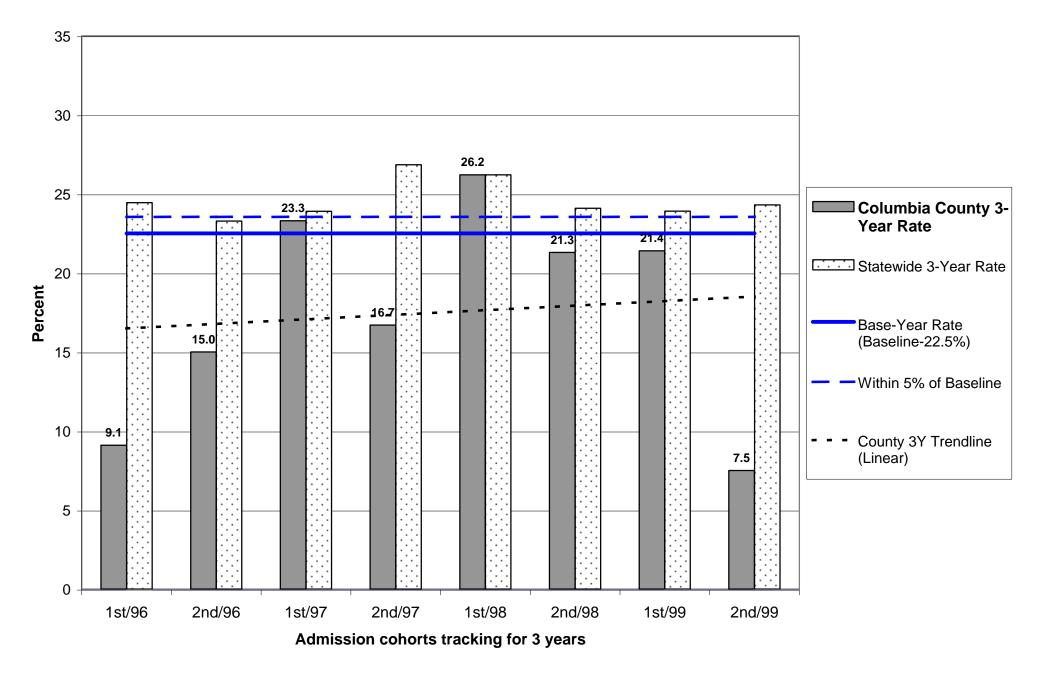
Clackamas County



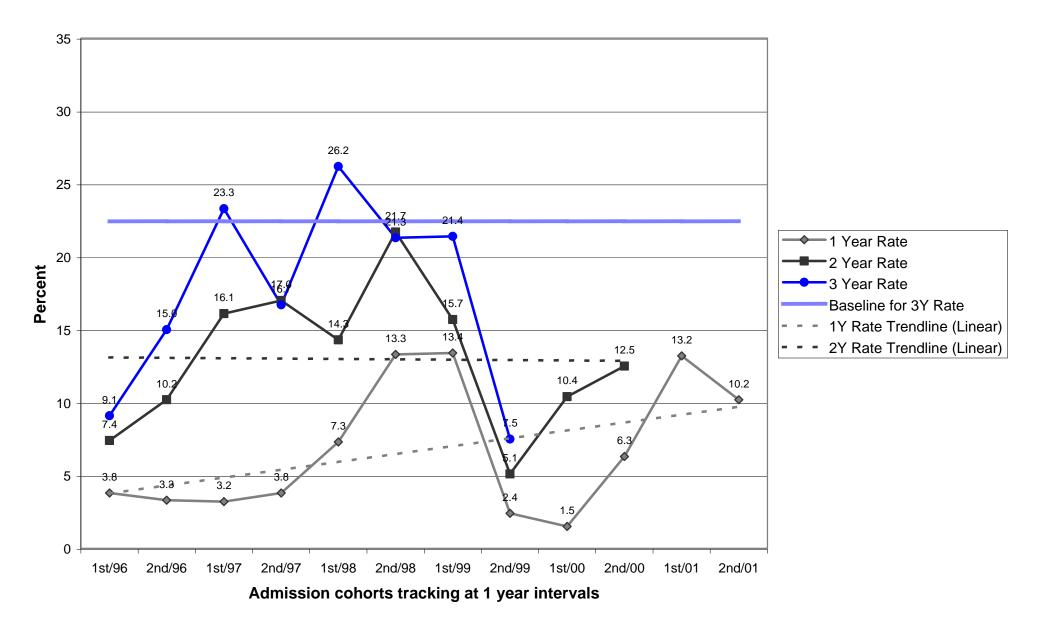


Clatsop County

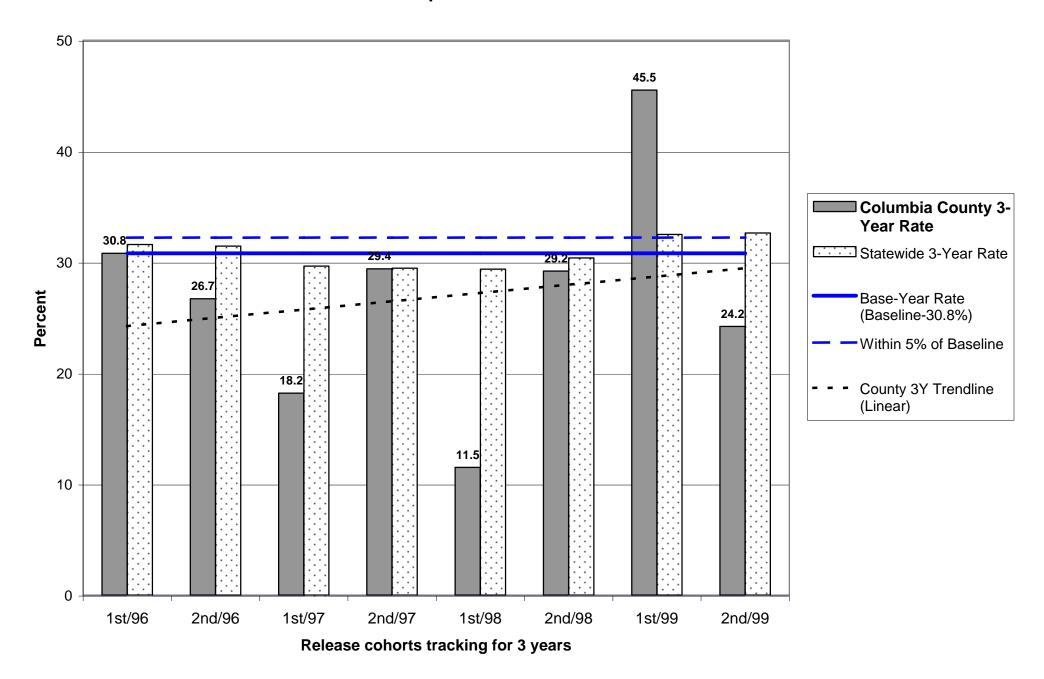




Columbia County

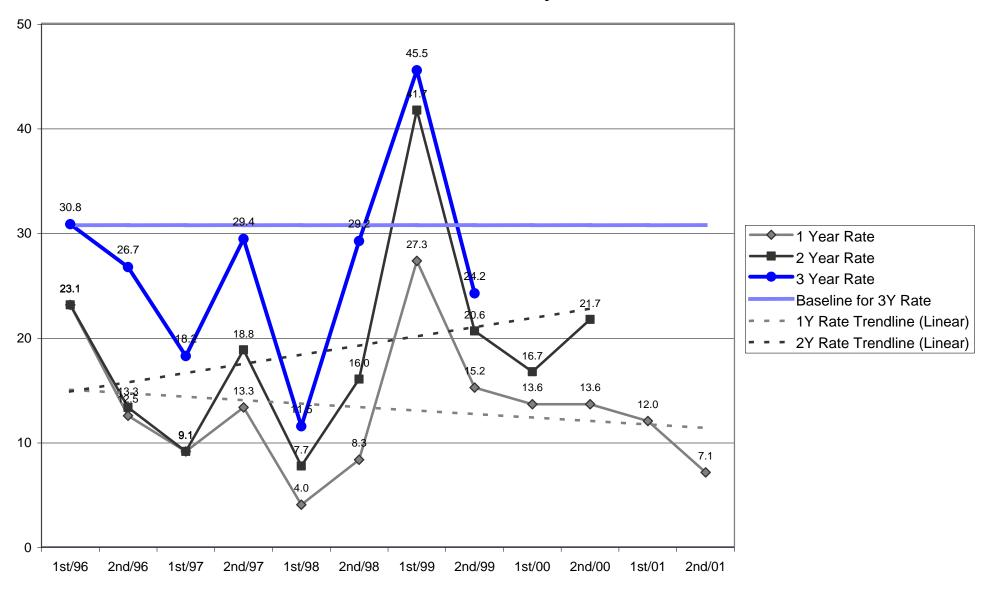


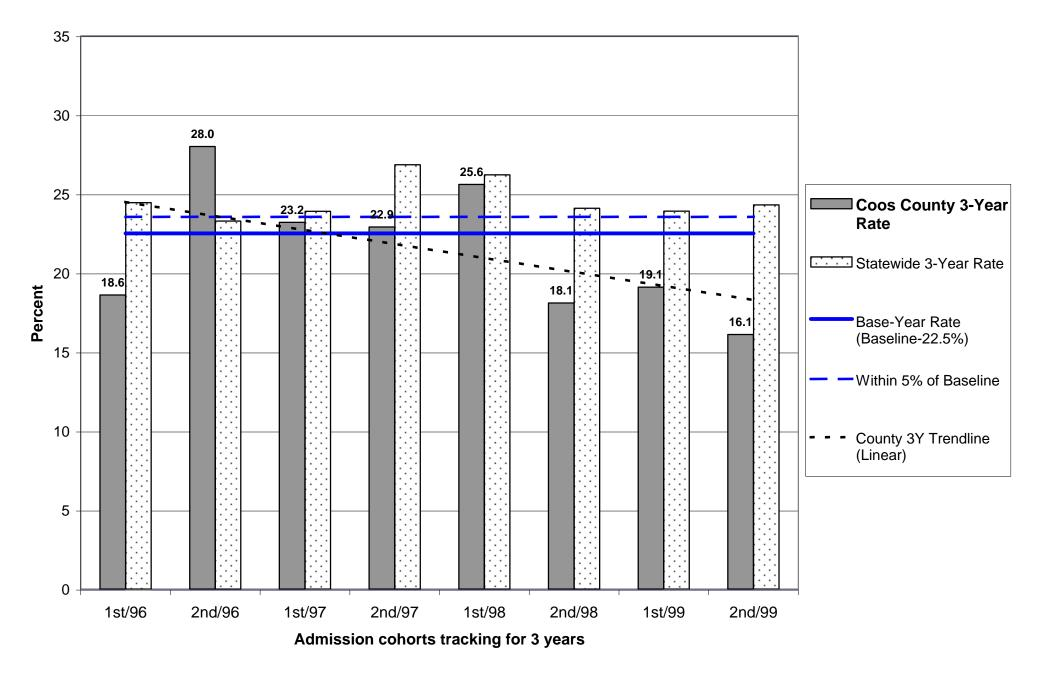
Parole/Post-Prison Supervision Recidivism Rates - 1st Half 2002



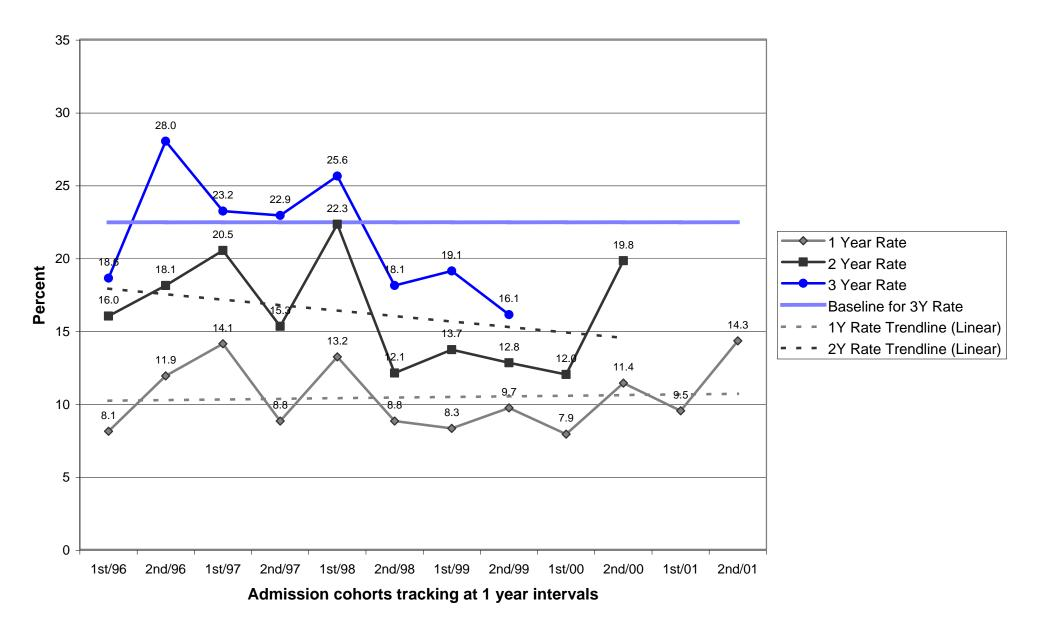
Parole/Post-Prison Supervision Recidivism Rates - 1st Half 2002

Columbia County

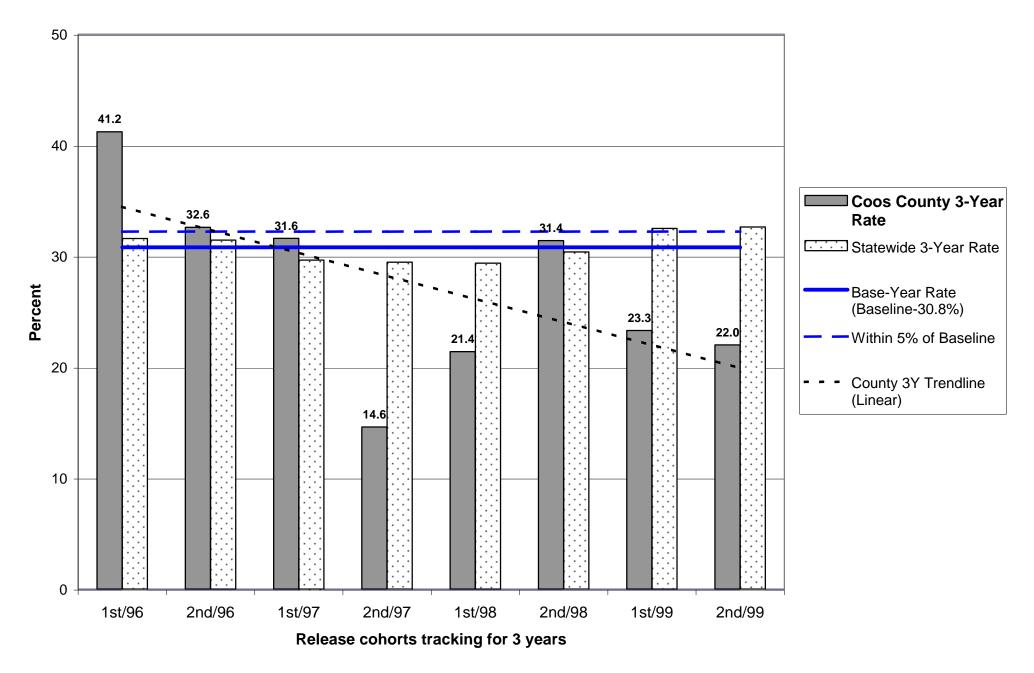




Coos County

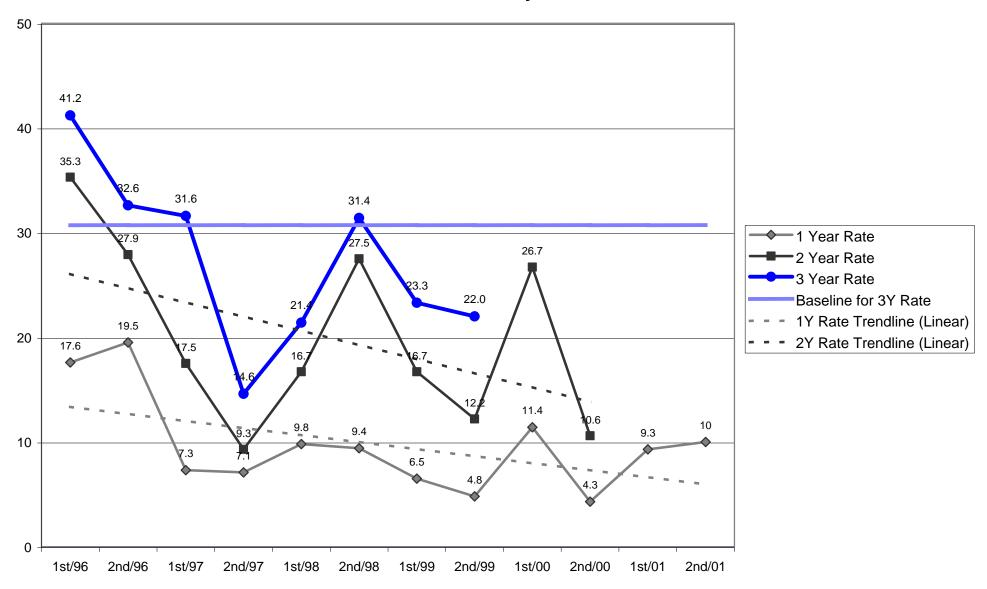


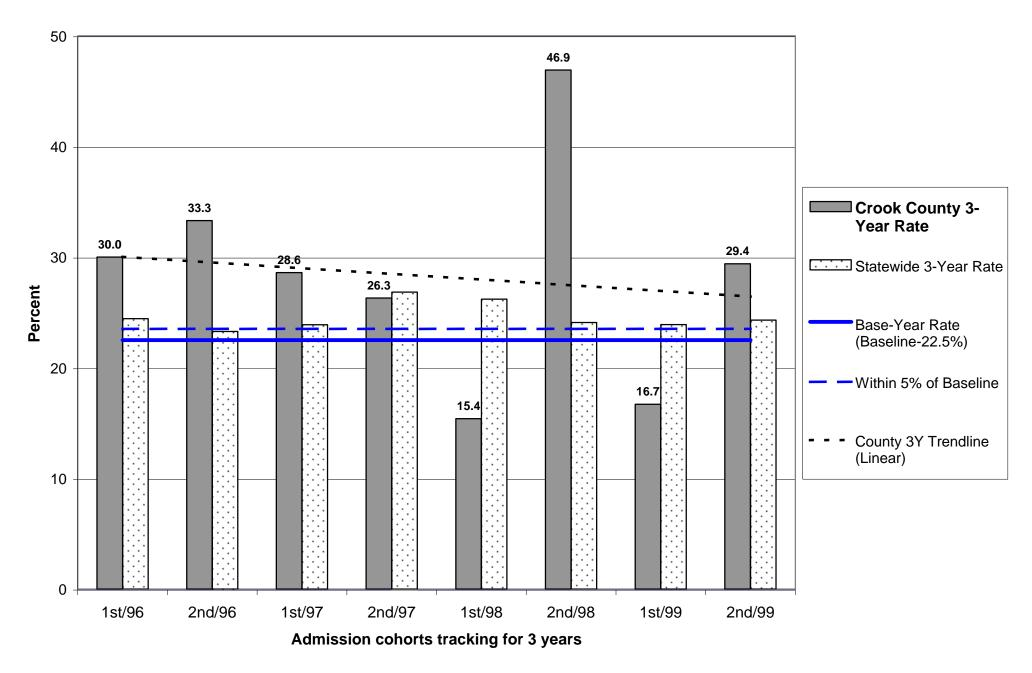
Parole/Post-Prison Supervision Recidivism Rates - 1st Half 2002



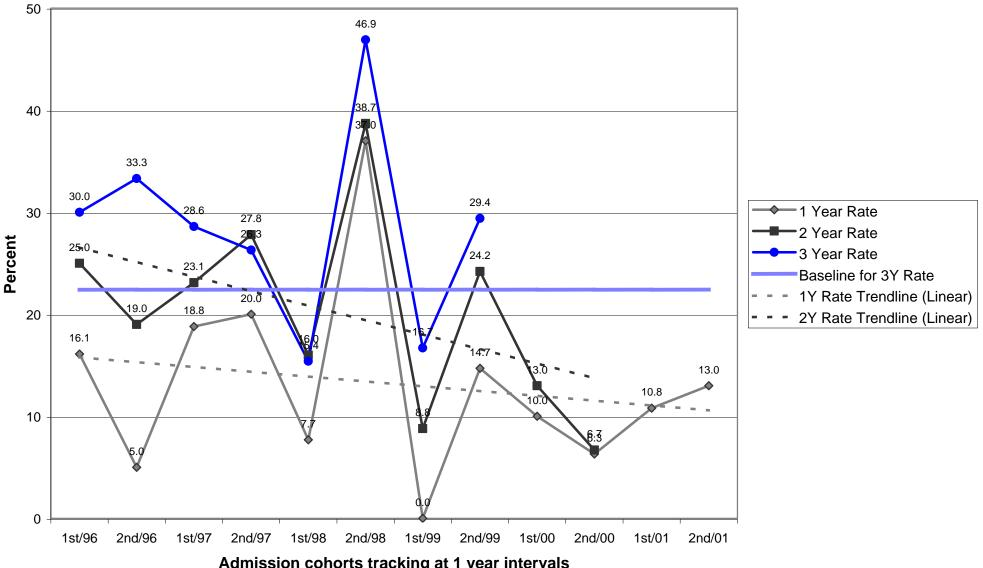
Parole/Post-Prison Supervision Recidivism Rates - 1st Half 2002

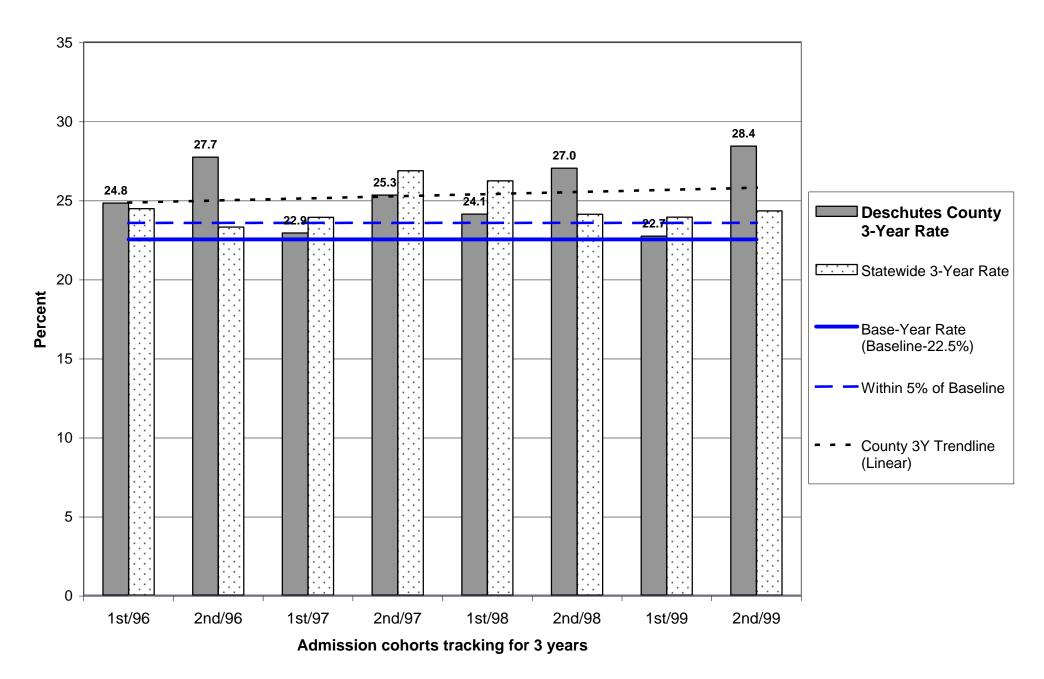
Coos County



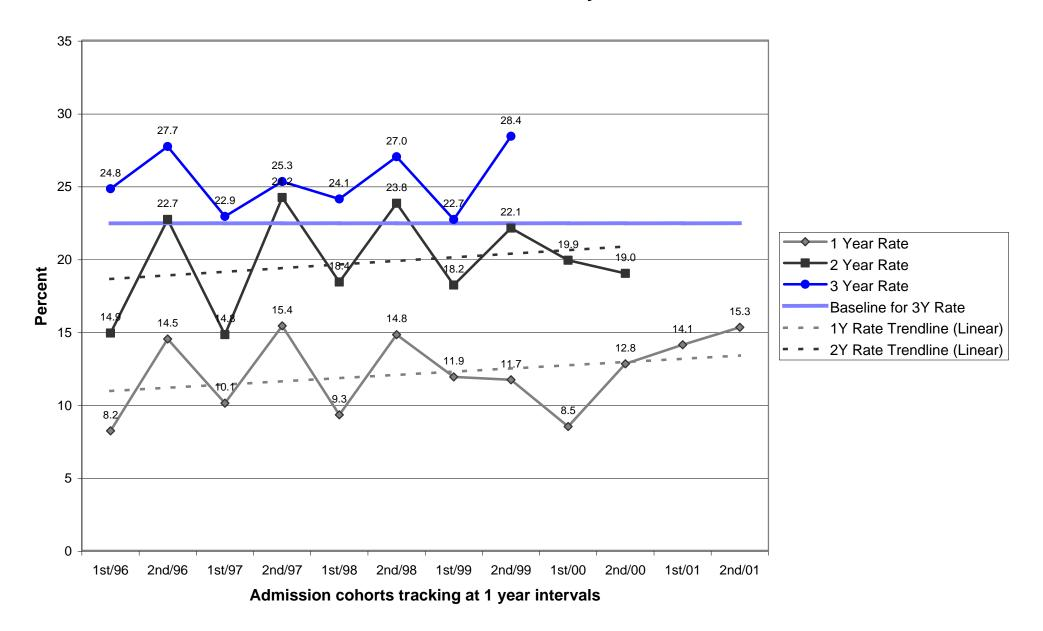


Crook County

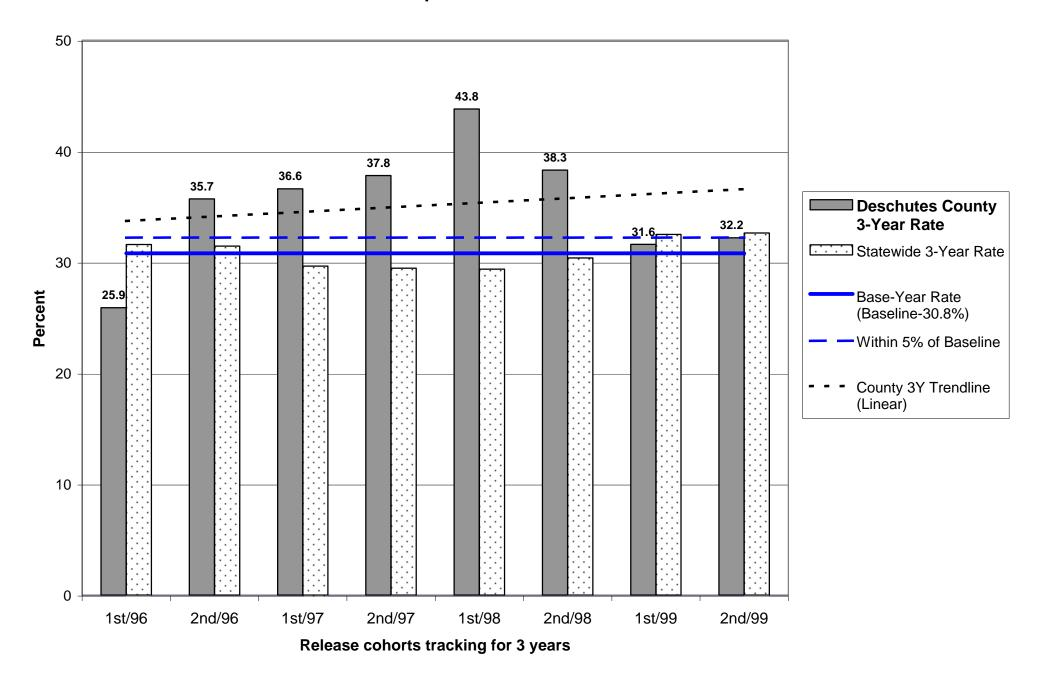




Deschutes County

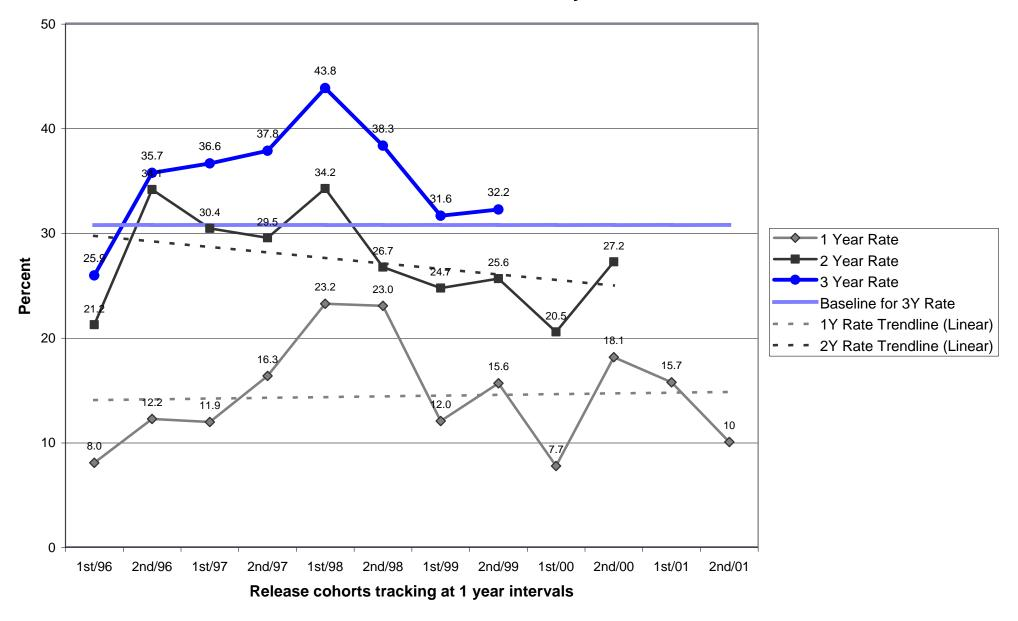


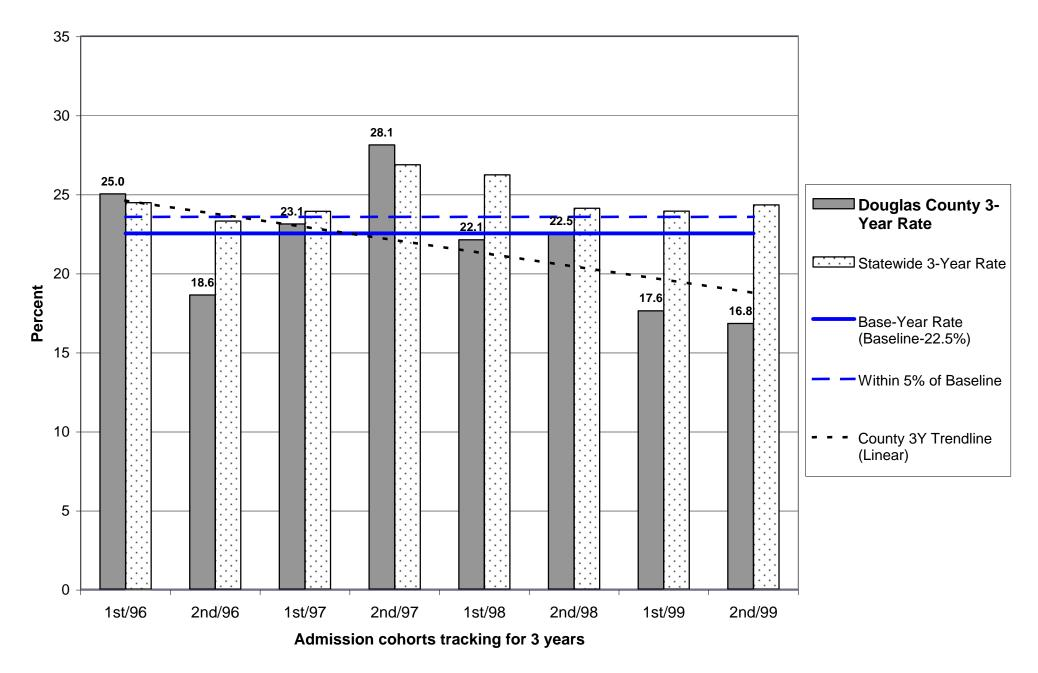
Parole/Post-Prison Supervision Recidivism Rates - 2nd Half 2002



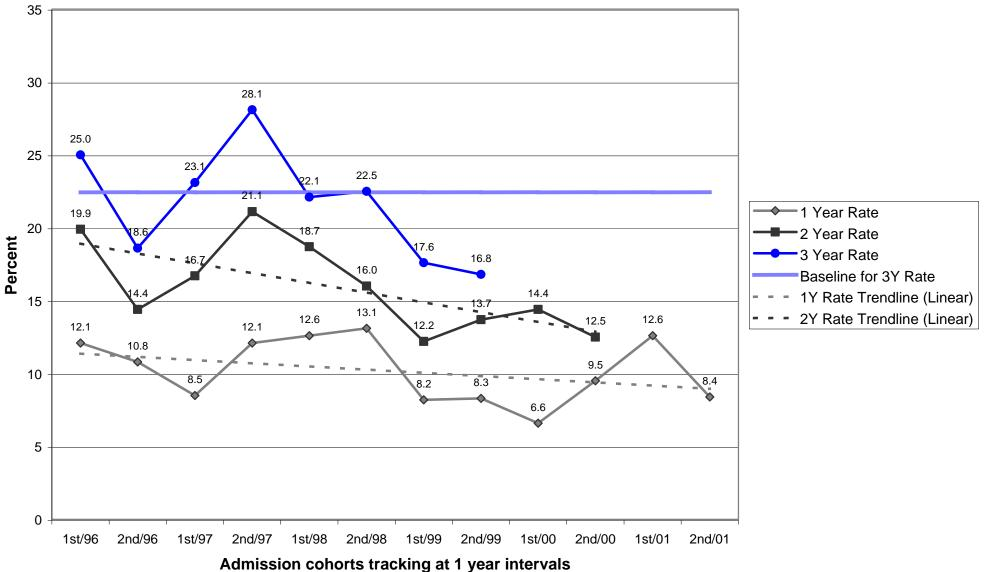
Parole/Post-Prison Supervision Recidivism Rates - 2nd Half 2002

Deschutes County

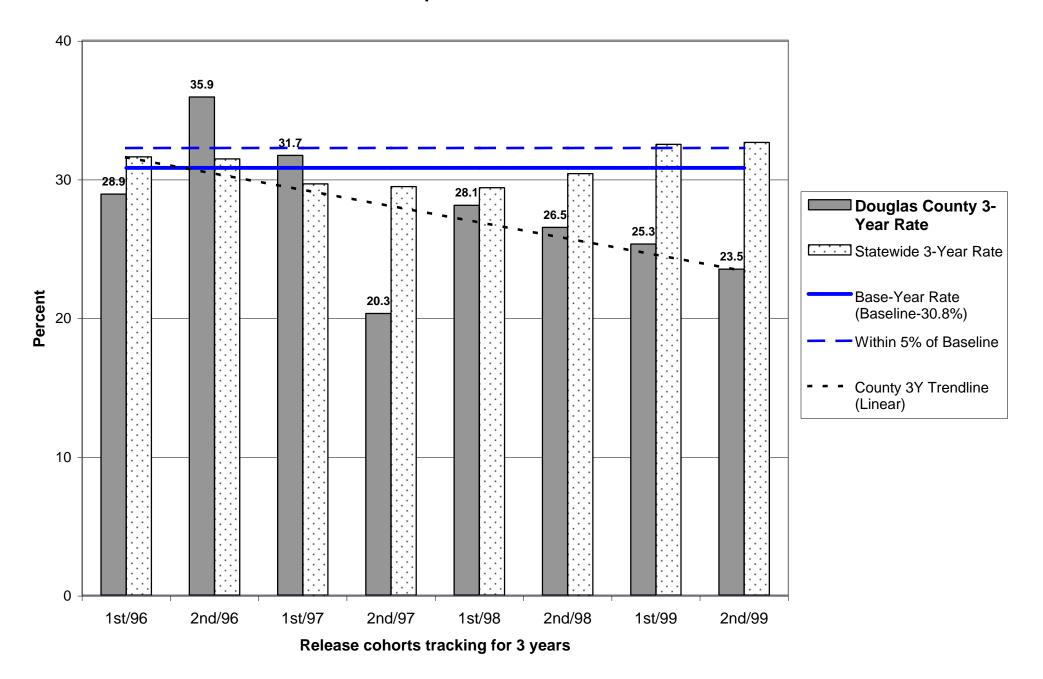




Douglas County

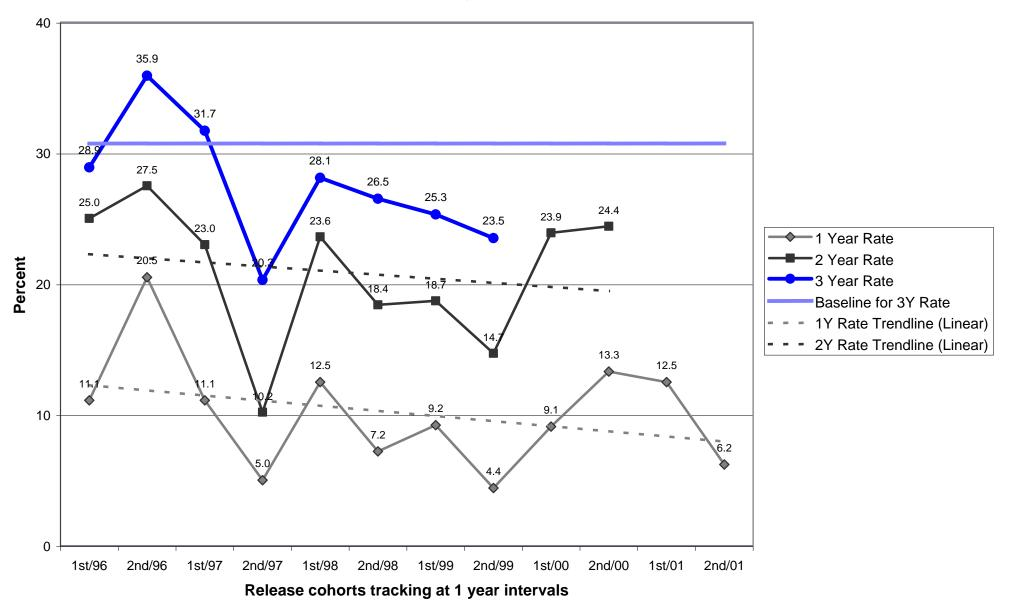


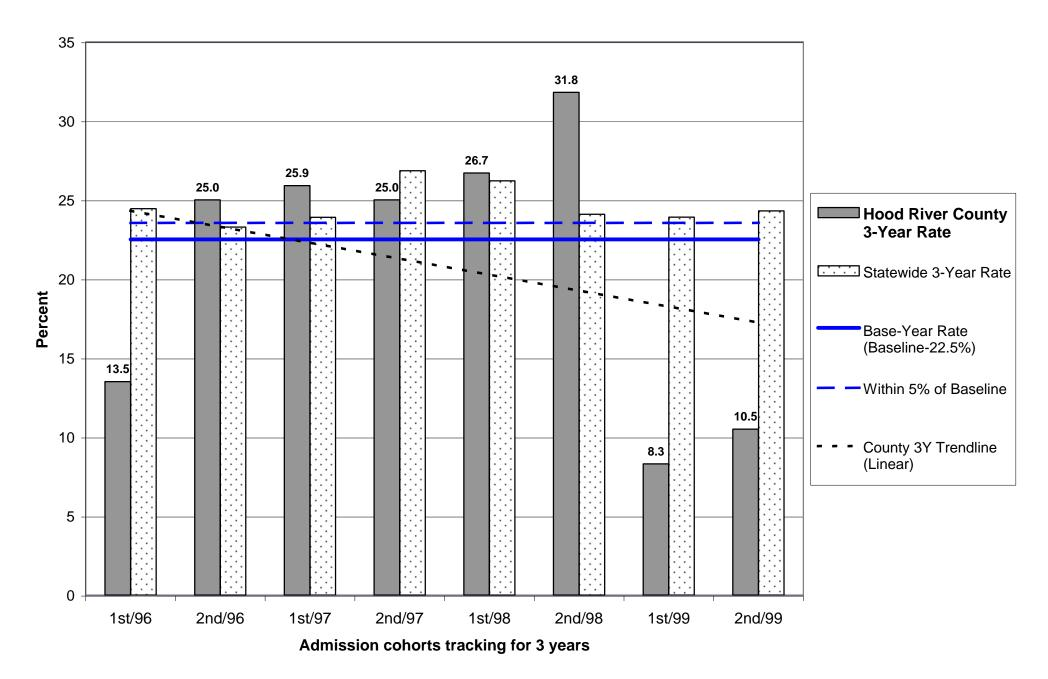
Parole/Post-Prison Supervision Recidivism Rates - 2nd Half 2002



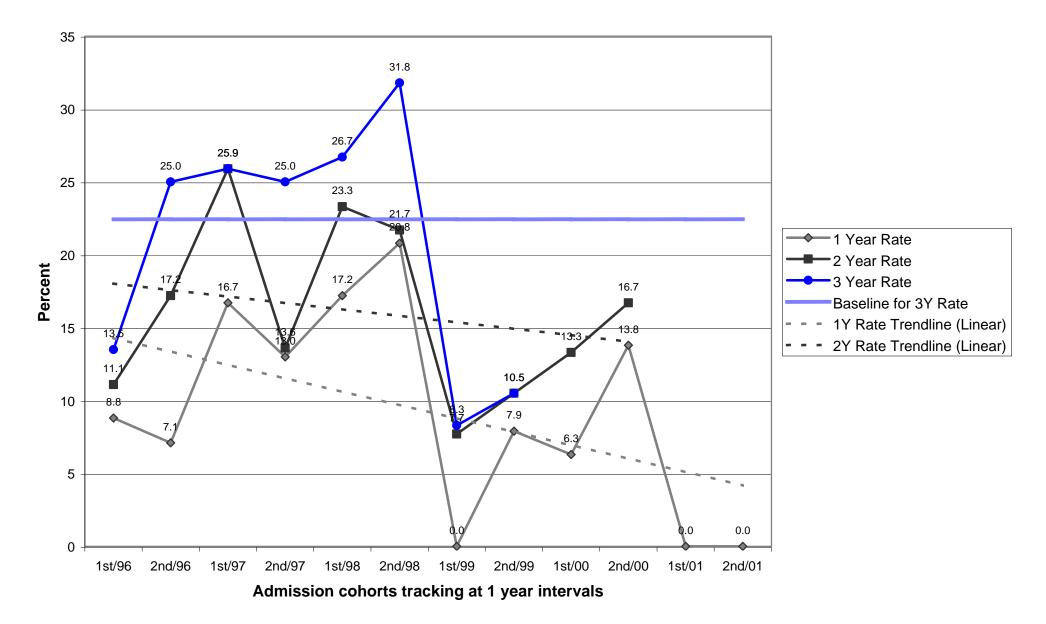
Parole/Post-Prison Supervision Recidivism Rates - 2nd Half 2002

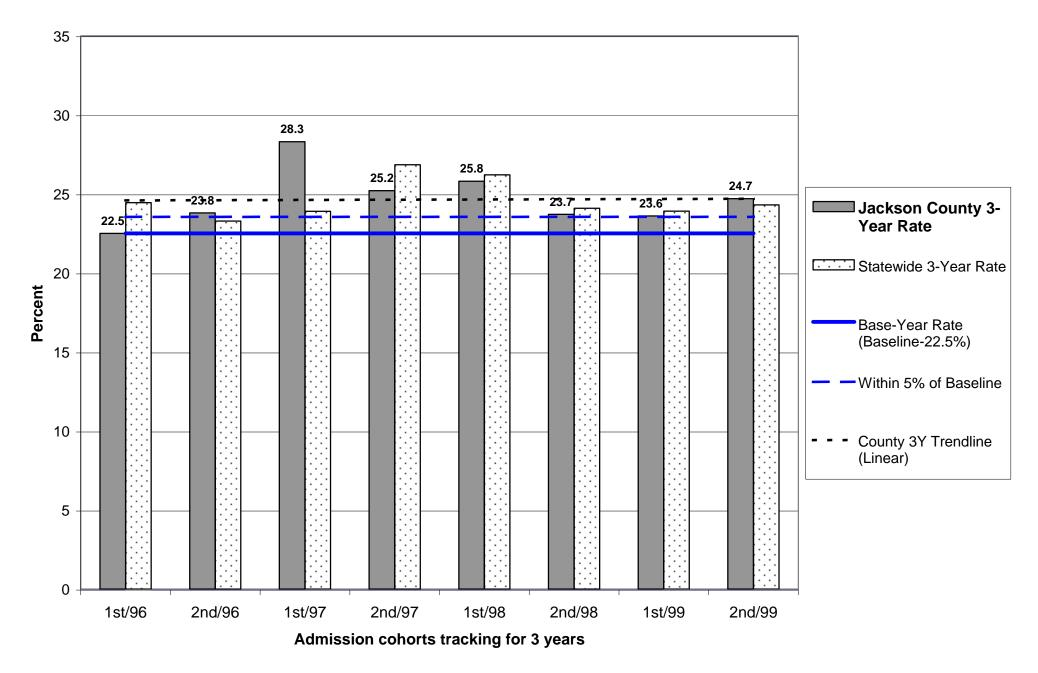
Douglas County



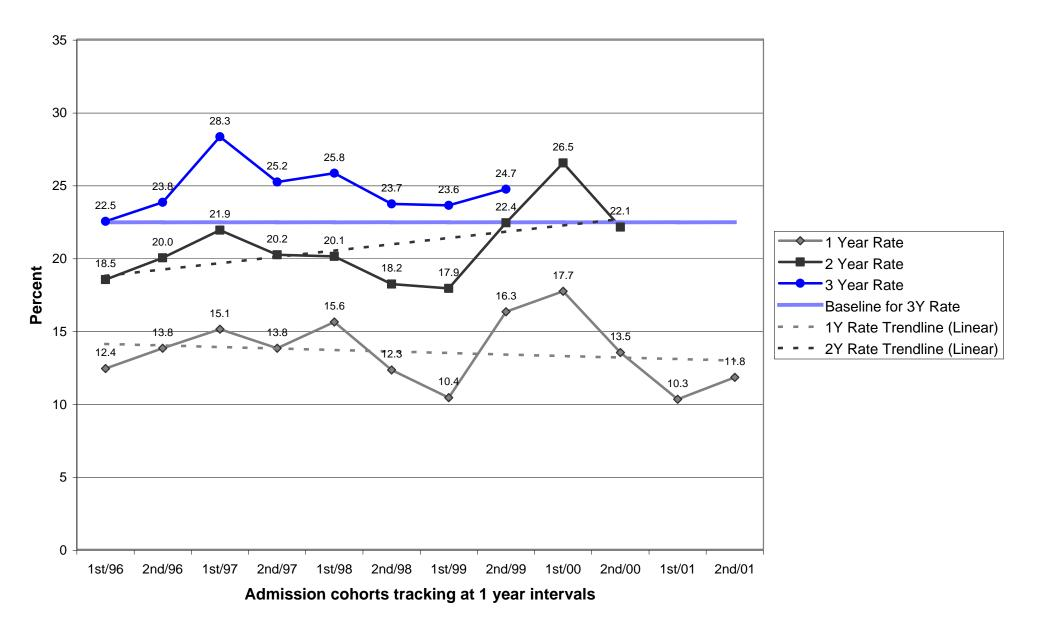


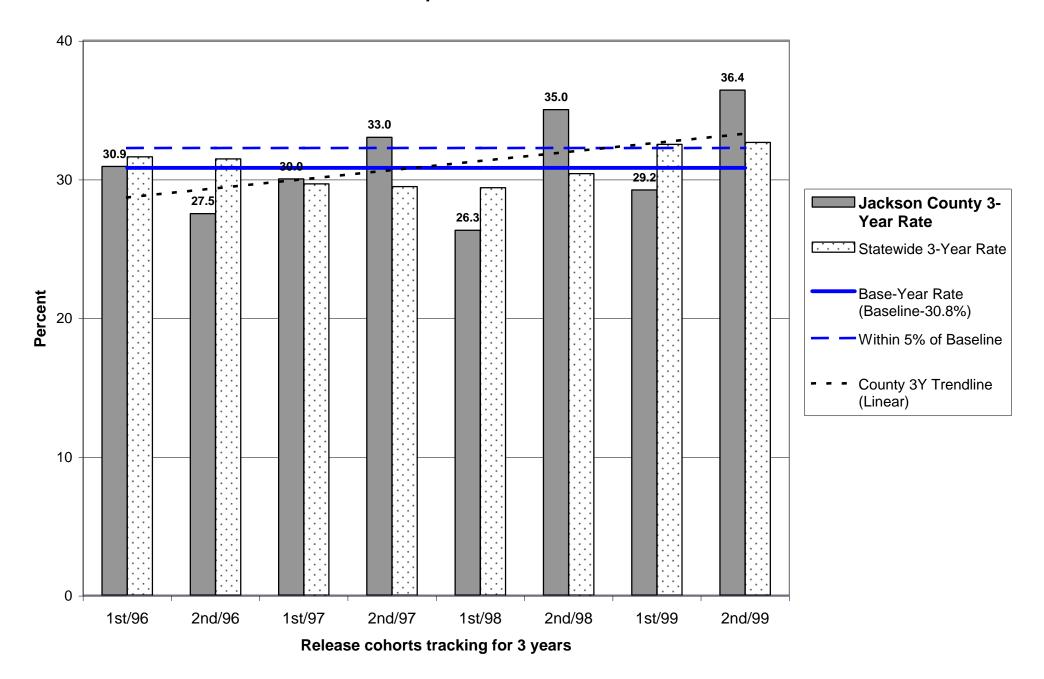
Hood River County



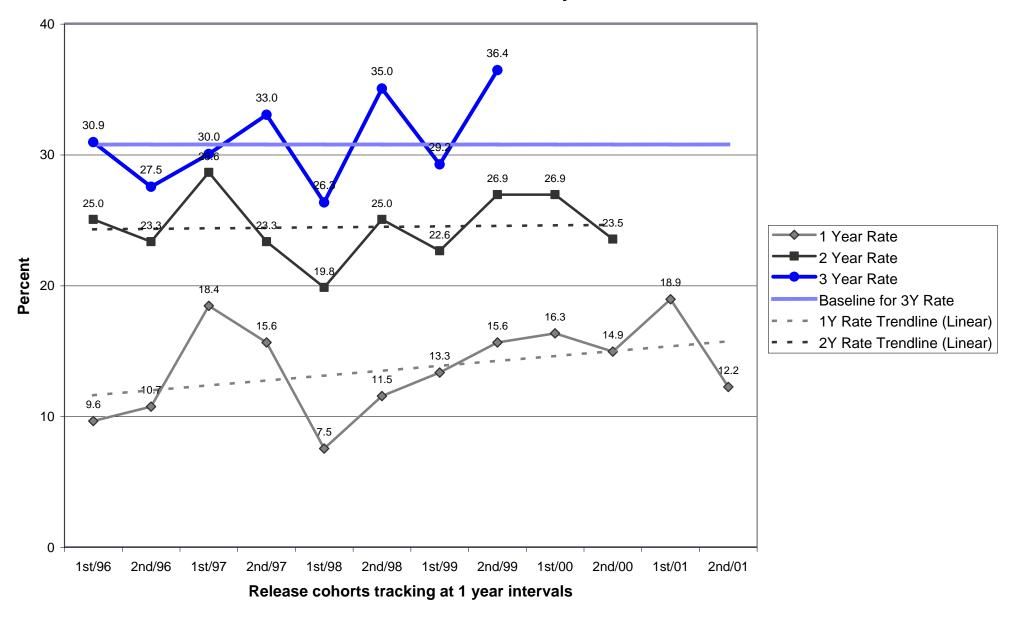


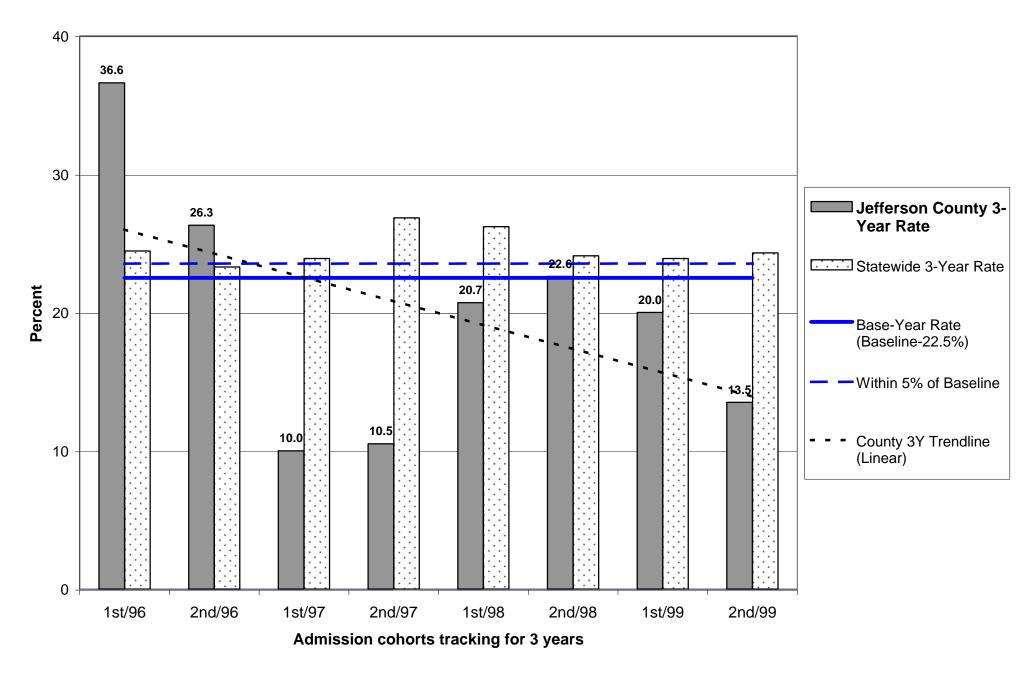
Jackson County



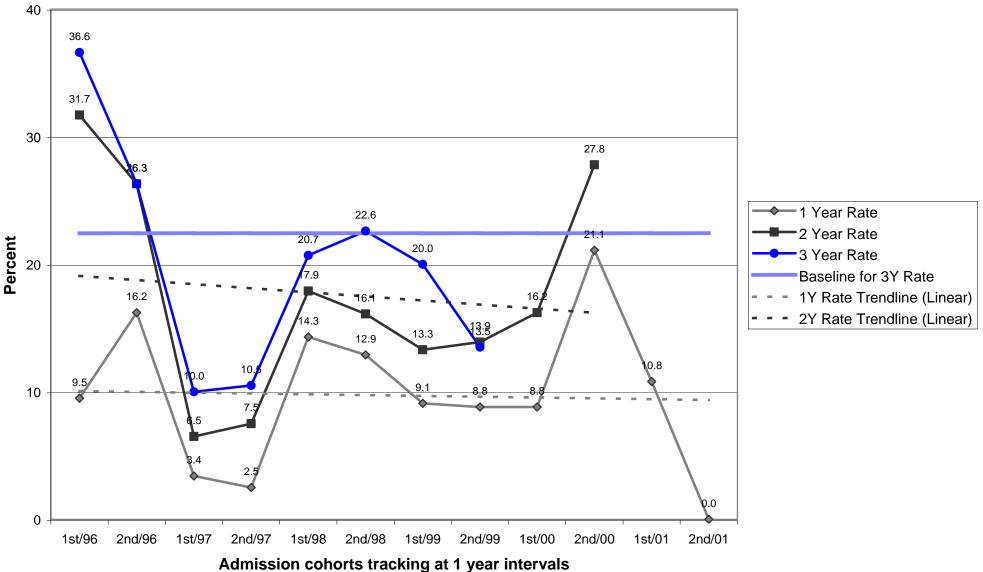


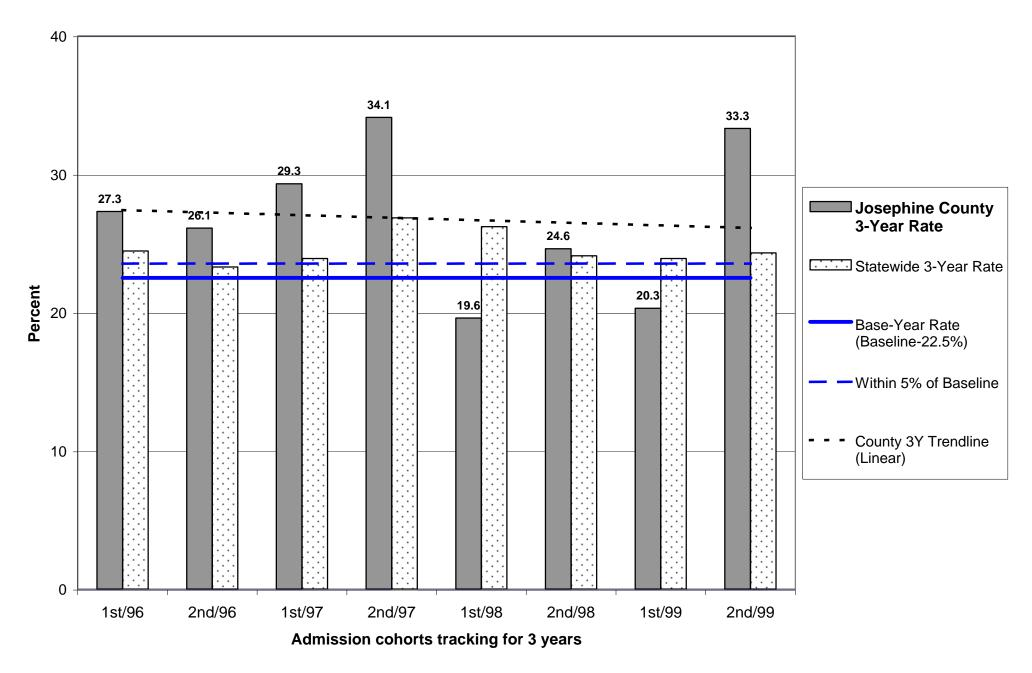
Jackson County



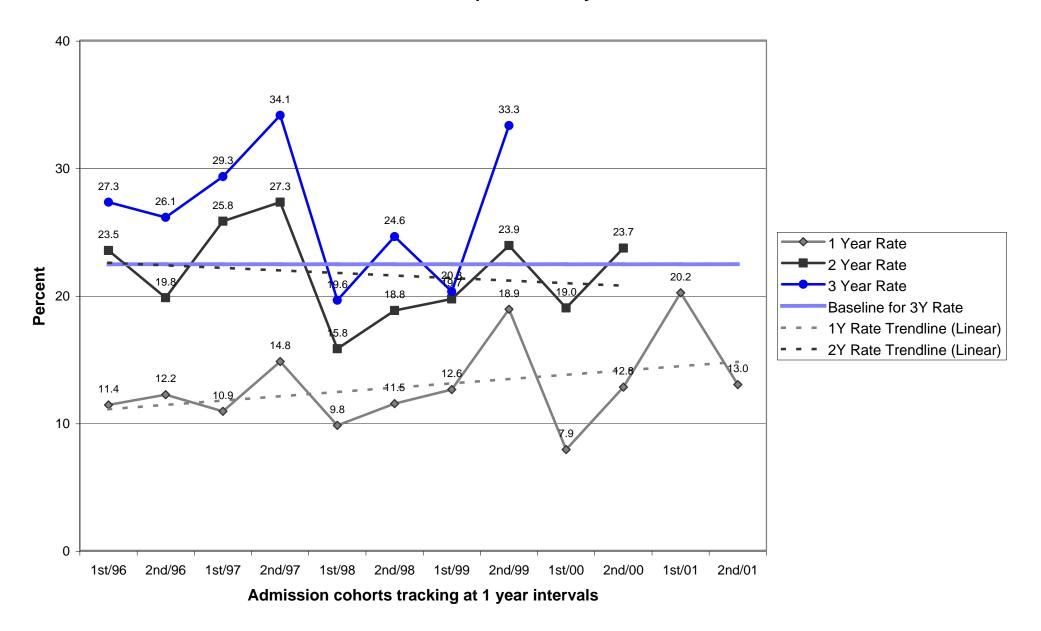


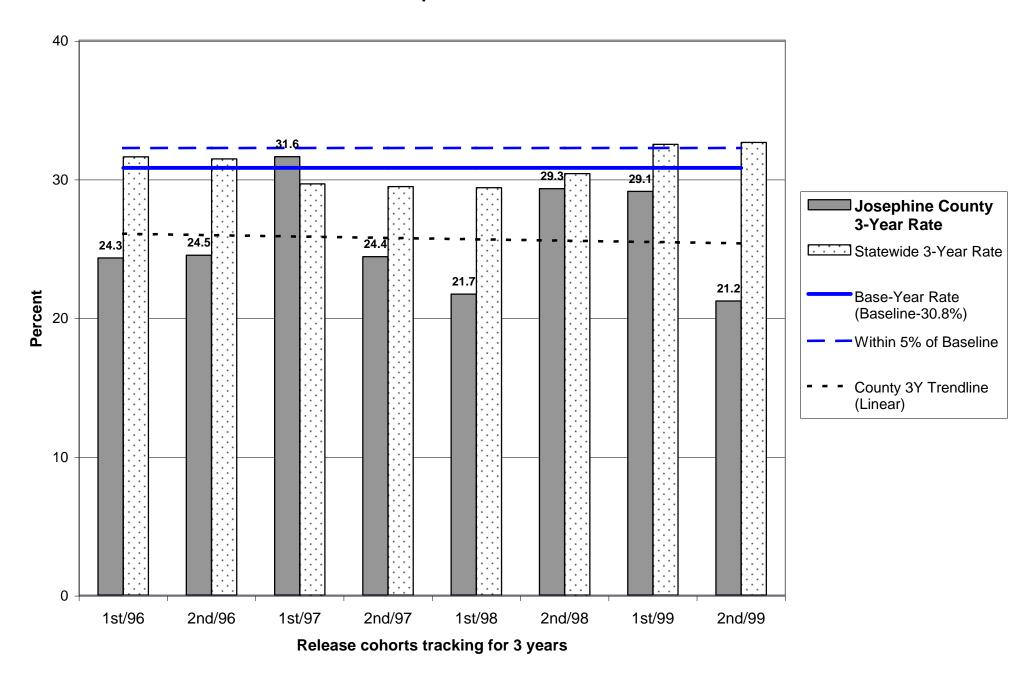
Jefferson County



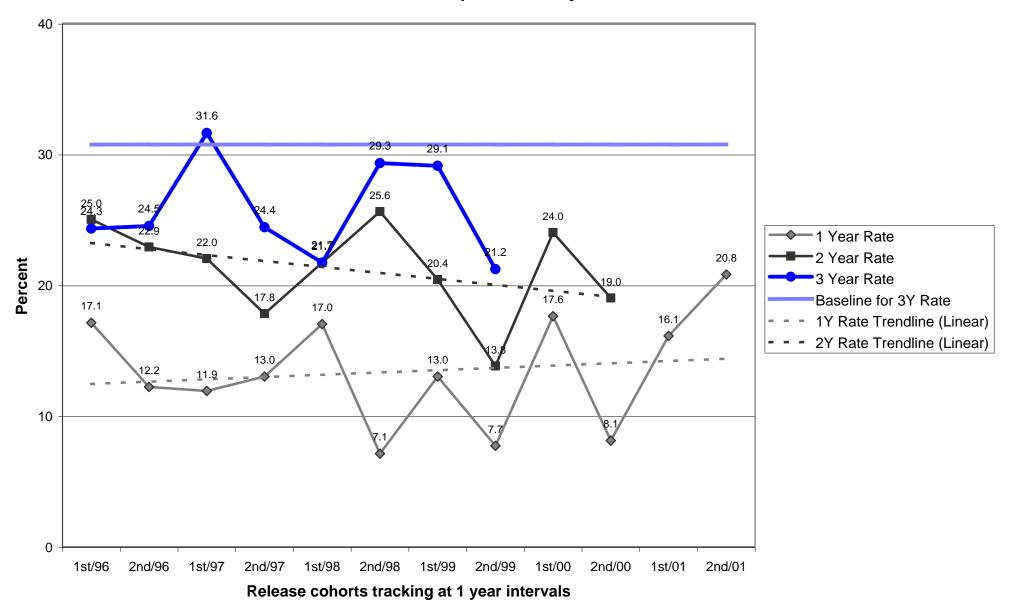


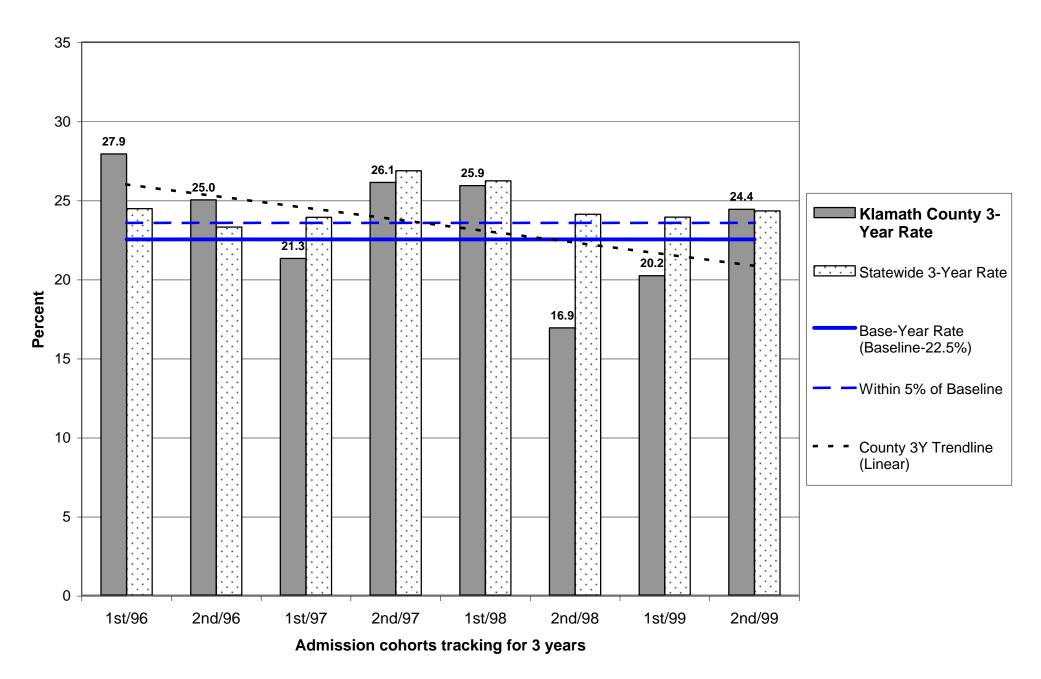
Josephine County



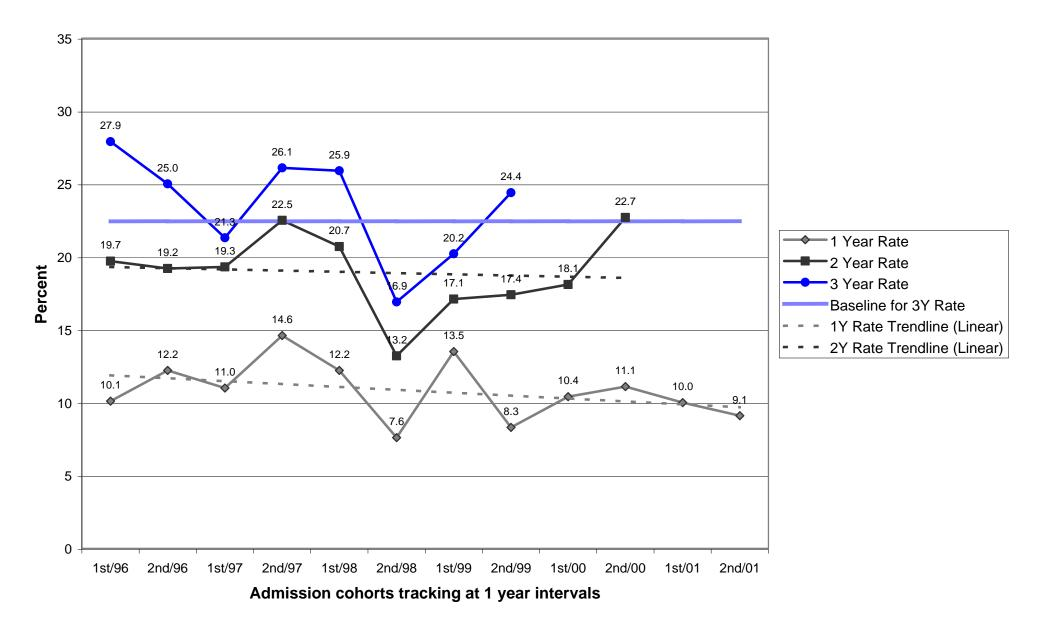


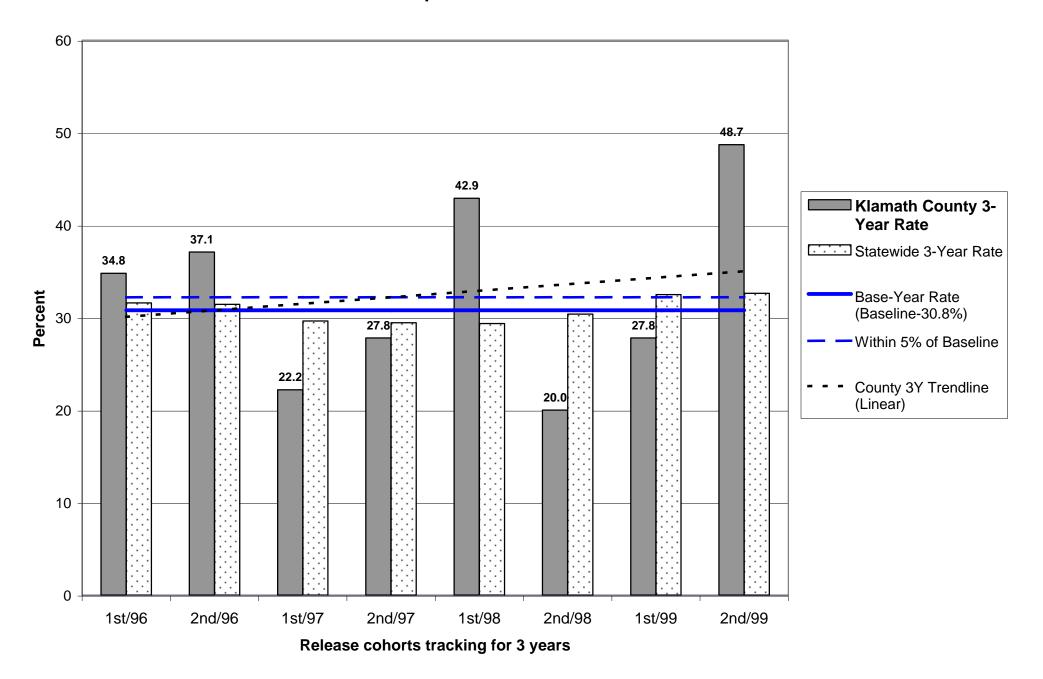
Josephine County



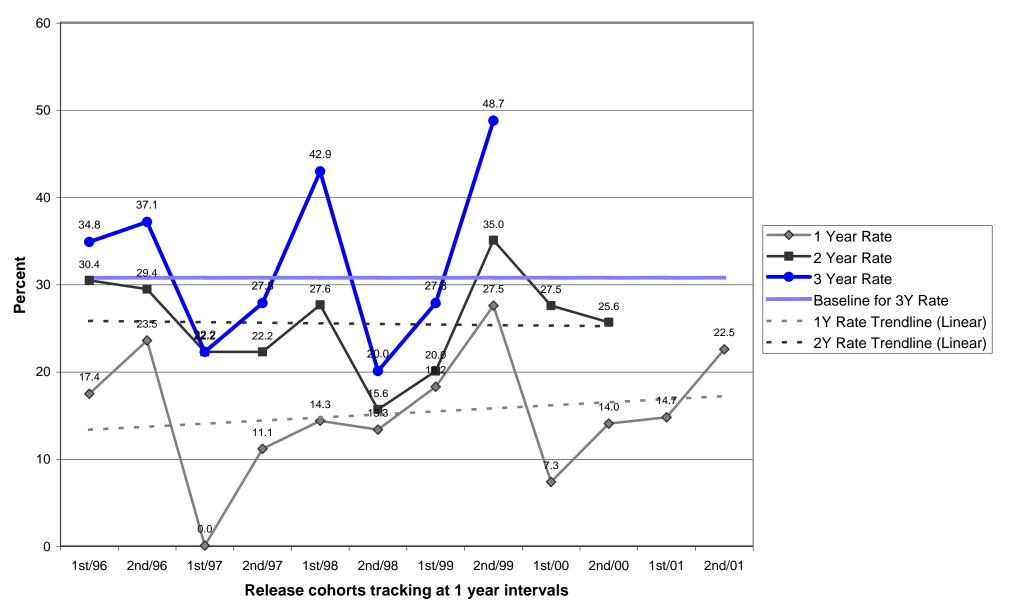


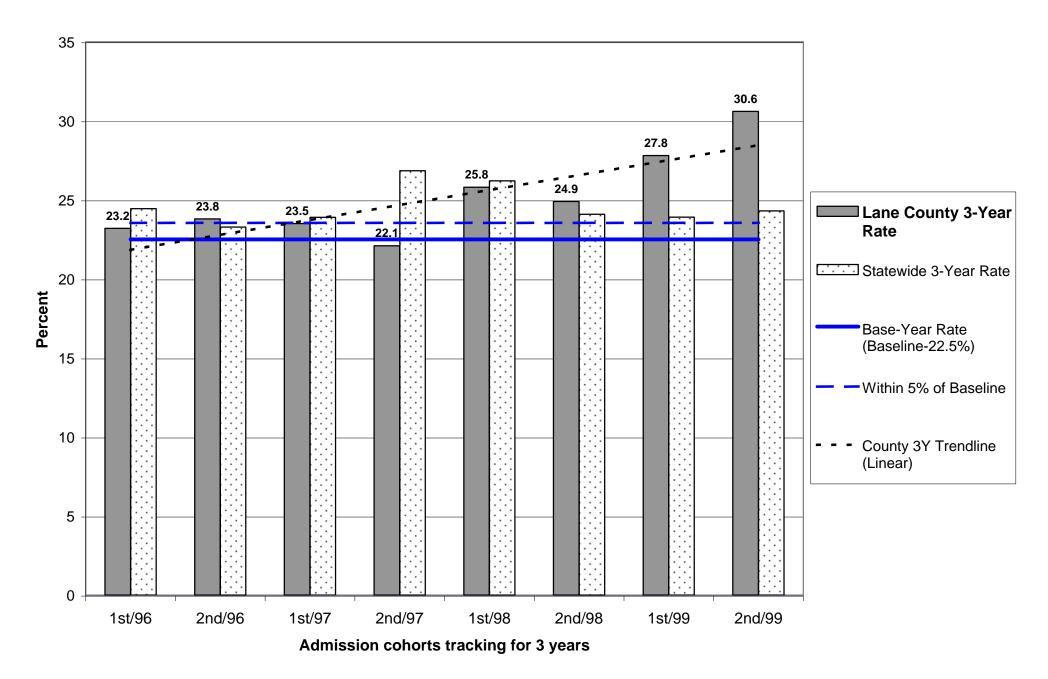
Klamath County



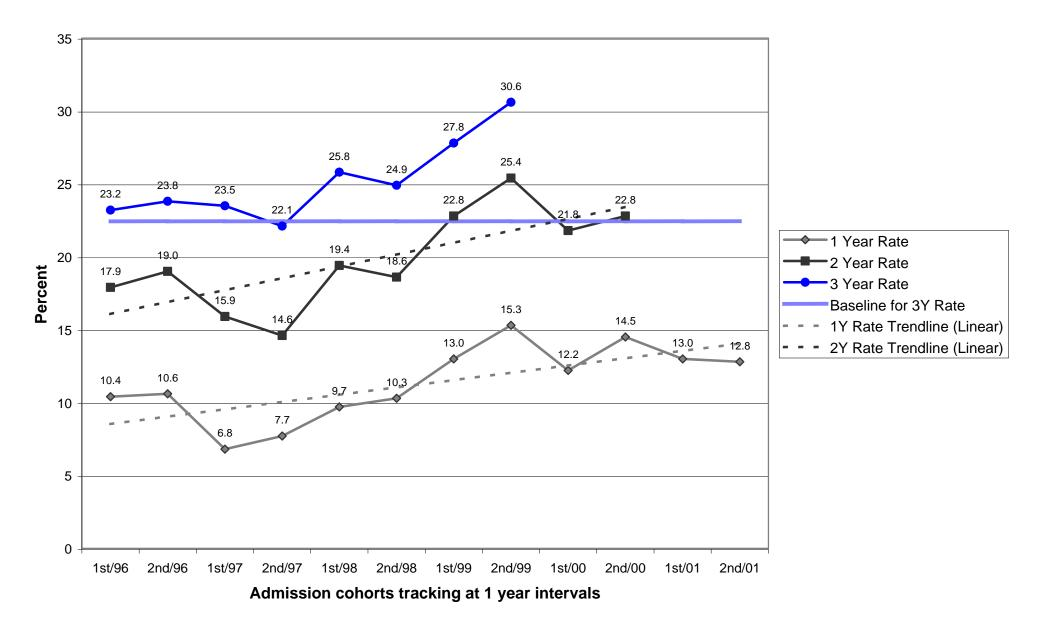


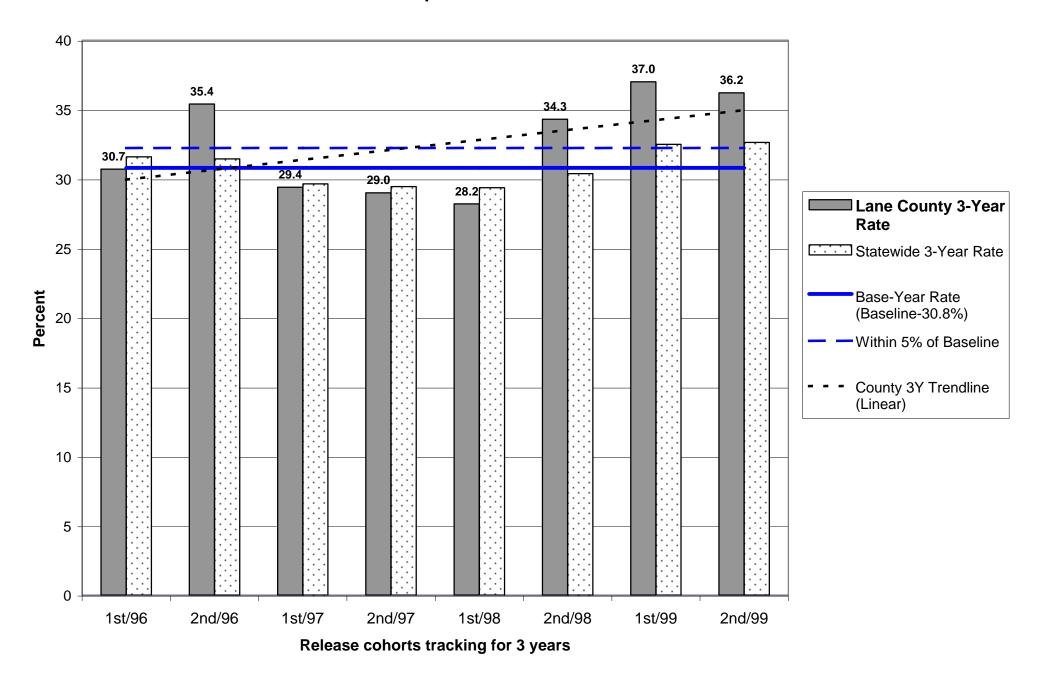
Klamath County



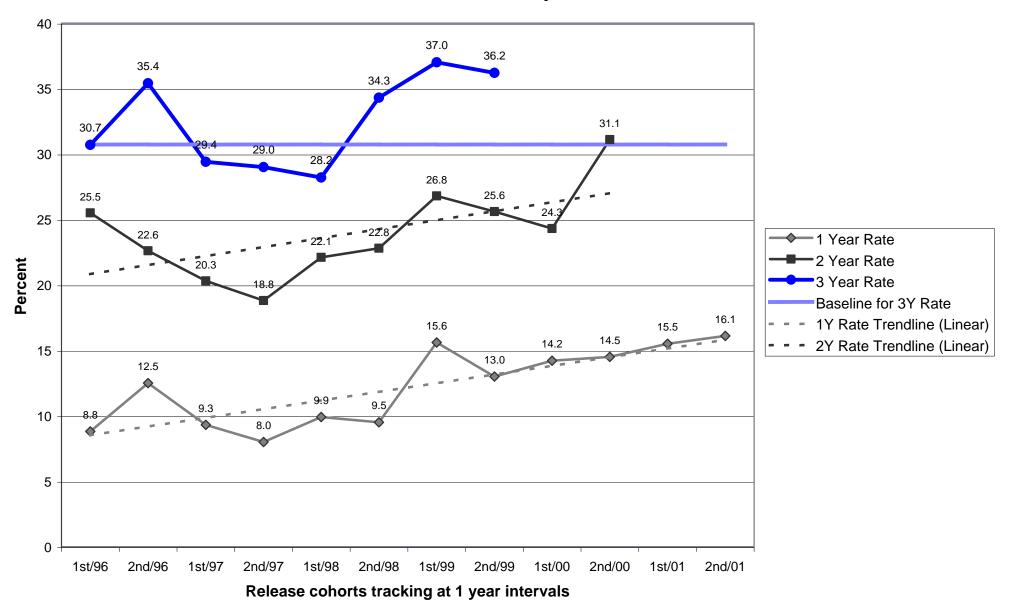


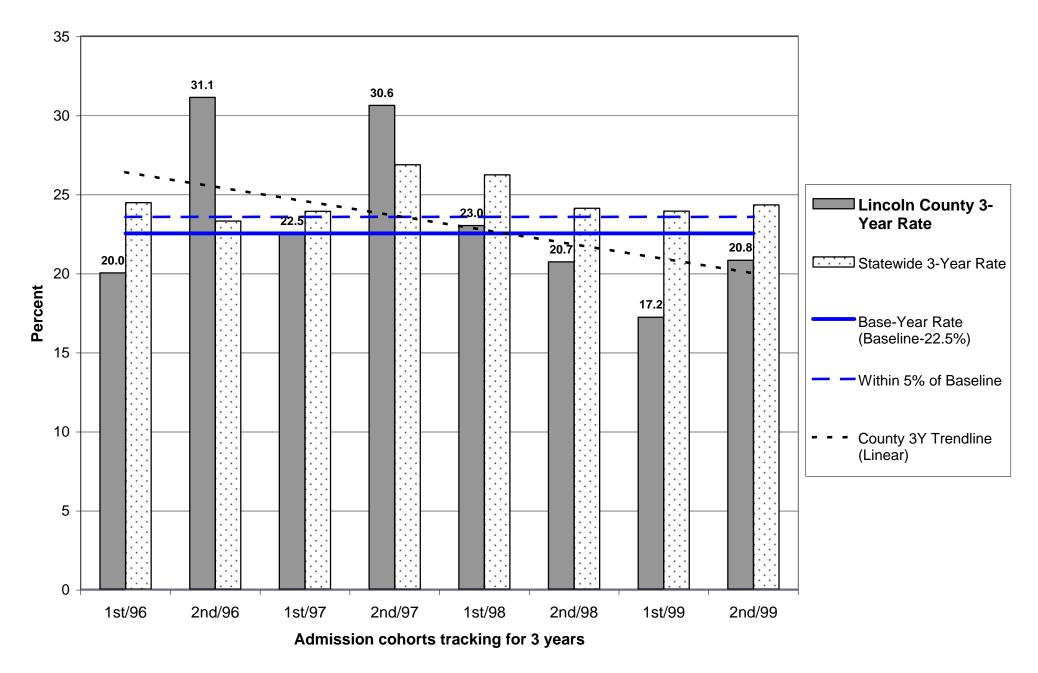
Lane County



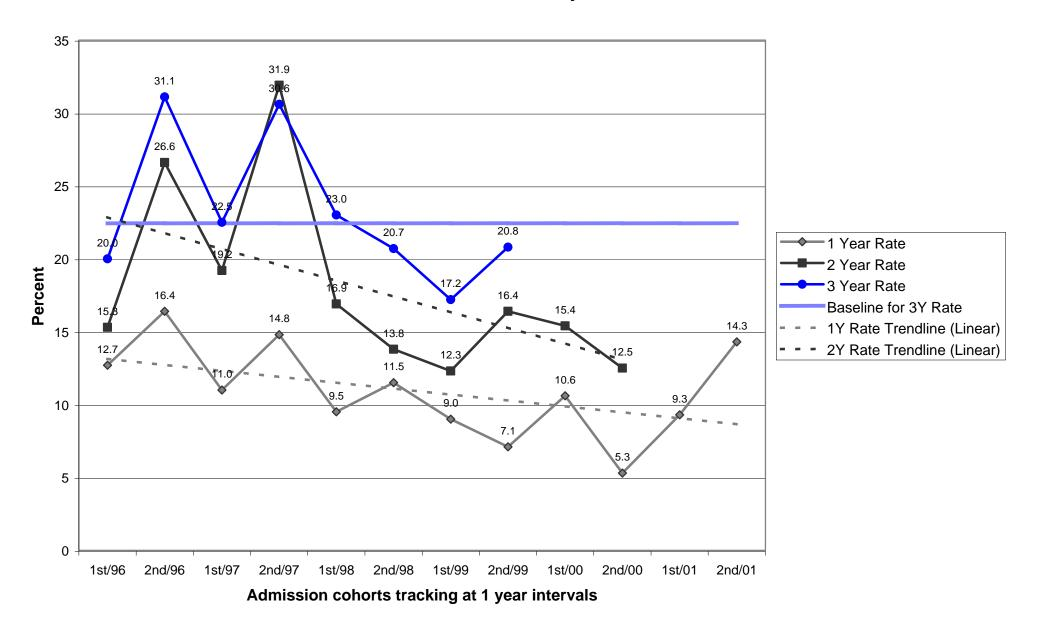


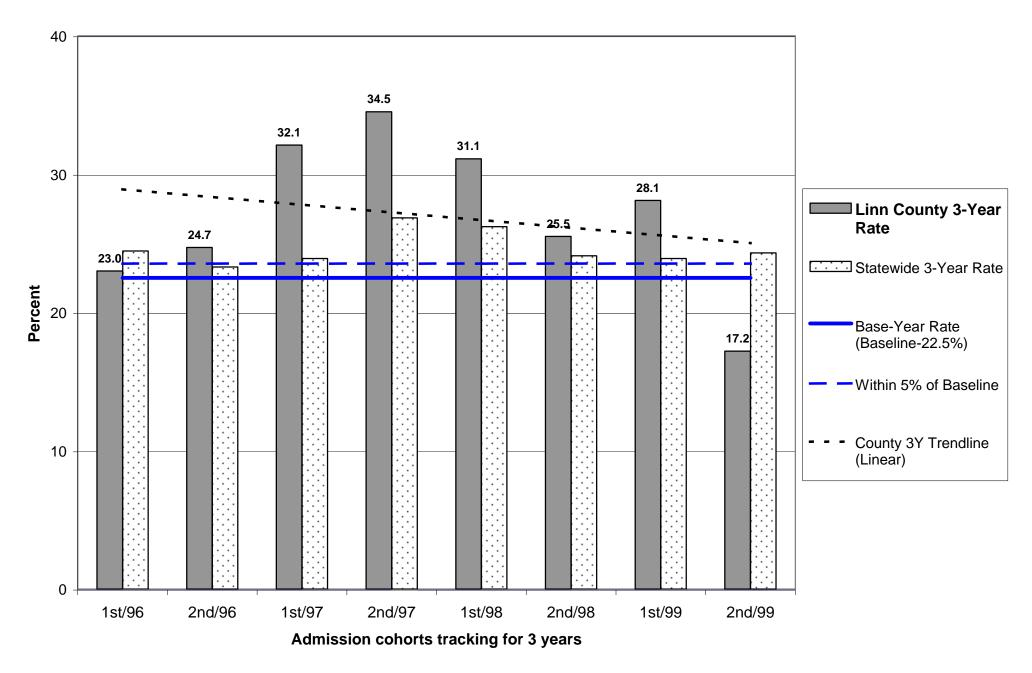
Lane County



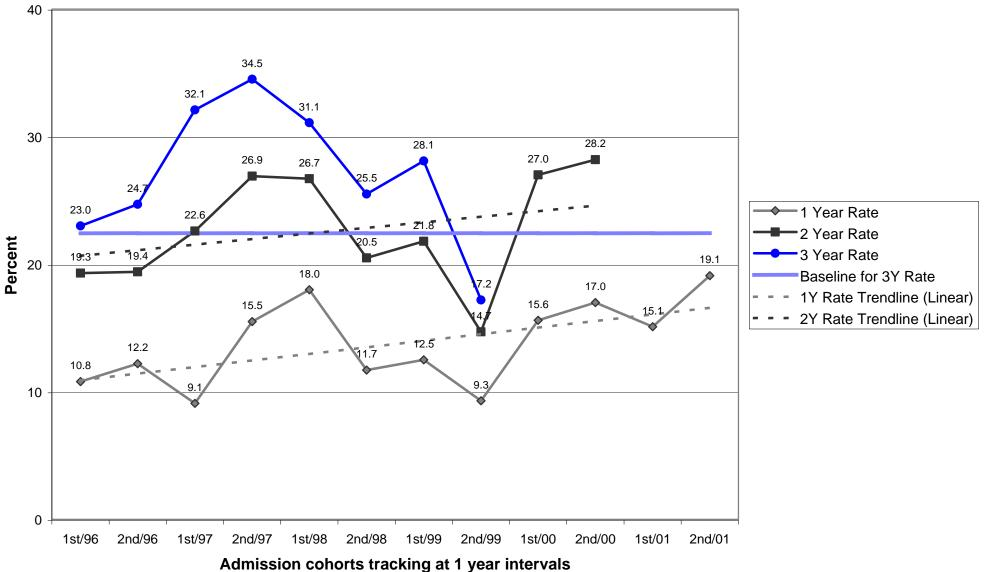


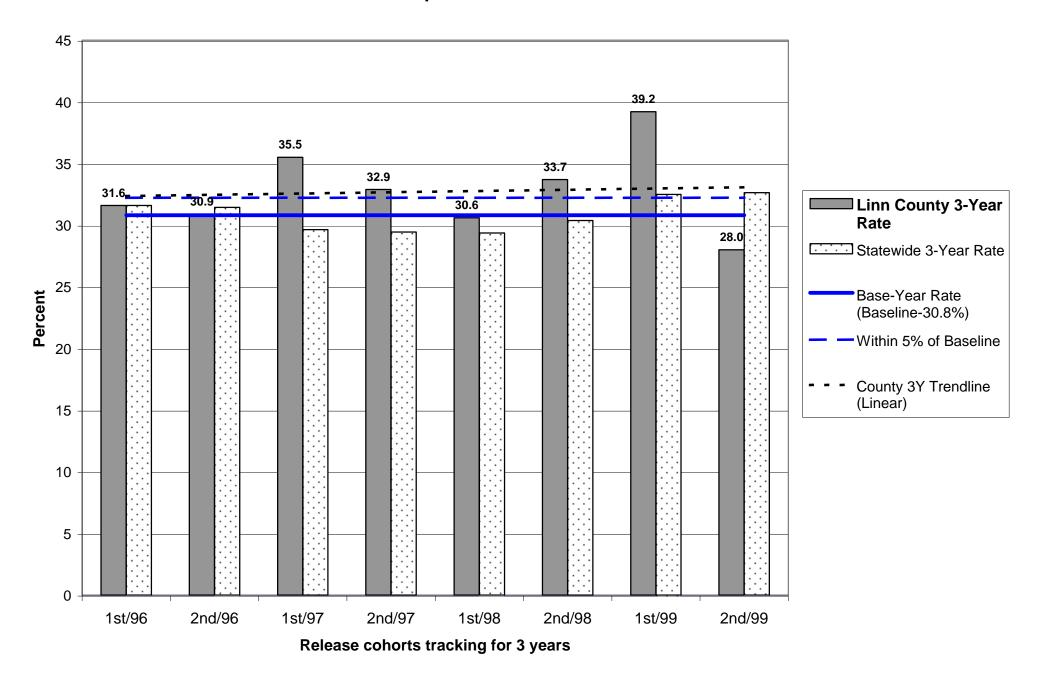
Lincoln County



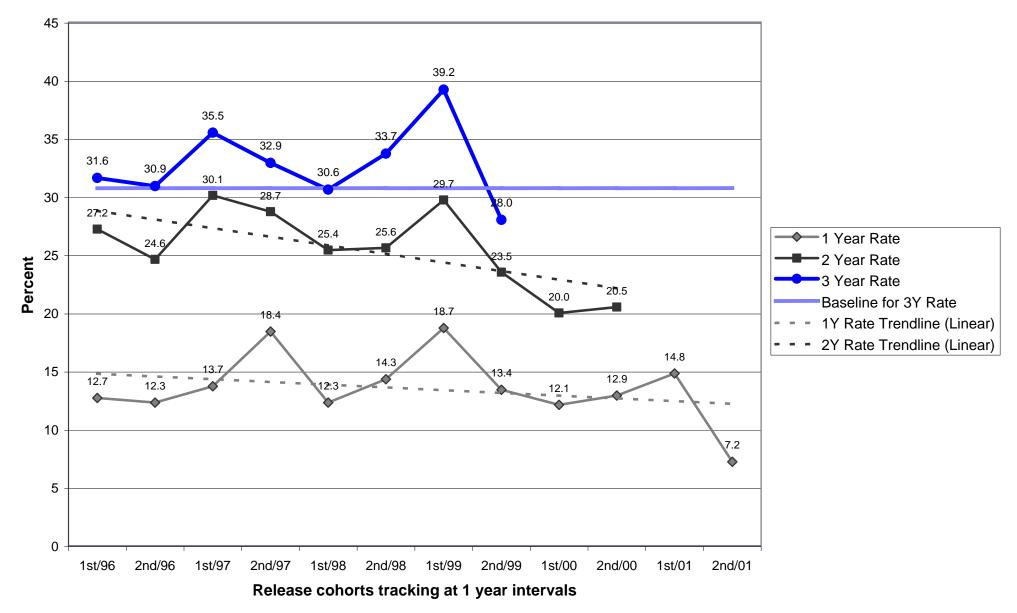


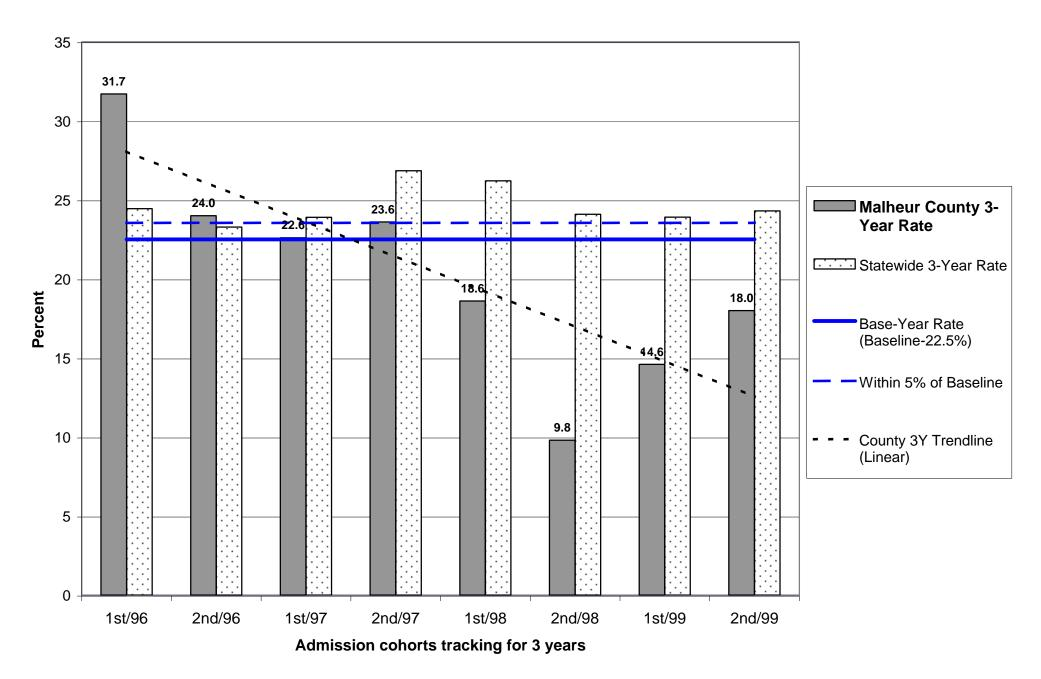
Linn County



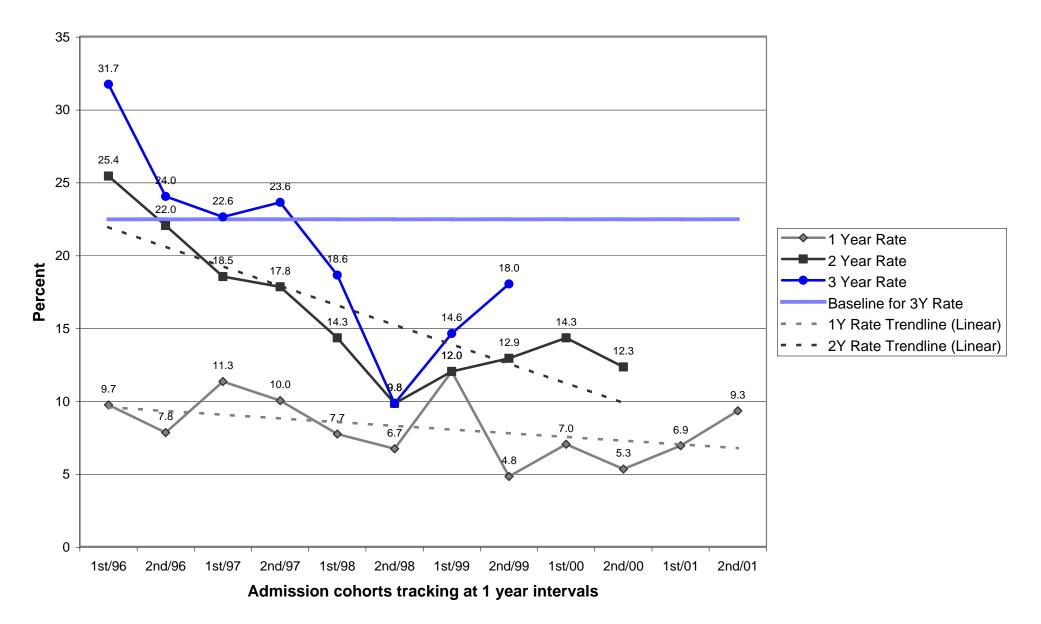


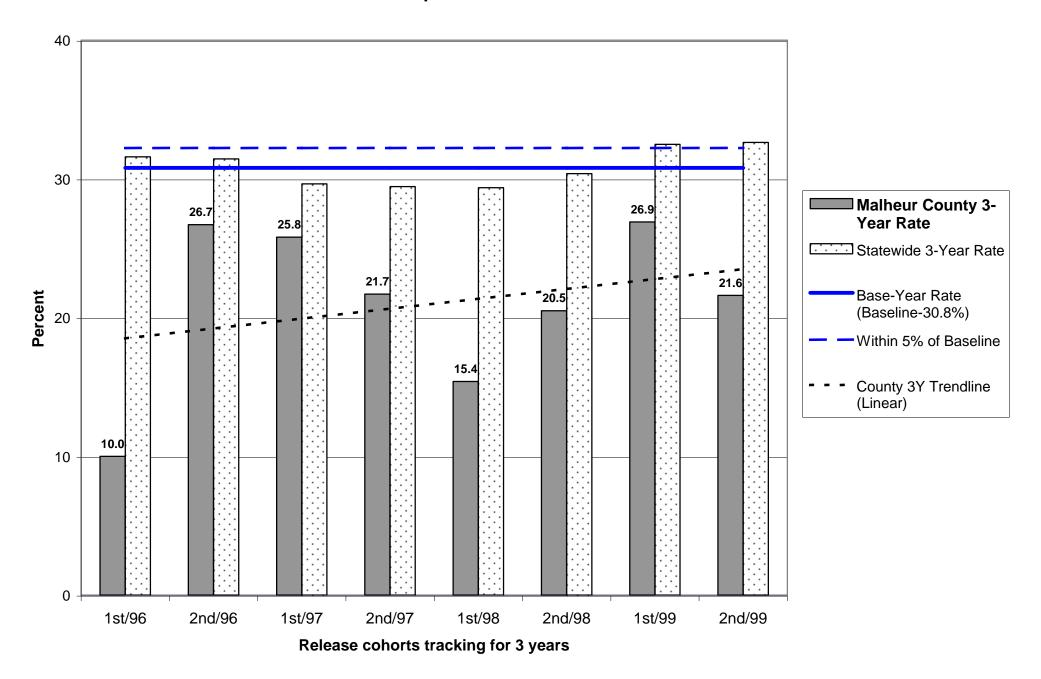
Linn County



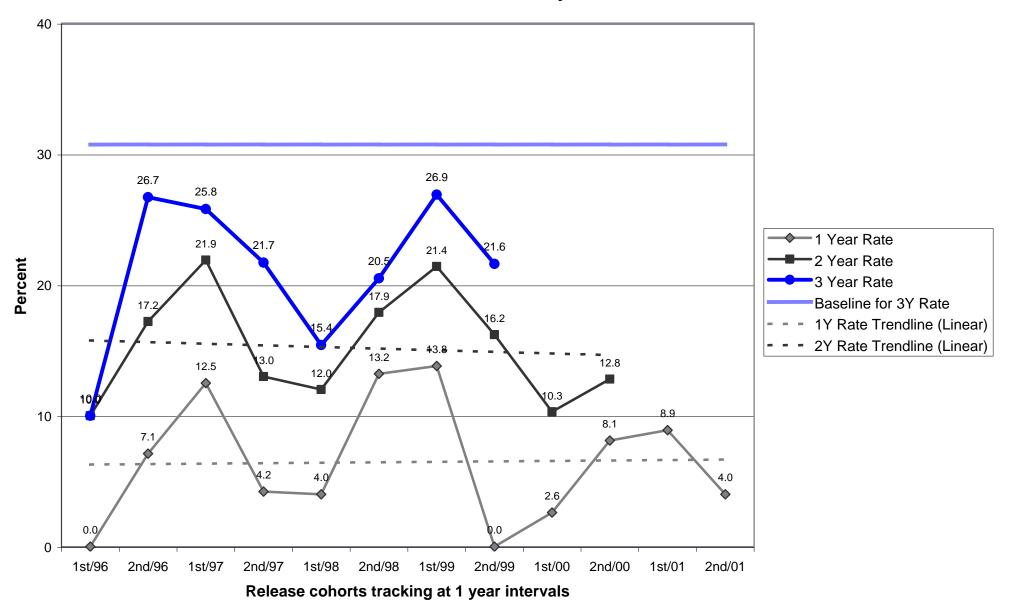


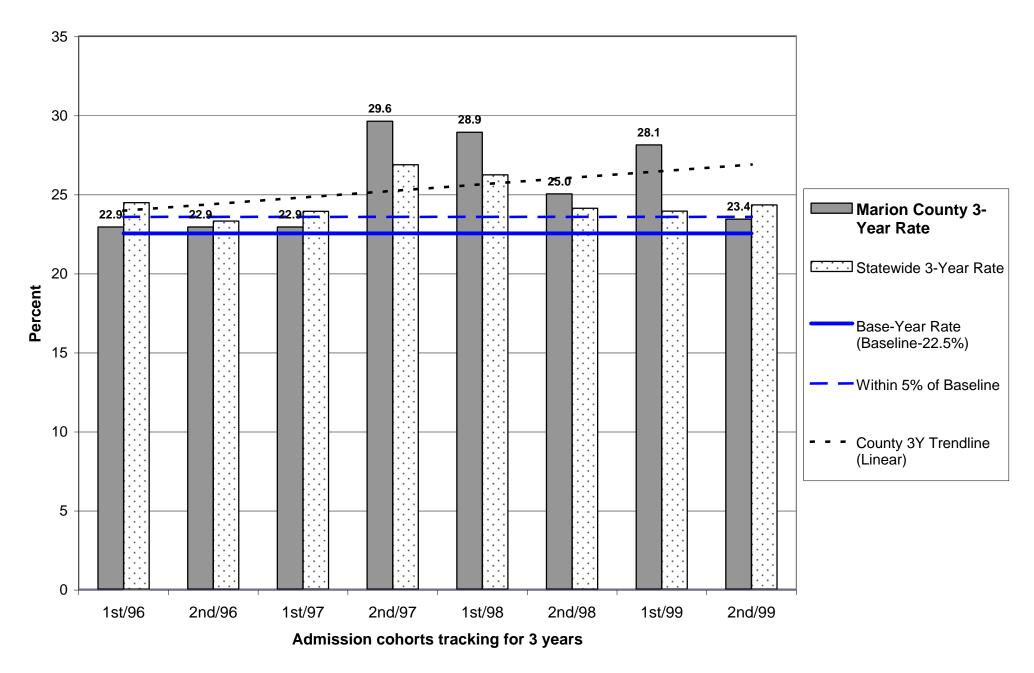
Malheur County



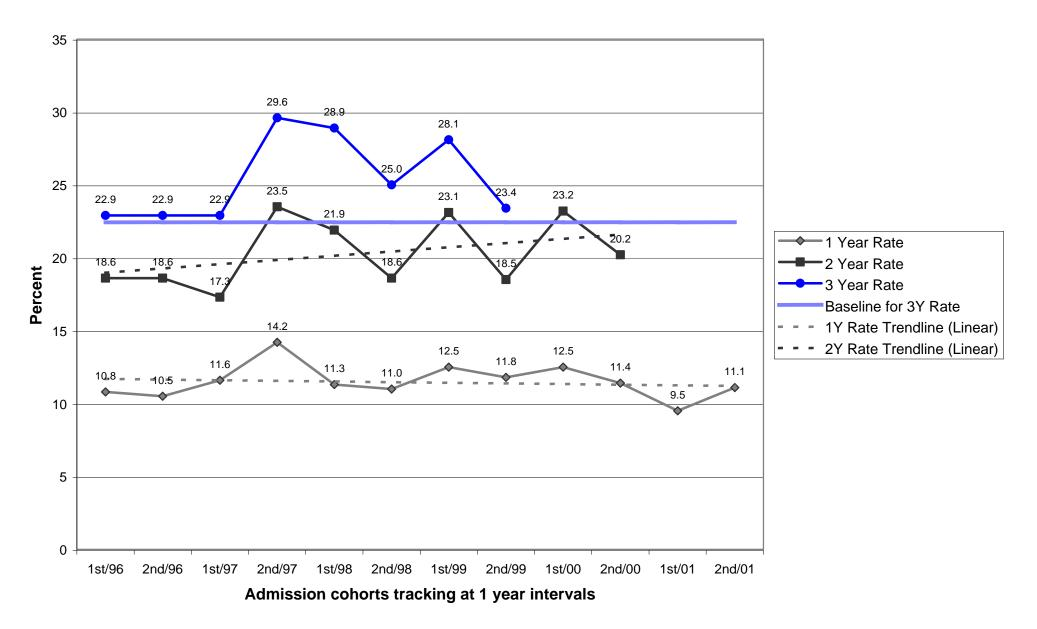


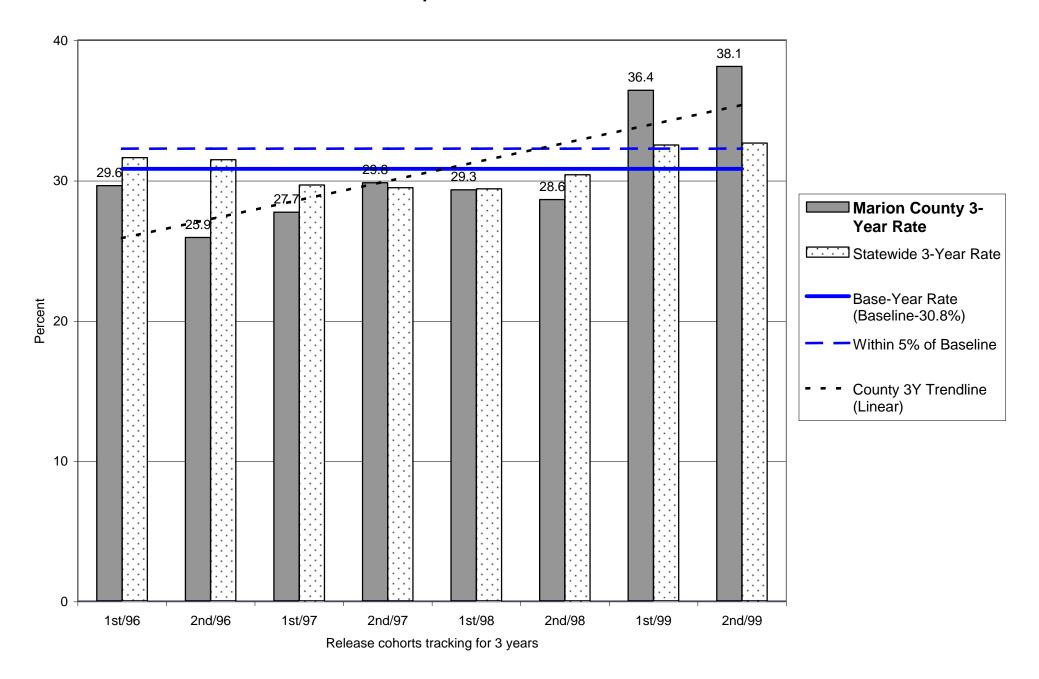
Malheur County



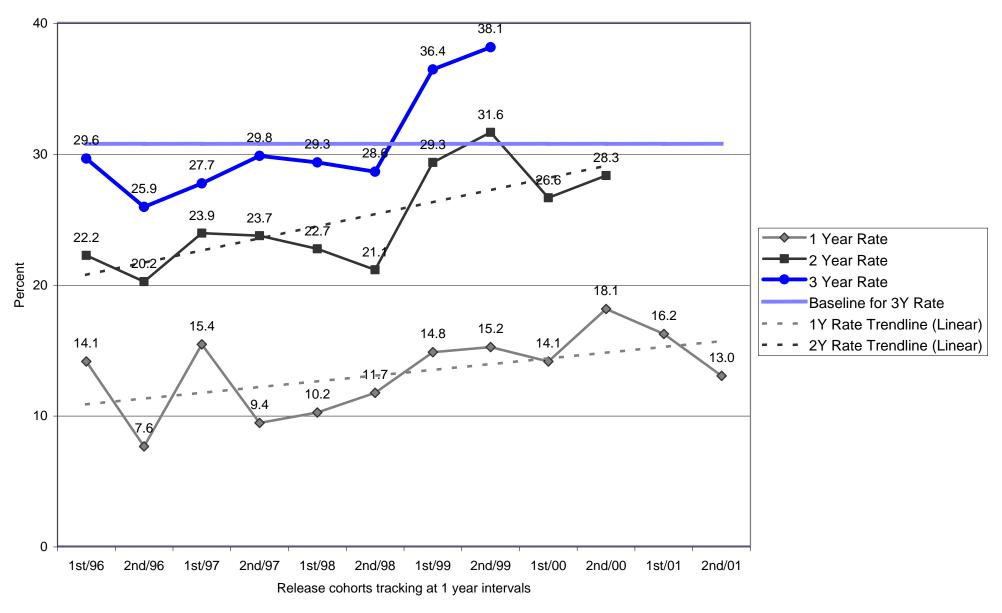


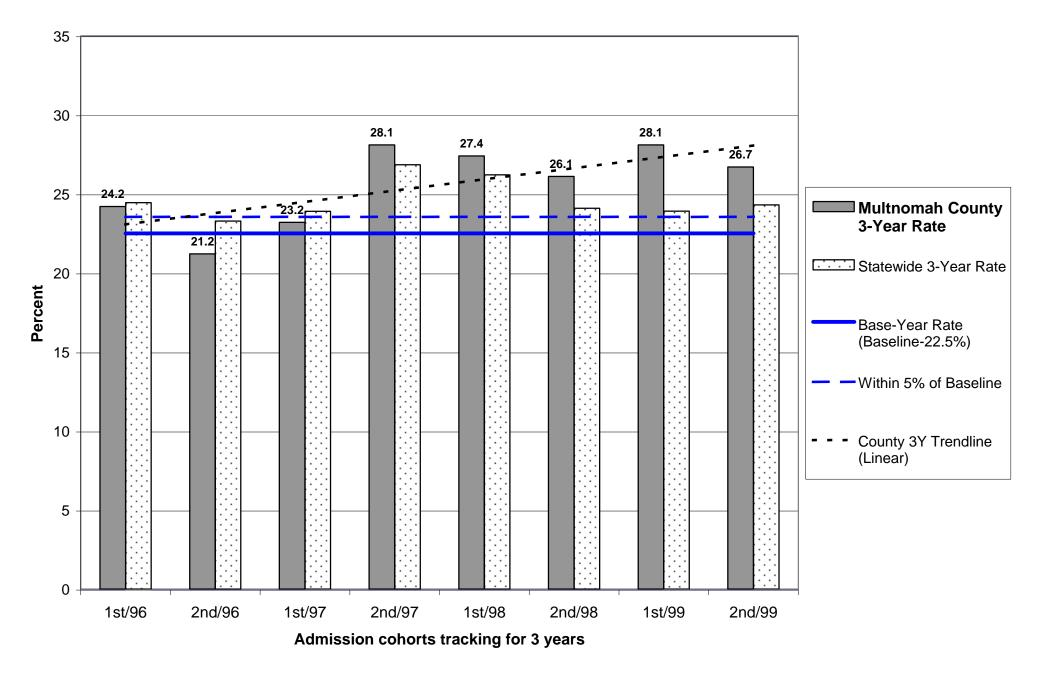
Marion County



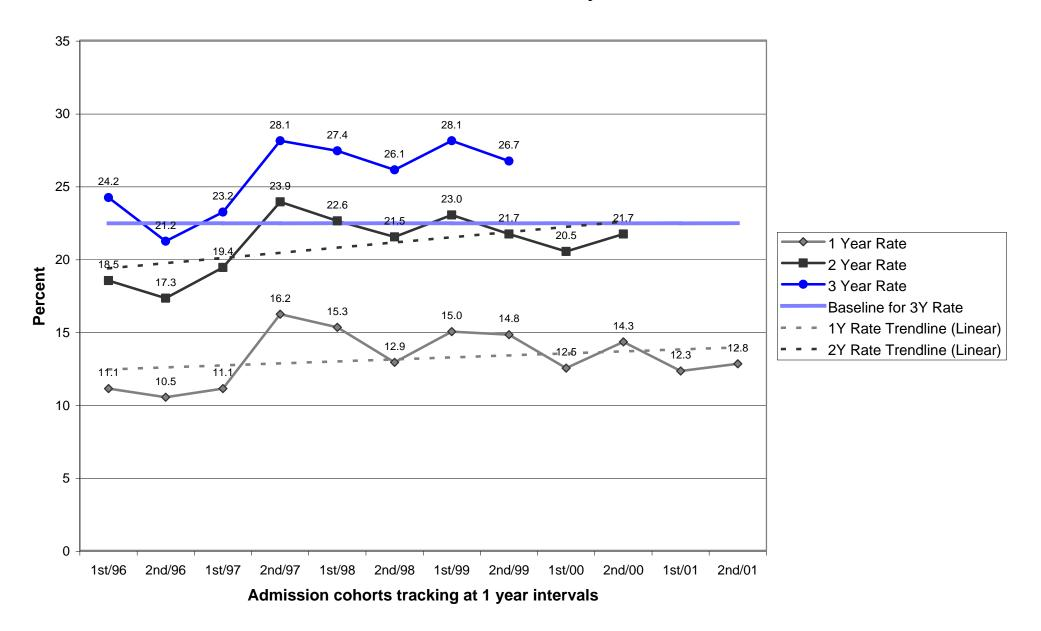


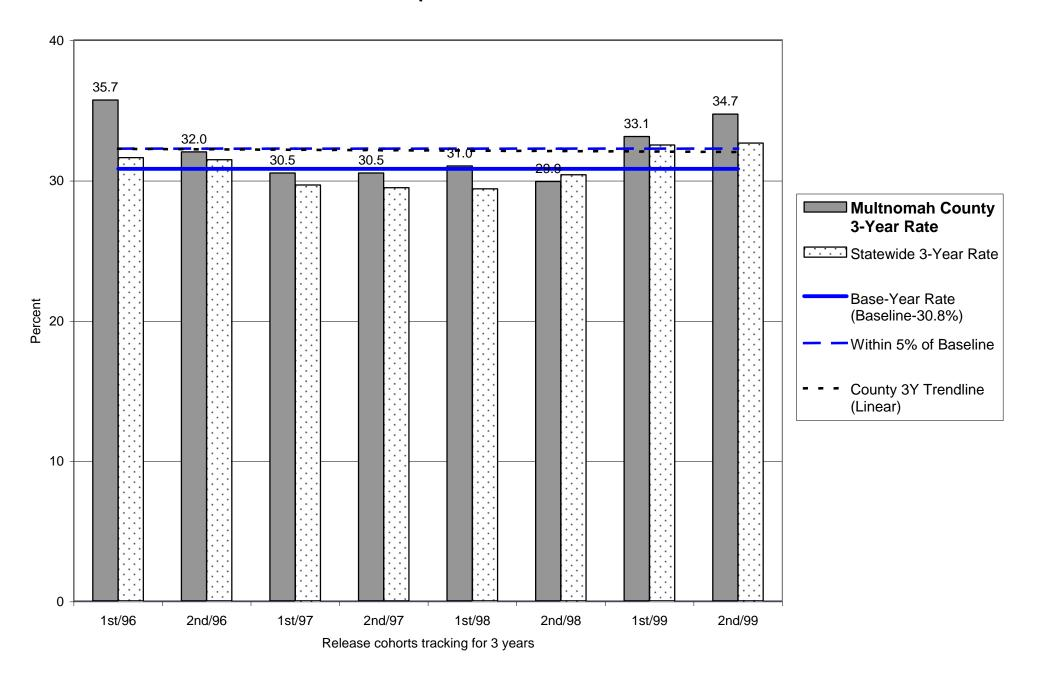
Marion County



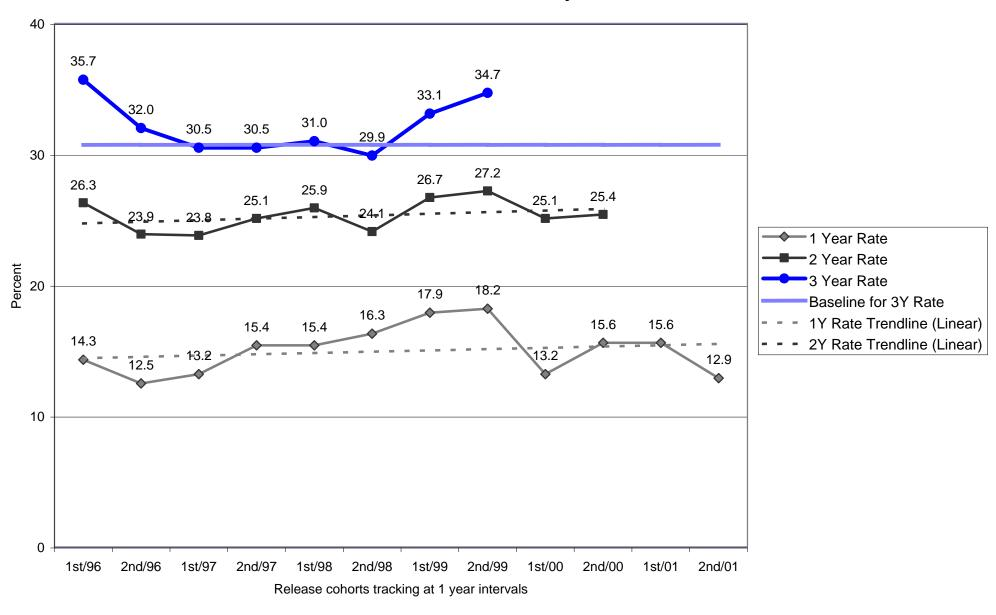


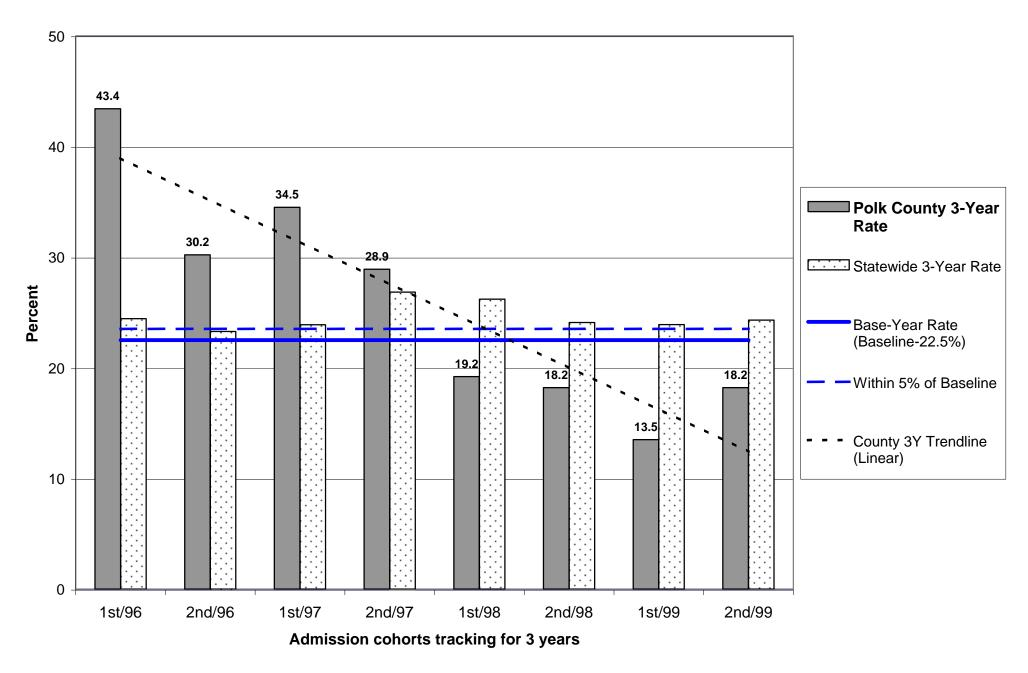
Multnomah County



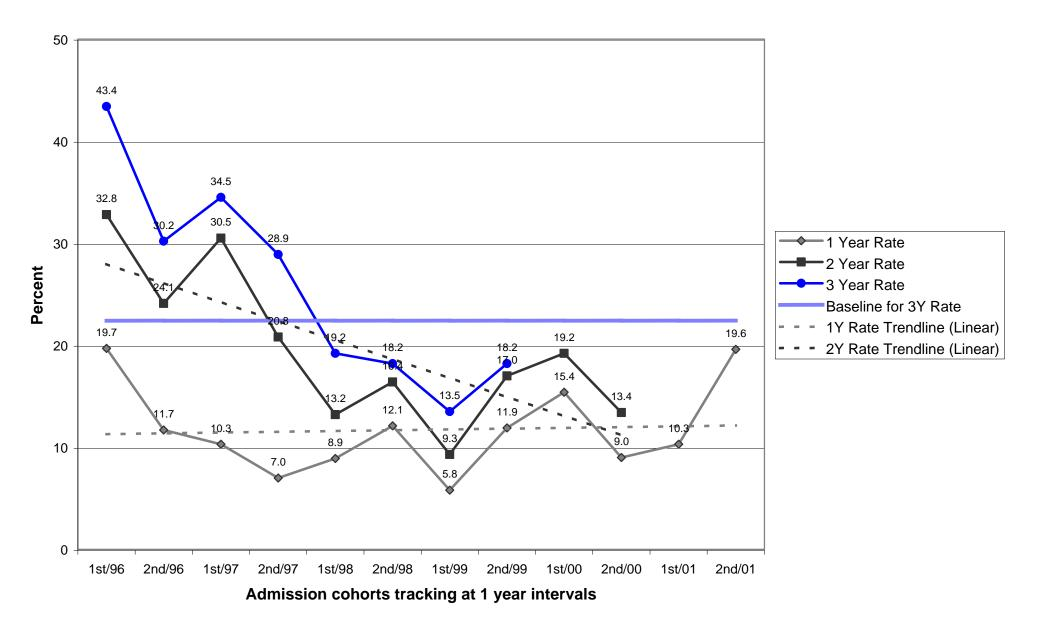


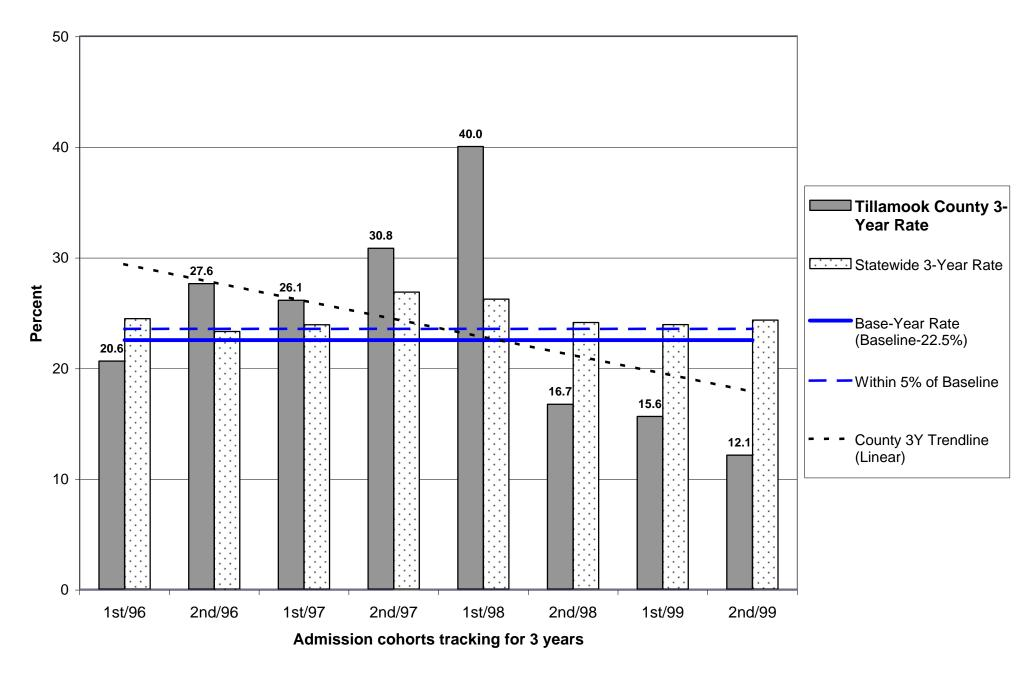
Multnomah County



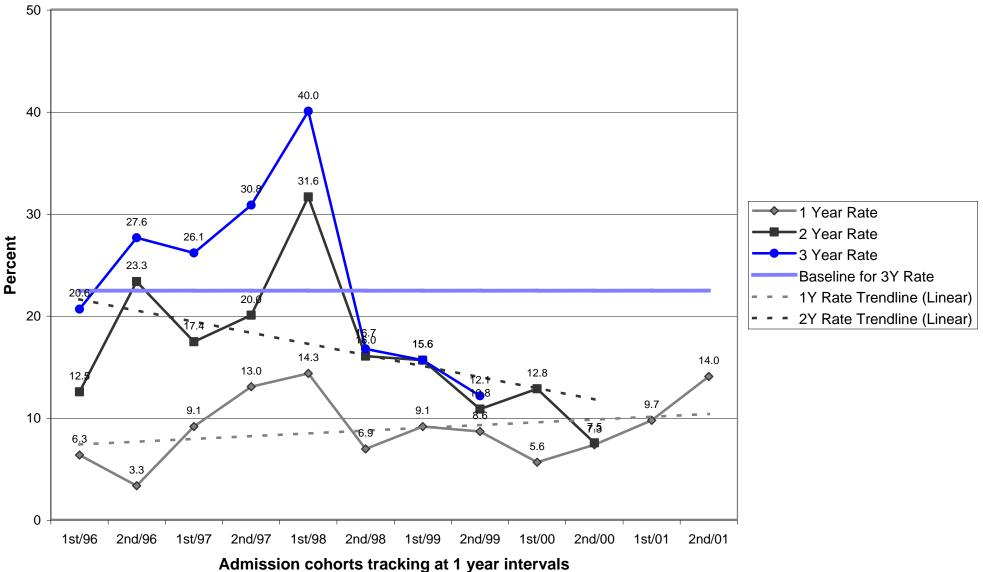


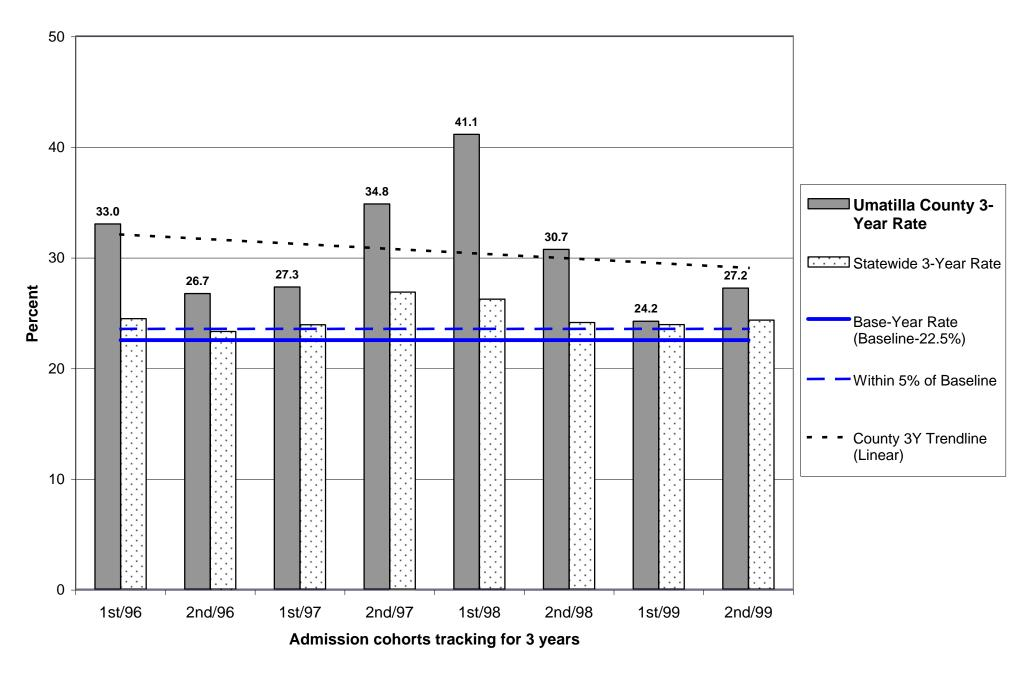
Polk County



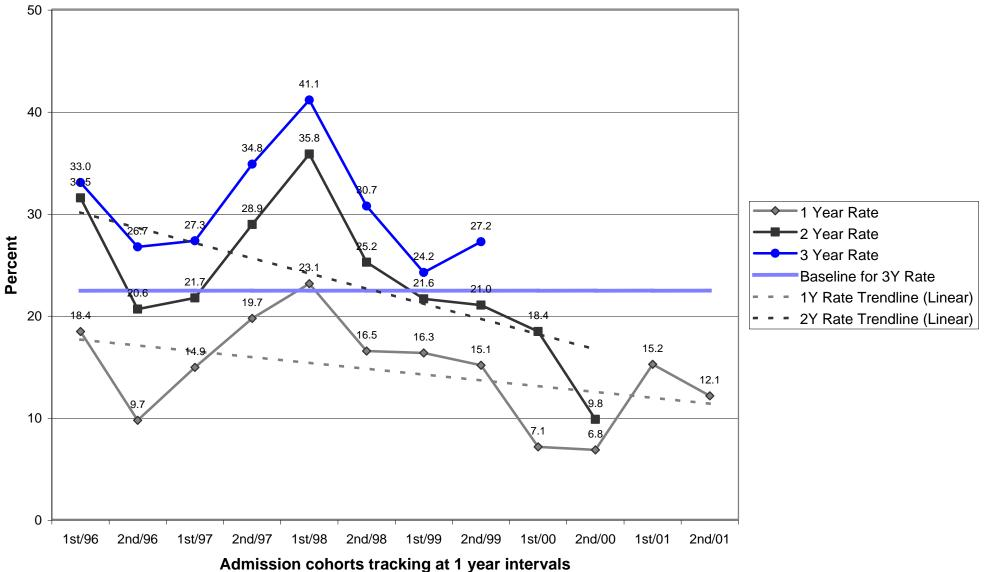


Tillamook County

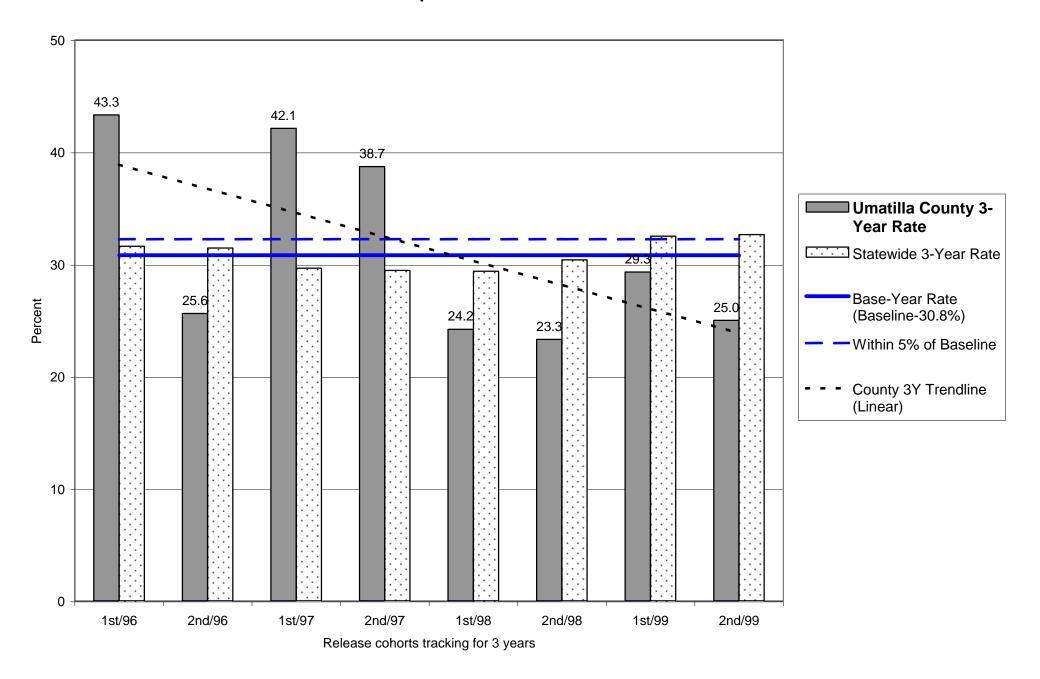




Umatilla County

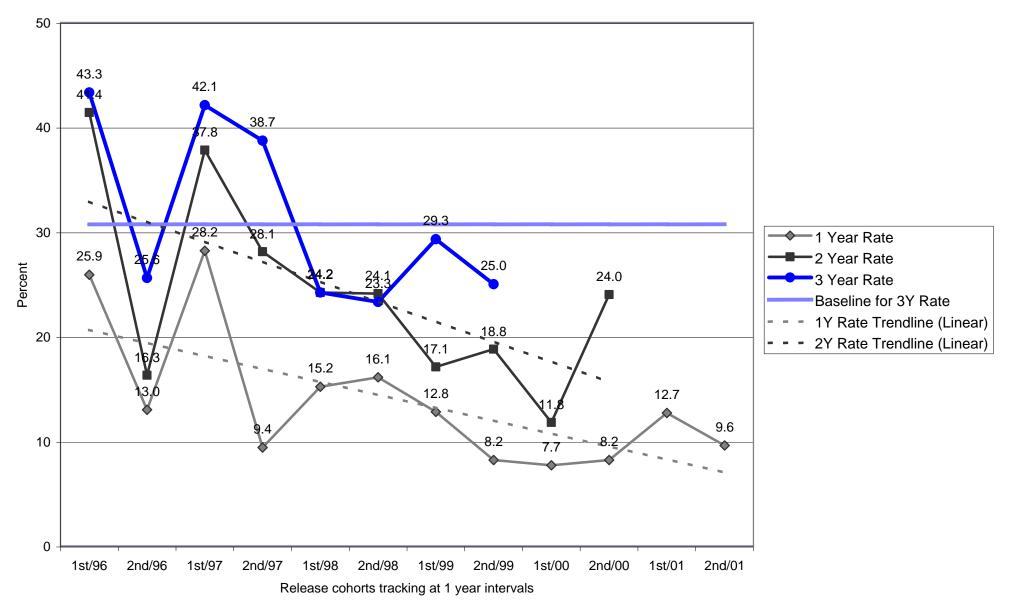


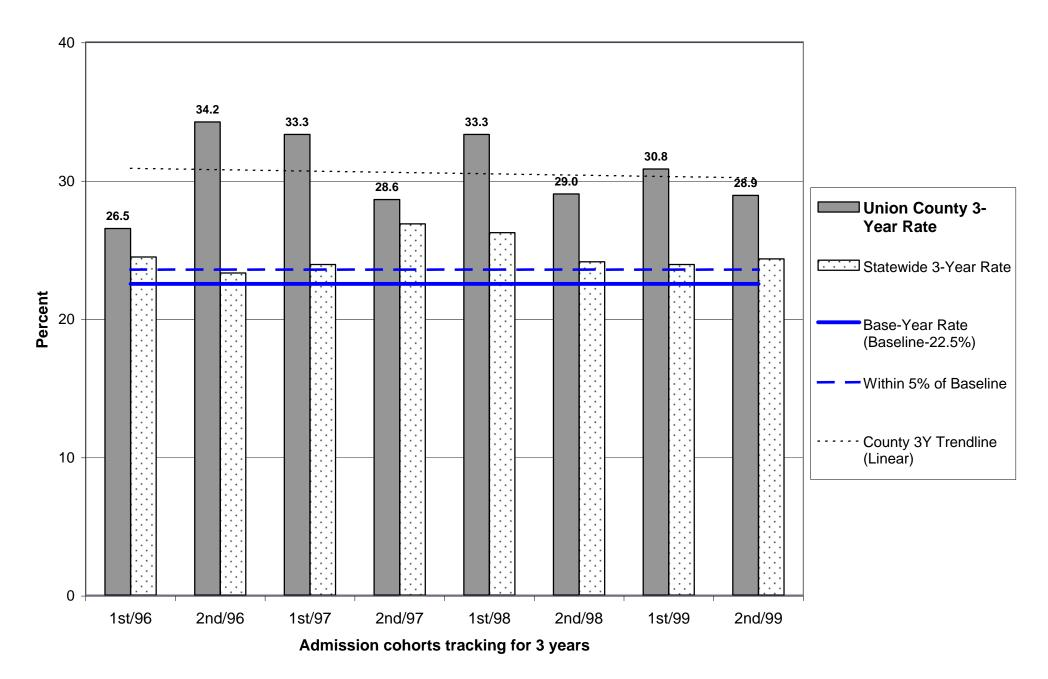
Parole/Post-Prison Supervision Recidivism Rates - 2nd Half 2002



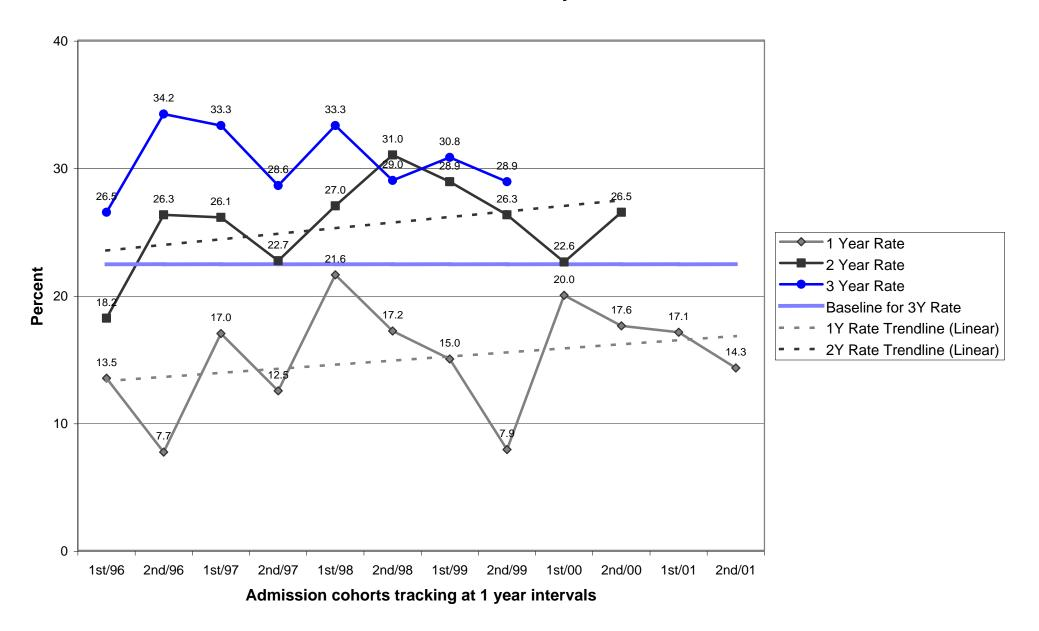
Parole/Post-Prison Supervision Recidivism Rates - 2nd Half 2002

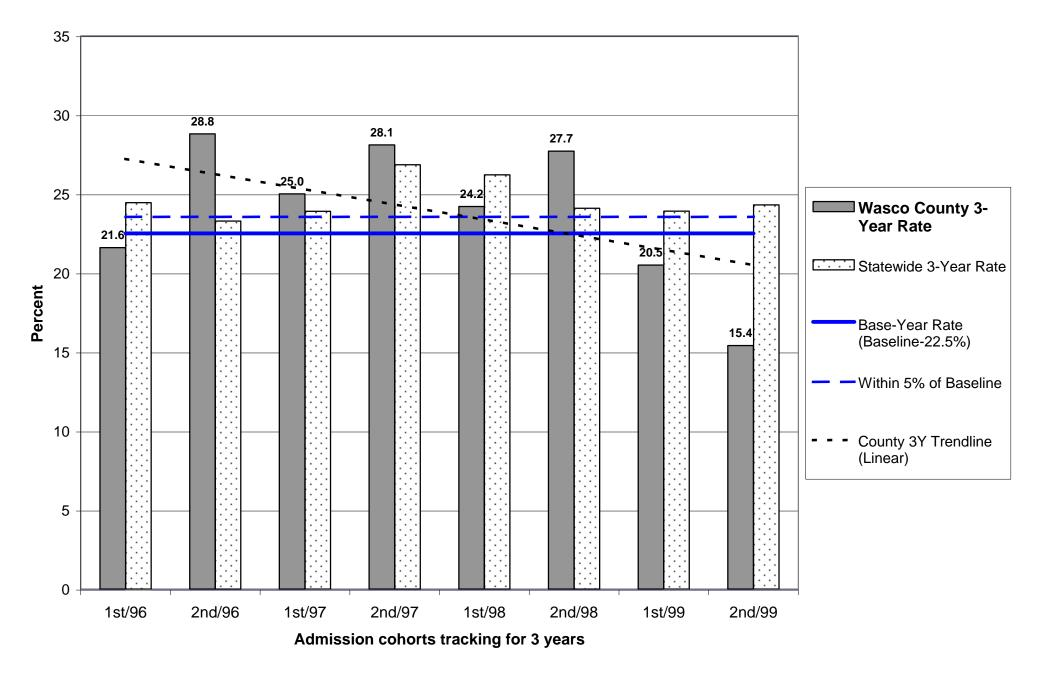
Umatilla County



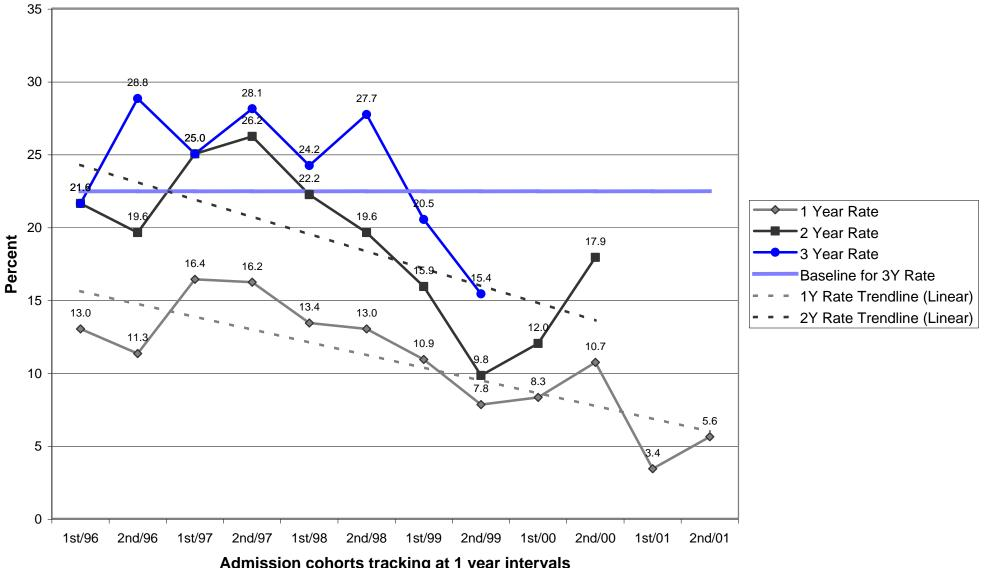


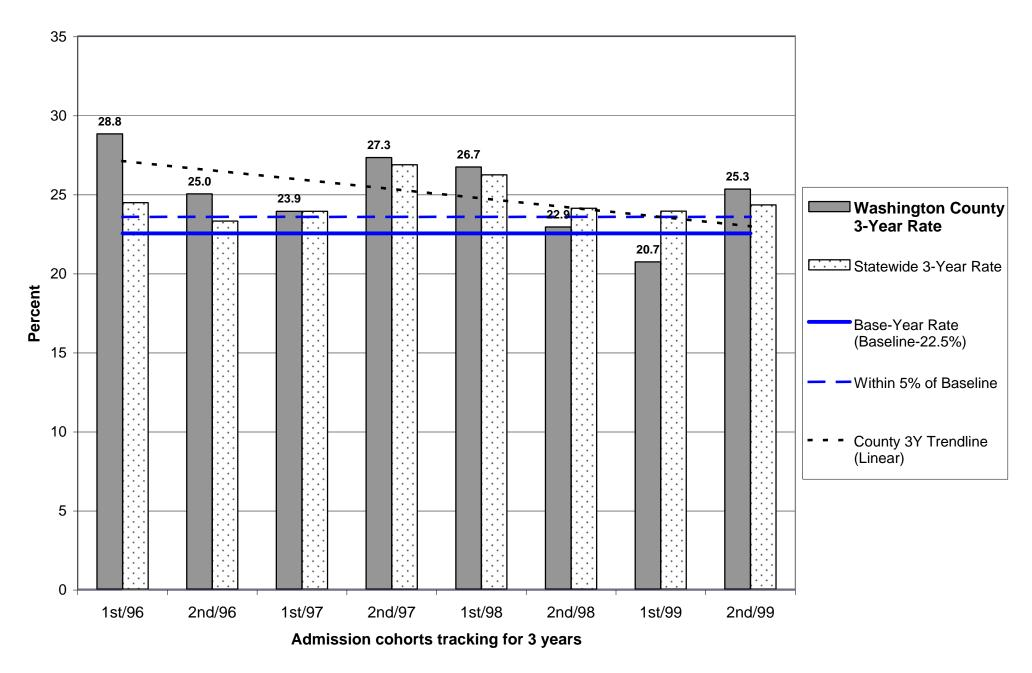
Union County



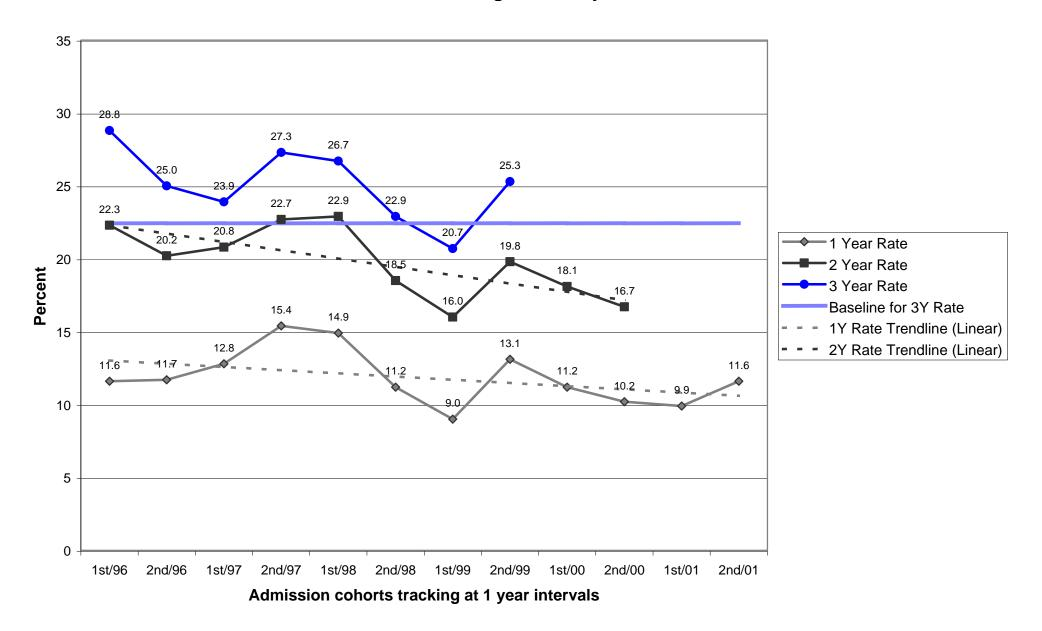


Wasco County

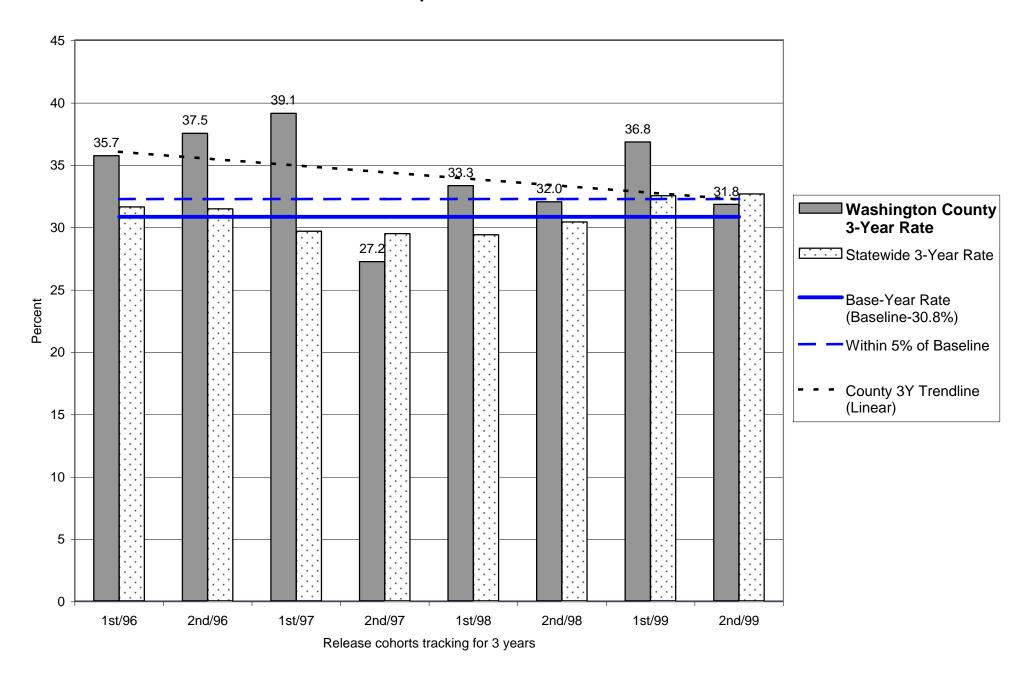




Washington County

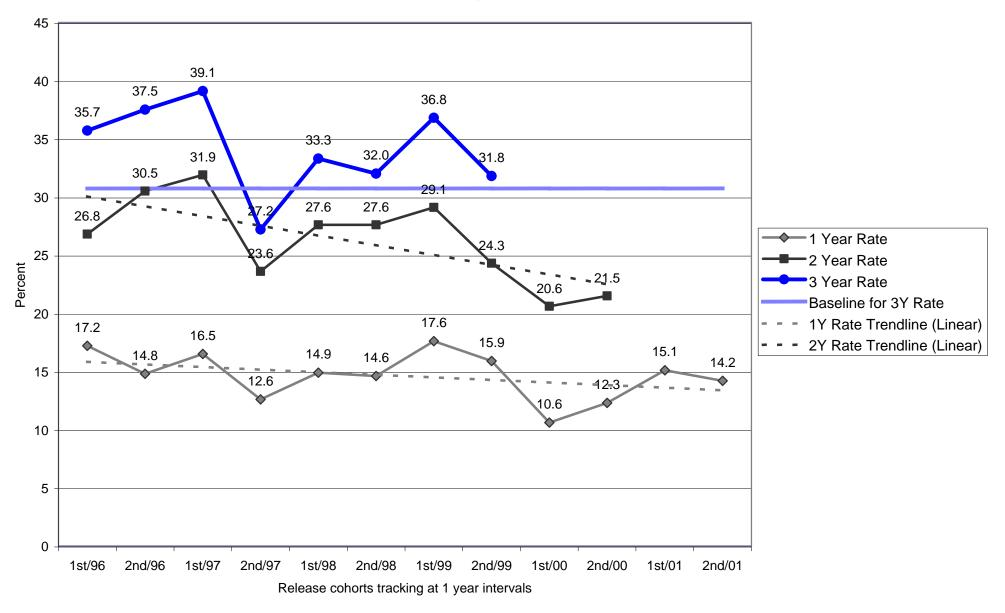


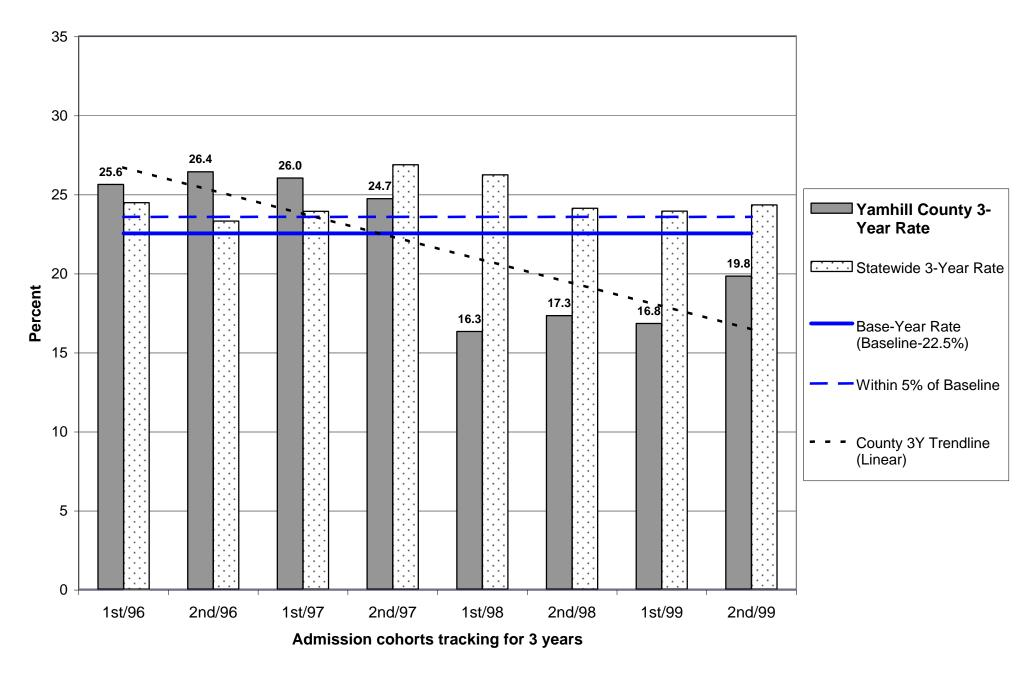
Parole/Post-Prison Supervision Recidivism Rates - 2nd Half 2002



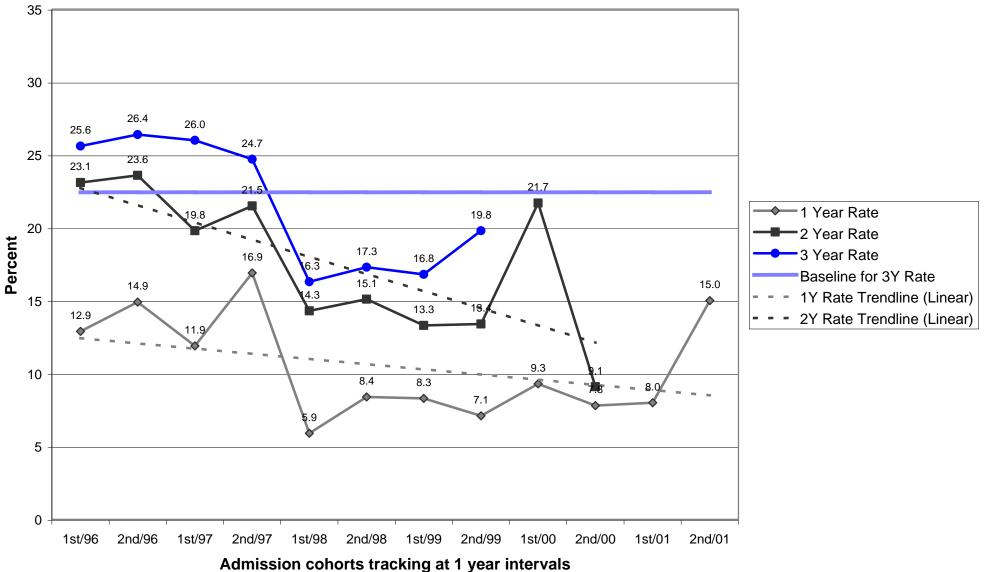
Parole/Post-Prison Supervision Recidivism Rates - 2nd Half 2002

Washington County

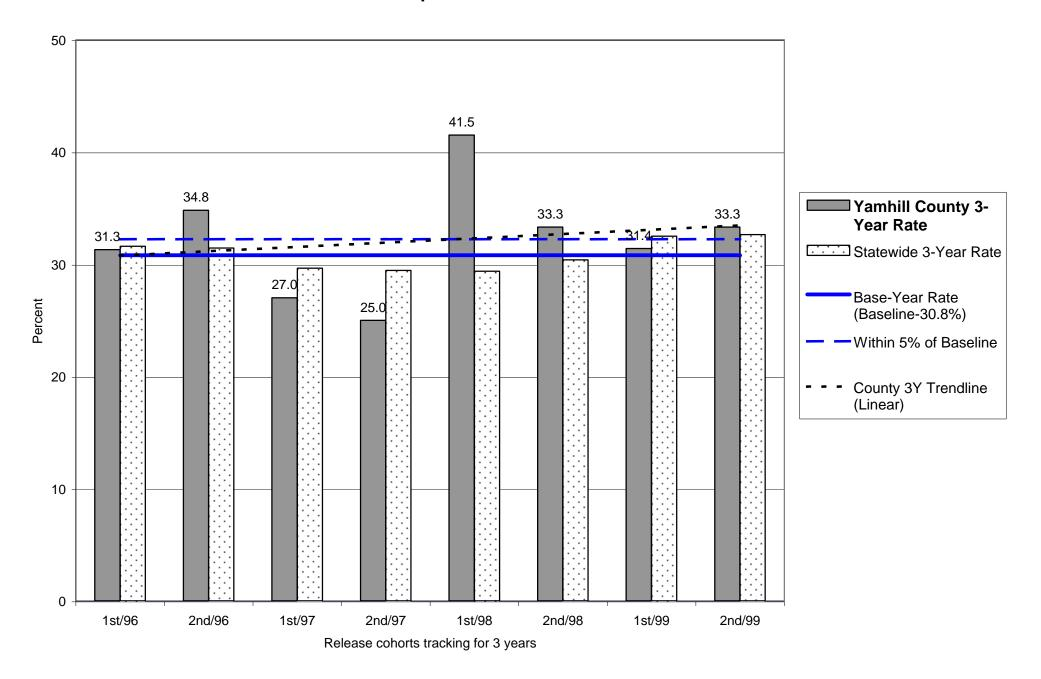




Yamhill County

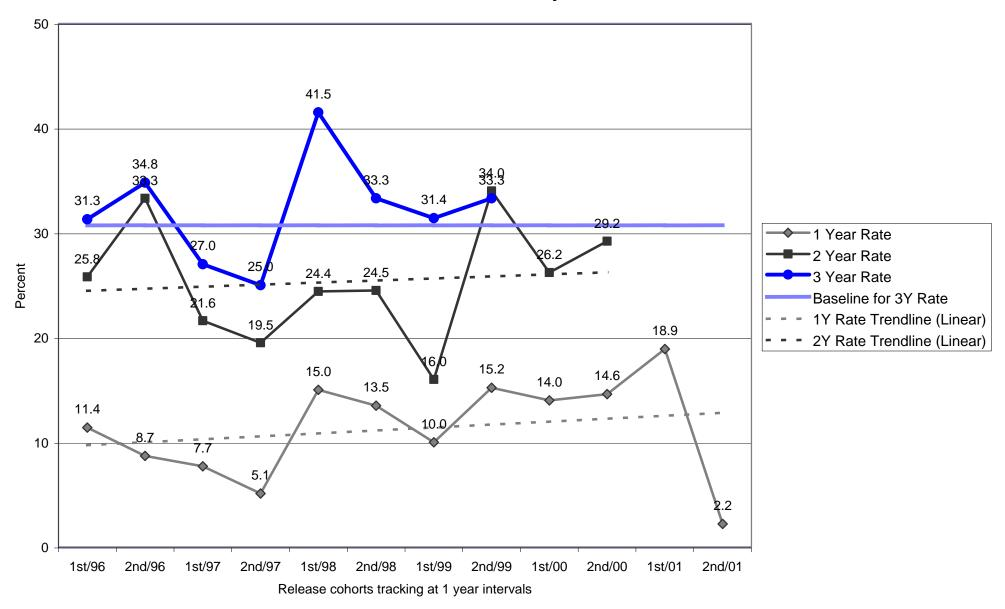


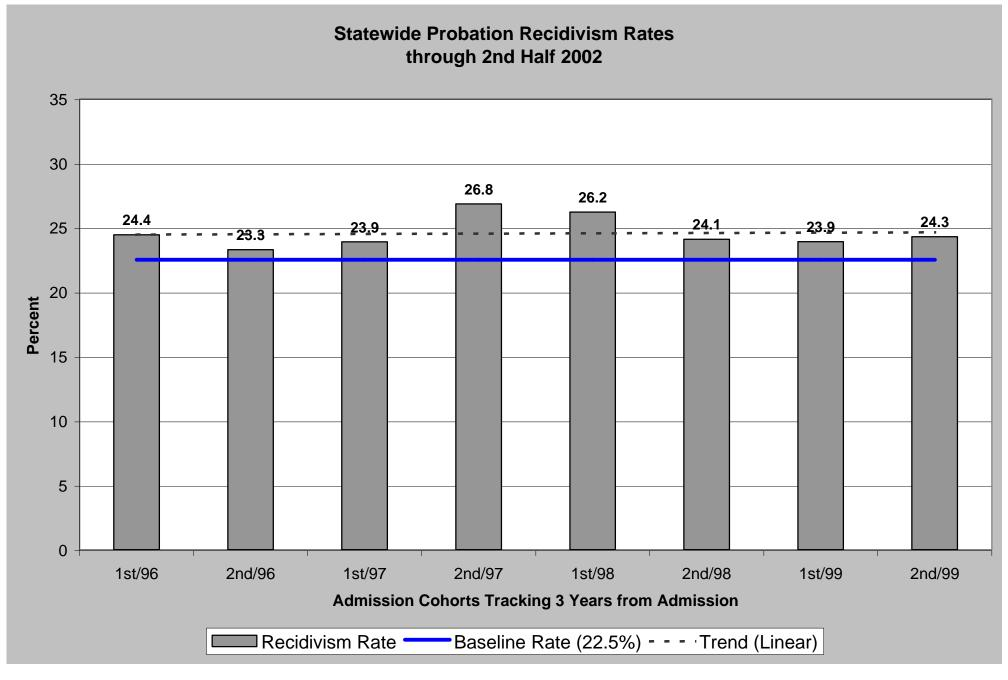
Parole/Post-Prison Supervision Recidivism Rates - 2nd Half 2002

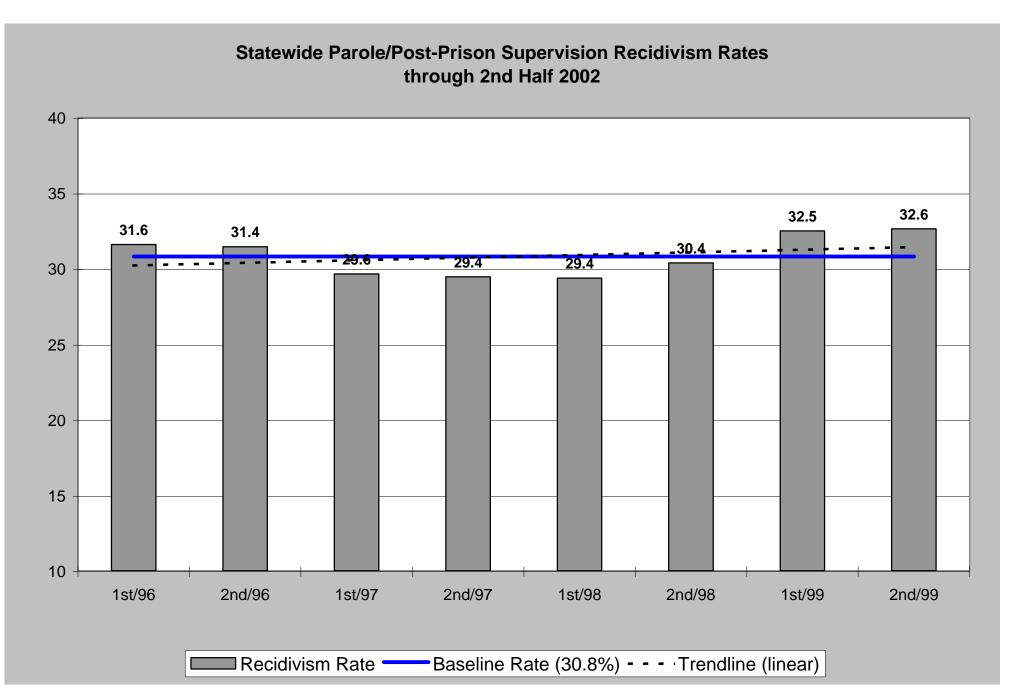


Parole/Post-Prison Supervision Recidivism Rates - 2nd Half 2002

Yamhill County







Offender Status Change Report - July through December 2002 Probation - All Initial Risk Scores

	Positive		Negativ	e		Neu	ıtral		
County		Inmate	Local Control	Discharge	Pct. Positive	Closed	Parole	Moved to Outcount	Total
BAKER	13	3	4	0	65.0	3	0	0	23
BENTON	54	5	16	0	72.0	3	0	0	78
COMPACT	0	0	0	0	0.0	0	0	0	
CLACKAMAS	141	12	64	6	63.2	11	0	0	228
CLATSOP	33	5	11	0	67.3	4	0	0	53
COLUMBIA	32	11	23	2	47.1	5	0	0	71
COOS	75	5	21	0	74.3	3	0	0	104
CROOK	17	0	9	0	65.4	0	0	0	26
CURRY	16	3	4	1	66.7	1	0	0	24
DESCHUTES	95	12	57	2	57.2	9	0	0	173
DOUGLAS	114	9	51	3	64.4	13	1	0	188
GILLIAM	2	0	0	0	100.0	0	0	0	2
GRANT	8	1	0	1	80.0	0	0	0	9
HARNEY	6	1	6	0	46.2	0	0	0	13
HOOD RIVER	17	2	7	0	65.4	2	0	0	28
JACKSON	233	18	51	3	76.4	15	0	0	317
JEFFERSON	27	5	6	0	71.1	2	0	0	40
JOSEPHINE	82	23	22	1	64.1	6	0	0	133
KLAMATH	92	20	21	1	68.7	2	0	0	135
LAKE	9	2	0	0	81.8	0	0	0	11
LANE	233	34	132	5	57.7	12	0	0	411
LINCOLN	38	10	13	1	61.3	4	0	0	65
LINN	81	13	48	0	57.0	18	0	0	160
MALHEUR	45	8	21	0	60.8	4	0	0	78
MARION	217	50	99	3	58.8	11	1	0	378
MORROW	14	4	4	0	63.6	1	0	0	23
MULTNOMAH	845	88	289	20	68.0	66	11	0	1,299
Multnomah Central Office	55	10	35	1	54.5	11	2	0	113
Multnomah Centralized Intake	32	11	34	4	39.5	8	1	0	86
Multnomah Clean Court	0	1	7	1	0.0	1	0	0	9
Multnomah DUII Unit	13	0	2	2	76.5	1	0	0	16
Multnomah Domestic Violence Unit	20	7	15	0	47.6	0	0	0	42
Multnomah East Office	57	8	36	0	56.4	3	0	0	104
Multnomah Family Services Unit	13	3	5	0	61.9	1	0_	0	22
Multnomah Gresham Office	89	9	37	3	64.5	11	2	0	148
Multnomah Low Limited Risk Response Team	439	10	41	7_	88.3	13	4_	0_	507
Multnomah North Office	61	17	38	2	51.7	7	1	0	124
Multnomah Northwest	0	0	0	0	0.0	0	0	0	
Multnomah Peninsula Office	33	5	7	0	73.3	3	0	0	48
Multnomah Southeast	0	0	0	0	0.0	0	0	0	
Multnomah Southwest	0	0	0	0	0.0	0	0	0	
Multnomah West Office	33	7	32	0	45.8	7	1	0	80
POLK	49	6	28	1	58.3	5	0	0	88
SHERMAN	2	0	0	0	100.0	0	0	0	2
TILLAMOOK	13	0	10	1	54.2	0	0	0	23
UMATILLA	75	7	23	1	70.8	3	0	0	108
UNION	33	0	0	0	100.0	1	0	0	34
WALLOWA	2	1	1	0		0	0	0	4
WASCO	28	1	8	1	73.7	2	0	0	39
WASHINGTON	236	52	122	19	55.0	13	1	0	424
WHEELER	2	0	0	0	100.0	0	0	0	2
YAMHILL	62	11	42	7	50.8	2	0	0	117
UNASSIGNED	0	6	2	0	0.0	0	0	0	8
TOTAL	3,886	516	1,504	99	64.7	287	25	0	6,218

Note: Total excludes discharge negative closures. Column totals will not equal the sum of the rows due to sub-categories of Multnomah Data. Source Data: DOC Research and Evaluation Unit, 05/02/2003

Offender Status Change Report - July through December 2002 Probation - High Initial Risk Score

	Positive		Negativ	e		Neu	itral		
County		Inmate	Local Control	Discharge	Pct. Positive	Closed	Parole	Moved to Outcount	Total
BAKER	0	0	1	0	0.0	0	0	0	1
BENTON	0	0	0	0	0.0	0	0	0	
CLACKAMAS	2	2	5	0	22.2	1	0	0	10
CLATSOP	2	0	1	0	66.7	0	0	0	3
COLUMBIA	0	0	0	0	0.0	0	0	0	
COOS	2	1	3	0	33.3	1	0	0	7
CROOK	0	0	0	0	0.0	0	0	0	
CURRY	1	1	0	0	50.0	0	0	0	2
DESCHUTES	1	0	2	0	33.3	1	0	0	4
DOUGLAS	2	0	4	0	33.3	2	0	0	8
GRANT	0	0	0	0	0.0	0	0	0	
HARNEY	1	0	0	0	100.0	0	0	0	1
HOOD RIVER	1	0	0	0	100.0	1	0	0	2
JACKSON	8	1	5	0	57.1	0	0	0	14
JEFFERSON	0	0	0	0	0.0	0	0	0	
JOSEPHINE	0	2	1	0	0.0	0	0	0	3
KLAMATH	1	2	3	0	16.7	0	0	0	6
LAKE	0	0	0	0	0.0	0	0	0	
LANE	5	0	6	0	45.5	0	0	0	11
LINCOLN	0	2	0	0	0.0	0	0	0	2
LINN	4	1	6	0	36.4	0	0	0	11
MALHEUR	0	0	1	0	0.0	0	0	0	1
MARION	2	2	6	0	20.0	1	0	0	11
MORROW	0	0	0	0	0.0	0	0	0	- 11
MULTNOMAH	33	15	31	3	40.2	4	2	0	85
Multnomah Central Office	2	3	6	0	18.2	1	0	0	12
Multnomah Centralized Intake	0	1	1	1	0.0	0	0	0	2
Multnomah Clean Court	0	0	2	1	0.0	0	0	0	2
Multnomah DUII Unit	0	0	0	0	0.0	0	0	0	
Multnomah Domestic Violence Unit	0	0	2	0	0.0	0	0	0	2
Multnomah East Office	4	1	4	0	44.4	0	0	0	9
Multnomah Family Services Unit	2	1	0	0	66.7	0	0	0	3
Multnoman Gresham Office	2	2	2	1	28.6	0	1	0	7
Multnoman Cresnam Office Multnomah Low Limited Risk Response Team	4	0	0	0	100.0	0	0	0	4
	6	5	8	0	31.6	1	1	0	21
Multnomah North Office Multnomah Peninsula Office	7	0	0	0	100.0	1	0	0	8
								0	15
Multnomah West Office	6	2	6	0	42.9	1	0		
POLK	0	0	0	0	0.0	0	0	0	
SHERMAN									
TILLAMOOK	0	0	0	0	0.0	0	0	0	
UMATILLA	1	1	3	0	20.0	0	0	0	
UNION	1	0	0	0	100.0	0	0	0	
WASCO	2	0	1	0		1	0	0	
WASHINGTON	4	4	4	0	33.3	1	0	0	
YAMHILL	2	0	3	0	40.0	0	0	0	
UNASSIGNED	0	1	0	0	0.0	0	0	0	
TOTAL	108	50	121	6	37.9	17	4	0	300

Offender Status Change Report - July through December 2002 Probation - Medium Initial Risk Score

	Positive		Negativ	e		Neu	ıtral		
County		Inmate	Local Control	Discharge	Pct. Positive	Closed	Parole	Moved to Outcount	Total
BAKER	1	1	1	0	33.3	1	0	0	4
BENTON	4	1	1	0	66.7	1	0	0	7
CLACKAMAS	9	3	11	0	39.1	3	0	0	26
CLATSOP	0	4	3	0	0.0	1	0	0	8
COLUMBIA	6	6	4	1	35.3	0	0	0	16
COOS	12	0	6	0	66.7	0	0	0	18
CROOK	1	0	3	0	25.0	0	0	0	4
CURRY	5	0	0	0	100.0	0	0	0	5
DESCHUTES	8	1	10	1	40.0	2	0	0	21
DOUGLAS	17	4	5	1	63.0	1	0	0	27
GRANT	0	0	0	1	0.0	0	0	0	
HARNEY	0	0	2	0	0.0	0	0	0	2
HOOD RIVER	0	0	0	0	0.0	0	0	0	
JACKSON	17	4	12	0	51.5	0	0	0	
JEFFERSON	3	0	1	0	75.0	0	0	0	4
JOSEPHINE	6	0	6	0	50.0	2	0	0	
KLAMATH	16	4	6	0	61.5	1	0	0	
LAKE	3	1	0	0	75.0	0	0	0	
LANE	26	4	24	1	47.3	2	0	0	
LINCOLN	1	0	1	0	50.0	1	0	0	3
LINN	8	5	12	0	32.0	3	0	0	
MALHEUR	3	2	6	0	27.3	0	0	0	
MARION	23	14	13	0	46.0	2	0	0	
MORROW	1	0	0	0	100.0	0	0	0	
MULTNOMAH	120	17	79	3	54.8	12	2	0	1
Multnomah Central Office	19	2	7	0	67.9	1	0	0	
Multnomah Centralized Intake	13	2	10	1	50.0	2	1	0	
Multnomah Clean Court	0	0	10	0	0.0	1	0	0	
Multnomah DUII Unit	4	0	2	0	66.7	0	0	0	
Multnomah Domestic Violence Unit	2	1	3	0	33.3	0	0	0	
Multnomah East Office	12	3	15	0	40.0	1	0	0	
Multnomah Family Services Unit	3	1	3	0	42.9	0	0	0	
, , , , , , , , , , , , , , , , , , , ,	12	2	7	1	54.5	1	0	0	
Multnomah Gresham Office Multnomah Low Limited Risk Response Team	22	0	1	1	91.7	1	0	0	
	13	4	15	0		2	0	0	
Multnomah North Office		1	4	0	40.6		0	0	
Multnomah Peninsula Office	9				68.8	1		0	
Multnomah West Office		1	11	0	42.9	0	1		
POLK	0	0	6	0		0	0	l .	
SHERMAN	1				1			1	+
TILLAMOOK		0	0	0		0	0	l .	
UMATILLA	5	1	1	1	62.5	2	0	0	
UNION	3	0	0			1	0		
WALLOWA	0	0	0	0	0.0	0	0	0	
WASCO	5	1	0		1	0	0		+
WASHINGTON	14	10	27	1		2	1	0	
WHEELER	0	0	0	0	0.0	0	0	0	1
YAMHILL	6	4	8	1		0	0		
UNASSIGNED	0	2	0	0	0.0	0	0	0	
TOTAL	448	107	327	14	50.0	49	5	0	936

Offender Status Change Report - July through December 2002 Probation - Low Initial Risk Scores

	Positive		Negativ	e		Neu	itral		
County		Inmate	Local Control	Discharge	Pct. Positive	Closed	Parole	Moved to Outcount	Total
BAKER	12	0	2	0	85.7	2	0	0	16
BENTON	49	3	12	0	76.6	2	0	0	66
COMPACT	0	0	0	0	0.0	0	0	0	
CLACKAMAS	124	6	38	5	71.7	7	0	0	175
CLATSOP	28	0	7	0	80.0	3	0	0	38
COLUMBIA	21	5	16	1	48.8	3	0	0	45
COOS	59	0	11	0	84.3	1	0	0	71
CROOK	16	0	4	0	80.0	0	0	0	20
CURRY	8	2	3	1	57.1	1	0	0	14
DESCHUTES	80	11	41	1	60.2	4	0	0	136
DOUGLAS	86	2	35	2	68.8	8	1	0	132
GILLIAM	2	0	0	0	100.0	0	0	0	2
GRANT	7	1	0	0	87.5	0	0	0	8
HARNEY	4	0	3	0	57.1	0	0	0	7
HOOD RIVER	16	1	7	0	66.7	1	0	0	25
JACKSON	165	9	22	3	82.9	14	0	0	210
JEFFERSON	21	4	3	0	75.0	2	0	0	30
JOSEPHINE	72	18	15	1	67.9	4	0	0	109
KLAMATH	57	14	7	1	72.2	0	0	0	78
LAKE	5	1	0	0	83.3	0	0	0	6
LANE	172	25	72	2	63.5	9	0	0	278
LINCOLN	35	4	8	1	72.9	3	0	0	50
LINN	64	5	28	0	66.0	10	0	0	107
MALHEUR	40	5	14	0	67.8	4	0	0	63
MARION	178	28	74	3	62.9	6	1	0	287
MORROW	12	4	4	0	60.0	1	0	0	21
MULTNOMAH	645	47	150	13	75.4	46	7	0	895
Multnomah Central Office	32	5	17	1	58.2	8	2	0	64
Multnomah Centralized Intake	18	7	20	2	38.3	5	0	0	50
Multnomah Clean Court	0	0	3	0	0.0	0	0	0	3
Multnomah DUII Unit	9	0	0	2	81.8	1	0	0	10
Multnomah Domestic Violence Unit	18	5	9	0	56.3	0	0	0	32
Multnomah East Office	31	4	14	0	63.3	2	0	0	51
Multnomah Family Services Unit	8	1	2	0	72.7	1	0	0	12
Multnomah Gresham Office	72	4	23	1	72.0	9	1	0	109
Multnomah Low Limited Risk Response Team	399_	9	40	6_	87.9	12	4_	0_	464
Multnomah North Office	36	8	9	1	66.7	4	0	0	57
Multnomah Peninsula Office	8	2	2	0	66.7	1	0	0	13
Multnomah Southeast	0_	0	0	0	0.0	0	0	0	
Multnomah West Office	14	2	11	0	51.9	3	0	0	30
POLK	45	5	18	1	65.2	5	0	0	73
SHERMAN	2	0	0	0	100.0	0	0	0	2
TILLAMOOK	11	0	8	1	55.0	0	0	0	19
UMATILLA	67	4	18	0	75.3	1	0	0	90
UNION	26	0	0	0	100.0	0	0	0	26
WALLOWA	2	1	1	0	50.0	0	0	0	4
WASCO	18	0	5	0	78.3	1	0	0	24
WASHINGTON	190	22	63	13	66.0	8	0	0	283
WHEELER	2	0	0	0	100.0	0	0	0	2
YAMHILL	52	6	25	6	58.4	2	0	0	85
UNASSIGNED	0	3	2	0	0.0	0	0	0	5
TOTAL	3,038	283	866	68	71.4	194	16	0	4,397

Offender Status Change Report - July through December 2002 Probation - No Initial Risk Score

	Positive		Negativ	e		Neu	itral		
County		Inmate	Local Control	Discharge	Pct. Positive	Closed	Parole	Moved to Outcount	Total
BAKER	0	2	0	0	0.0	0	0	0	2
BENTON	1	1	3	0	20.0	0	0	0	5
COMPACT	0	0	0	0	0.0	0	0	0	
CLACKAMAS	6	1	10	1	33.3	0	0	0	17
CLATSOP	3	1	0	0	75.0	0	0	0	4
COLUMBIA	5	0	3	0	62.5	2	0	0	10
COOS	2	4	1	0	28.6	1	0	0	8
CROOK	0	0	2	0	0.0	0	0	0	2
CURRY	2	0	1	0	66.7	0	0	0	3
DESCHUTES	6	0	4	0	60.0	2	0	0	12
DOUGLAS	9	3	7	0	47.4	2	0	0	21
GILLIAM	0	0	0	0	0.0	0	0	0	
GRANT	1	0	0	0	100.0	0	0	0	1
HARNEY	1	1	1	0	33.3	0	0	0	3
HOOD RIVER	0	1	0	0	0.0	0	0	0	1
JACKSON	43	4	12	0	72.9	1	0	0	60
JEFFERSON	3	1	2	0	50.0	0	0	0	6
JOSEPHINE	4	3	0	0	57.1	0	0	0	7
KLAMATH	18	0	5	0	78.3	1	0	0	24
LAKE	1	0	0	0	100.0	0	0	0	1
LANE	30	5	30	2	44.8	1	0	0	66
LINCOLN	2	4	4	0	20.0	0	0	0	10
LINN	5	2	2	0	55.6	5	0	0	14
MALHEUR	2	1	0	0	66.7	0	0	0	3
	14			0	53.8	2	0	0	
MARION MORROW	14	6 0	0	0	100.0	0	0	0	28
	47	9	29	1		4	0	0	89
MULTNOMAH	2	0	5	0	54.7 28.6	1	0	0	8
Multnomah Central Office Multnomah Centralized Intake	1	1	3	0	20.0	1	0	0	6
	0	1	1	0	0.0	0	0	0	2
Multananah DUH Unit	0	0	0	0	0.0	0	0	0	
Multnomah DUII Unit									
Multnomah Domestic Violence Unit	10	0	3	0	0.0	0	0	0	2
Multnomah East Office Multnomah Family Services Unit	0	0	0	0	76.9 0.0	0	0	0	13
									10
Multnomah Gresham Office	3	1	5	0	33.3	1	0	0	10
Multnomah Low Limited Risk Response Team	14	1	0	0	93.3	0	0	0	15
Multnomah North Office	6	0	6	1	46.2	0	0	0	12
Multnomah Northwest	7	2	0	0	0.0	0	0	0	
Multnomah Peninsula Office			1		70.0				
Multnomah Southeast	0	0	0	0	0.0	0	0	0	
Multinomah Southwest	0	0	0	0	0.0	0	0	0	
Multnomah West Office	4	2	4	0	40.0	1	0	0	
POLK	0	0	0	0	0.0	0	0	0	
SHERMAN	0	0	0	0	0.0	0	0	0	
TILLAMOOK	1	0	2	0	33.3	0	0	0	
UMATILLA	2	1	1	0	50.0	0	0	0	4
UNION	3	0	0	0	100.0	0	0	0	
WALLOWA	0	0	0	0	0.0	0	0	0	
WASCO	3	0	2	1		0	0	0	
WASHINGTON	28	16	28	5	36.4	2	0	0	
YAMHILL	2	1	6	0	22.2	0	0	0	
UNASSIGNED	0	0	0	0	0.0	0	0	0	
TOTAL	292	76	190	11	51.3	27	0	0	585

Offender Status Change Report - July through December 2002 Parole and Post Prison Supervision - All Initial Risk Scores

	Positive	Negative				Neu	tral		
County		Inmate	Local Control	Discharge	Pct. Positive	Closed	Parole	Moved to Outcount	Total
BAKER	5	2	0	0	71.4	0	42	0	49
BENTON	18	4	12	0	52.9	0	106	0	140
COMPACT	0	0	0	0	0.0	0	5	0	5
CLACKAMAS	74	20	28	0	60.7	3	473	0	598
CLATSOP	13	3	6	0	59.1	0	108	0	130
COLUMBIA	27	5	12	0	61.4	2	96	0	142
COOS	33 13	5 5	3	0	73.3	0	165	0	214
CROOK CURRY	7	3	0	2	61.9 58.3	1	53 40	0	74 51
DESCHUTES	55	19	32	0	51.9	5	373	0	484
DOUGLAS	61	5	16	0	74.4	2	286	0	370
GILLIAM	0	1	0	0	0.0	0	5	0	6
GRANT	1	1	0	0	50.0	1	9	0	12
HARNEY	1	0	0	1	50.0	0	22	0	23
HOOD RIVER	5	0	1	0	83.3	0	20	0	26
JACKSON	84	21	33	2	60.0	12	395	0	545
JEFFERSON	10	3	2	1	62.5	3	56	0	74
JOSEPHINE	60	6	7	0	82.2	4	319	0	396
KLAMATH	20	12	4	0	55.6	2	182	0	220
LAKE	3	1	0	0	75.0	0	20	0	24
LANE	184	52	99	0	54.9	5	972	0	1,312
LINCOLN	20	1	10	0	64.5	2	127	0	160
LINN	60	18	24	2	57.7	2	389	0	493
MALHEUR	22	6	11	1	55.0	2	110	0	151
MARION	183	84	56	1	56.5	12	1,065	0	1,400
MORROW	5 587	189	3	5	55.6	32	19	0	28
MULTNOMAH Multnomah CCC Parole Transition Project	1	0	257	0	56.6 100.0	0	2,572	0	3,637
Multnomah Central Office	96	31	41	1	56.8	4	340	0	512
Multnomah Centralized Intake	10	15	11	0	27.8	0	569	0	605
Multnomah Clean Court	0	0	5	0	0.0	0	2	0	7
Multnomah DUII Unit	3	0	1	0	75.0	0	22	0	26
Multnomah Domestic Violence Unit	14	1	6	0	66.7	0	70	0	91
Multnomah East Office	80	29	37	0	54.8	0	302	0	448
Multnomah Family Services Unit	10	2	4	0	62.5	1	32	0	49
Multnomah Gresham Office	107	17	18	0	75.4	3	207	0	352
Multnomah Low Limited Risk Response Tearr	46	4	1	0	90.2	5	110	0	166
Multnomah North Office	109	46	67	2	48.7	6	498	0	726
Multnomah Northwest	0	0	0	0_	0.0	0	0	0	
Multnomah Peninsula Office	34	7	12	0	64.2	2	100	0	155
Multnomah Southeast	0	0	0	0_	0.0	0	1	0	1
Multnomah Southwest	0	0	0	2	0.0	0	210	0	400
Multnomah West Office POLK	22	37 7	54 6	0	45.3	11 4	319 101	0	498 140
	0	1	0	0	62.9	0	6	0	7
SHERMAN TILLAMOOK	11	6	3	0	55.0	0	82	0	102
UMATILLA	37	20	32	0	41.6	1	196	0	286
UNION	11	1	1	0	84.6	0	61	0	74
WALLOWA	2	0	0	0	100.0	0	5	0	7
WASCO	17	0	3	0	85.0	2	66	0	88
WASHINGTON	133	36	73	4	54.1	9	774	0	1,025
WHEELER	1	0	1	0	50.0	0	2	0	4
YAMHILL	38	13	11	1	60.3	0	176	0	238
UNASSIGNED	1	108	0	0	0.9	0	13	0	122
TOTAL	2,411	848	1,010	25	56.1	142	12,083	0	16,494

Offender Status Change Report - July through December 2002 Parole and Post Prison Supervision - High Initial Risk Score

	Positive		Negativ	e		Neu	itral		
County		Inmate	Local Control	Discharge	Pct. Positive	Closed	Parole	Moved to Outcount	Total
BAKER	1	0	0	0	100.0	0	5	0	6
BENTON	4	1	1	0	66.7	0	8	0	14
COMPACT	0	0	0	0	0.0	0	1	0	1
CLACKAMAS	9	7	6	0	40.9	0	52	0	74
CLATSOP	1	0	0	0	100.0	0	9	0	10
COLUMBIA	5	1	2	0	62.5	0	14	0	22
COOS	5	1	3	0	55.6	0	19	0	28
CROOK	1	0	0	0	100.0	0	10	0	11
CURRY	1	0	0	0	100.0	0	3	0	4
DESCHUTES	6	3	9	0	33.3	2	47	0	67
DOUGLAS	10	0	3	0	76.9	0	49	0	62
GILLIAM	0	0	0	0	0.0	0	2	0	2
GRANT	0	0	0	0	0.0	0	0	0	
HARNEY	0	0	0	1	0.0	0	2	0	2
HOOD RIVER	0	0	0	0	0.0	0	3	0	3
JACKSON	10	3	4	0	58.8	1	41	0	59
JEFFERSON	0	0	0	0	0.0	1	1	0	2
JOSEPHINE	5	2	3	0	50.0	0	48	0	58
KLAMATH	1	4	0	0	20.0	0	30	0	35
LAKE	0	0	0	0	0.0	0	1	0	1
LANE	24	5	20	0	49.0	2	115	0	166
LINCOLN	3	1	0	0	75.0	1	10	0	15
LINN	9	9	9	0	33.3	0	62	0	89
MALHEUR	1	0	1	0	50.0	1	6	0	9
MARION	37	16	14	0	55.2	3	169	0	239
MORROW	0	0	0	0	0.0	0	3	0	3
MULTNOMAH	87	33	51	1	50.6	5	427	0	603
Multnomah Central Office	12	4	5	0	57.1	1	50	0	72
Multnomah Centralized Intake	1	2	2	0	20.0	0	115	0	120
Multnomah Clean Court	0	0	2	0	0.0	0	0	0	2
Multnomah DUII Unit	0	0	0	0	0.0	0	1	0	1
Multnomah Domestic Violence Unit	0	1	0	0	0.0	0	3	0	4
Multnomah East Office	7	8	6	0	33.3	0	44	0	65
Multnomah Family Services Unit	2	0	1	0	66.7	0	7	0	10
Multnomah Gresham Office	15	2	2	0	78.9	0	25	0	44
Multnomah Low Limited Risk Response Team	2	1	1	0	50.0	0	18	0	22
Multnomah North Office	31	12	16	1	51.7	1	95	0	155
Multnomah Peninsula Office	6	0	5	0	54.5	0	17	0	
Multnomah West Office	11	3	11	0	44.0	3	52	0	80
POLK	2	0	1	0	66.7	2	6	0	11
SHERMAN	0	1	0	0	0.0	0	1	0	2
TILLAMOOK	0	0	1	0	0.0	0	4	0	5
UMATILLA	4	1	5	0	40.0	0	26	0	36
UNION	1	0	0	0	100.0	0	4	0	5
WALLOWA	0	0	0	0	0.0	0	1	0	1
WASCO	0	0	1	0	0.0	0	8	0	9
WASHINGTON	22	9	15	2	45.8	2	135	0	
YAMHILL	6	3	6	0	40.0	0	21	0	36
UNASSIGNED	0	71	0	0	0.0	0	2	0	73
TOTAL	342	204	206	5	45.2	25	1,772	0	2,549

Offender Status Change Report - July through December 2002 Parole and Post Prison Supervision - Medium Initial Risk Score

	Positive		Negativ	e		Neu	ıtral		
County		Inmate	Local Control	Discharge	Pct. Positive	Closed	Parole	Moved to Outcount	Total
BAKER	1	1	0	0	50.0	0	7	0	9
BENTON	4	0	3	0	57.1	0	26	0	33
CLACKAMAS	19	3	6	0	67.9	1	124	0	153
CLATSOP	5	1	0	0	83.3	0	15	0	21
COLUMBIA	6	1	4	0	54.5	0	17	0	28
COOS	6	1	1	0	75.0	1	42	0	51
CROOK	3	1	2	0	50.0	0	12	0	18
CURRY	2	1	0	2	40.0	1	12	0	16
DESCHUTES	13	6	15	0	38.2	3	110	0	147
DOUGLAS	13	0	4	0	76.5	0	62	0	79
GILLIAM	0	1	0	0	0.0	0	0	0	1
GRANT	1	0	0	0	100.0	0	1	0	2
HARNEY	0	0	0	0	0.0	0	3	0	3
HOOD RIVER	0	0	0	0	0.0	0	3	0	3
JACKSON	9	5	5	0	47.4	1	74	0	94
JEFFERSON	1	2	1	0	25.0	0	11	0	15
JOSEPHINE	10	1	1	0	83.3	1	91	0	104
KLAMATH	7	2	1	0	70.0	1	46	0	57
LAKE	1	0	0	0	100.0	0	7	0	8
LANE	47	14	19	0	58.8	1	217	0	298
LINCOLN	3	0	1	0	75.0	0	34	0	38
LINN	12	1	5	1	63.2	1	115	0	134
MALHEUR	6	3	2	1	50.0	0	21	0	32
MARION	42	27	9	0	53.8	3	262	0	343
MORROW	0	0	0	0	0.0	0	4	0	4
MULTNOMAH	161	43	56	0	61.9	7	569	0	836
Multnomah Central Office	31	3	10	0	70.5	0	60	0	104
Multnomah Centralized Intake	2	4	1	0	28.6	0	135	0	142
Multnomah DUII Unit	1	0	1	0	50.0	0	4	0	6
Multnomah Domestic Violence Unit	1	0	3	0	25.0	0	13	0	17
Multnomah East Office	19	7	7	0	57.6	0	61	0	94
Multnoman Family Services Unit	3	2	1	0	50.0	1	5	0	12
Multnomah Gresham Office	36	5	7	0	75.0	1	55	0	104
Multnomah Low Limited Risk Response Team	15	2	0	0	88.2	3	32	0	52
Multnomah North Office	25	7	14	0	54.3	1	115	0	162
Multnomah Peninsula Office	11	3	1	0	73.3	0	23	0	38
Multnomah Southeast	0	0	0	0	0.0	0	0	0	
Multnomah West Office	17	10	11	0	44.7	1	66	0	105
POLK	7	3	1	0	63.6	2	19	0	32
SHERMAN	0	0	0	0	0.0	0	0	0	32
TILLAMOOK	2	2	0	0	50.0	0	12	0	16
UMATILLA	7	0	3	0	70.0	0	38	0	48
UNION	4	0	0	0	100.0	0	20	0	24
WALLOWA	1	0	0	0	100.0	0	1	0	2
WASCO	4	0	0	0	100.0	0	10	0	14
WASHINGTON	34	8	17	0	57.6	2	172	0	233
YAMHILL	11	2	0	0	84.6	0		0	53
YAMHILL UNASSIGNED	0	15	0	0	0.0	0	1	0	16
TOTAL	603	187	212	4	59.9	32		0	

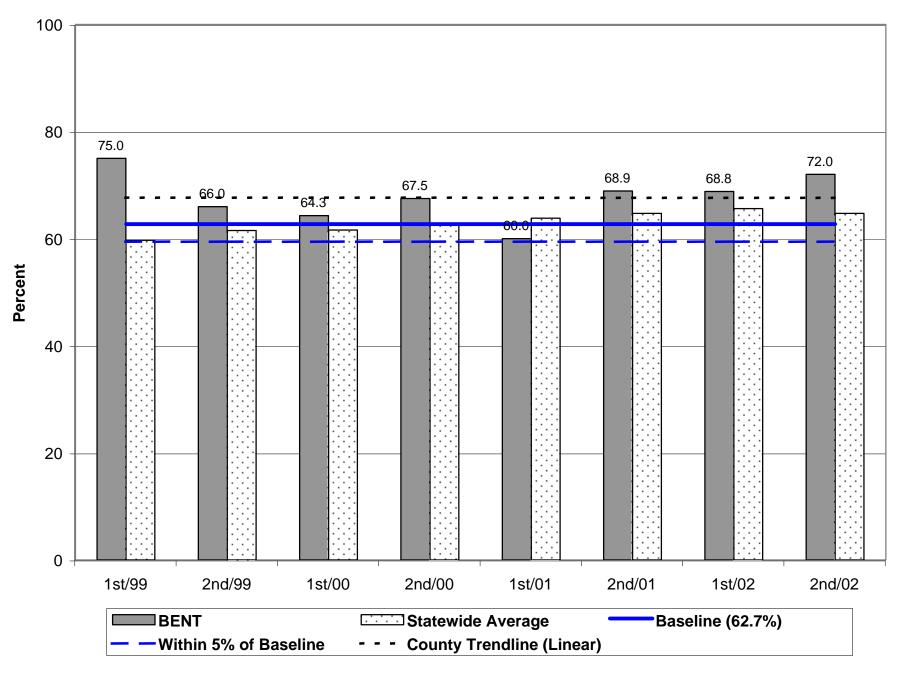
Offender Status Change Report - July through December 2002 Parole and Post Prison Supervision - Low Initial Risk Score

	Positive		Negativ	e		Neu	ıtral		
County		Inmate	Local Control	Discharge	Pct. Positive	Closed	Parole	Moved to Outcount	Total
BAKER	3	0	0	0	100.0	0	19	0	22
BENTON	5	1	2	0	62.5	0	31	0	39
CLACKAMAS	17	7	3	0	63.0	1	181	0	209
CLATSOP	0	0	1	0	0.0	0	52	0	53
COLUMBIA	4	1	2	0	57.1	1	31	0	39
COOS	11	2	2	0	73.3	3	47	0	65
CROOK	1	3	0	0	25.0	0	11	0	15
CURRY	4	1	0	0	80.0	0	16	0	21
DESCHUTES	11	5	5	0	52.4	0	117	0	138
DOUGLAS	5	1	1	0	71.4	1	75	0	83
GILLIAM	0	0	0	0	0.0	0	1	0	1
GRANT	0	0	0	0	0.0	1	3	0	4
HARNEY	0	0	0	0	0.0	0	8	0	8
HOOD RIVER	1	0	0	0	100.0	0	7	0	8
JACKSON	16	1	2	0	84.2	7	129	0	155
JEFFERSON	4	1	0	0	80.0	1	19	0	25
JOSEPHINE	26	3	1	0	86.7	3	109	0	142
KLAMATH	5	1	0	0	83.3	0	49	0	55
LAKE	0	1	0	0	0.0	0	3	0	4
LANE	41	11	14	0	62.1	1	282	0	349
	3	0	3	0	50.0	1		0	45
LINCOLN							38		
LINN	16	4	5	1	61.5	1	130	0	156
MALHEUR	10	2	2	0	71.4	0	48	0	62
MARION	28	12	10	0	56.0	2	304	0	356
MORROW	0	0	1	0	0.0	0	4	0	5
MULTNOMAH	122	30	31	0	66.7	8	784	0	975
Multnomah Central Office	14	7	4	0	56.0	0	101	0	126
Multnomah Centralized Intake	4	1	3	0	50.0	0	145	0	153
Multnomah Clean Court	0	0_	0	0	0.0	0	1	0	1
Multnomah DUII Unit	0	0	0	0	0.0	0	9	0	9
Multnomah Domestic Violence Unit	3_	0	1	0	75.0	0	13_	0	17
Multnomah East Office	15	4	3	0	68.2	0	115	0	137
Multnomah Family Services Unit	2	0	0	0	100.0	0	11	0	13
Multnomah Gresham Office	32_	2	3_	0_	86.5	0	65_	0	_ 102
Multnomah Low Limited Risk Response Team	19	1	0	0	95.0	2	42	0	64
Multnomah North Office	17	5_	9	0	54.8	2	159	0	192
Multnomah Peninsula Office	4	1	0	0	80.0	1	20	0	26
Multnomah West Office	12	9	8	0	41.4	3	103	0	135
POLK	4	1	1	0	66.7	0	50	0	56
SHERMAN	0	0	0	0	0.0	0	3	0	3
TILLAMOOK	3	3	2	0	37.5	0	26	0	34
UMATILLA	9	3	3	0	60.0	1	65	0	81
UNION	3	0	0	0	100.0	0	19	0	22
WALLOWA	1	0	0	0	100.0	0	2	0	3
WASCO	1	0	1	0	50.0	0	17	0	19
WASHINGTON	23	3	2	0	82.1	2	208	0	238
WHEELER	1	0	1	0	50.0	0	1	0	3
YAMHILL	6	3	1	0	60.0	0	59	0	69
UNASSIGNED	0	10	0	0	0.0	0	0	0	10
TOTAL	506	140	127	1	65.4	42	3,732	0	4,547

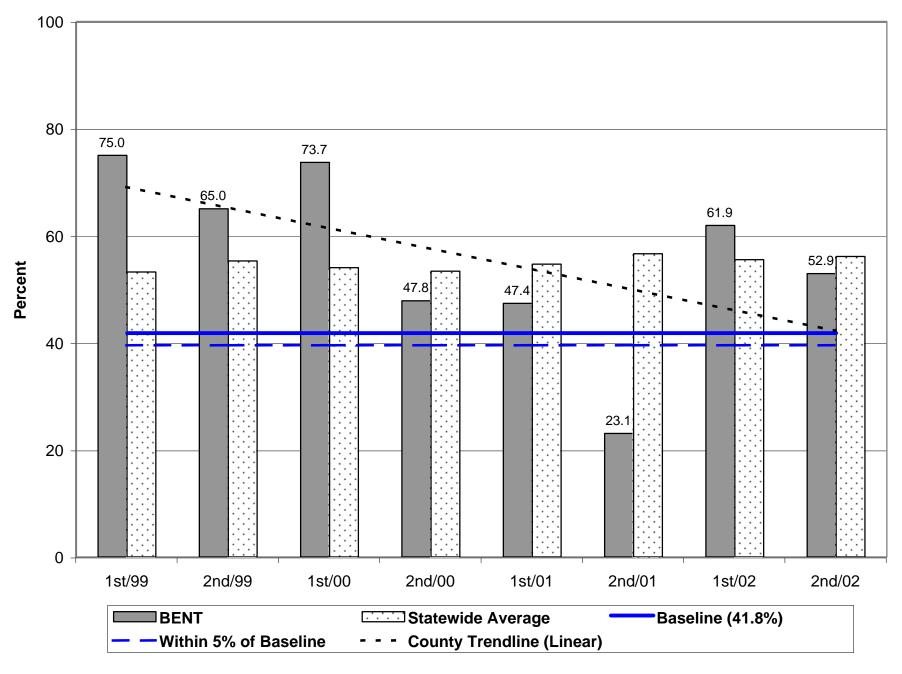
Offender Status Change Report - July through December 2002 Parole and Post Prison Supervision - No Initial Risk Score

	Positive		Negativ	e		Neutral			
County		Inmate	Local Control	Discharge	Pct. Positive	Closed	Parole	Moved to Outcount	Total
BAKER	0	1	0	0	0.0	0	11	0	12
BENTON	5	2	6	0	38.5	0	41	0	54
COMPACT	0	0	0	0	0.0	0	4	0	4
CLACKAMAS	29	3	13	0	64.4	1	116	0	162
CLATSOP	7	2	5	0	50.0	0	32	0	46
COLUMBIA	12	2	4	0	66.7	1	34	0	53
COOS	11	1	1	0	84.6	0	57	0	70
CROOK	8	1	1	0	80.0	0	20	0	30
CURRY	0	1	0	0	0.0	0	9	0	10
DESCHUTES	25	5	3	0	75.8	0	99	0	132
DOUGLAS	33	4	8	0	73.3	1	100	0	146
GILLIAM	0	0	0	0	0.0	0	2	0	2
GRANT	0	1	0	0	0.0	0	5	0	6
HARNEY	1	0	0	0	100.0	0	9	0	10
HOOD RIVER	4	0	1	0	80.0	0	7	0	12
JACKSON	49	12	22	2	57.6	3	151	0	237
JEFFERSON	5	0	1	1	71.4	1	25	0	32
JOSEPHINE	19	0	2	0	90.5	0	71	0	92
KLAMATH	7	5	3	0	46.7	1	57	0	73
LAKE	2	0	0	0	100.0	0	9	0	11
LANE	72	22	46	0	51.4	1	358	0	499
LINCOLN	11	0	6	0	64.7	0	45	0	62
LINN	23	4	5	0	71.9	0	82	0	114
MALHEUR	5	1	6	0	41.7	1	35	0	48
MARION	76	29	23	1	58.9	4	330	0	462
MORROW	5	1	2	0	62.5	0	8	0	16
MULTNOMAH	217	83	119	4	51.3	12	792	0	1,223
Multnomah CCC Parole Transition Project	1	0	0	0	100.0	0	0	0	1
Multnomah Central Office	39	17	22	1	49.4	3	129	0	210
Multnomah Centralized Intake	3	8	5	0	18.8	0	174	0	190
Multnomah Clean Court	0	0	3_	0	0.0	0	1	0	4
Multnomah DUII Unit	2	0	0	0	100.0	0	8	0	10
Multnomah Domestic Violence Unit	10	0	2	0	83.3	0	41	0	53
Multnomah East Office	39	10	21	0	55.7	0	82	0	152
Multnomah Family Services Unit	3	0	2	0	60.0	0	9	0	14
Multnomah Gresham Office	24	8	6	0	63.2	2	62	0	102
Multnomah Low Limited Risk Response Team	10	0	0	0	100.0	0	18	0	28
Multnomah North Office	36	22	28	1	41.4	2	129	0	217
Multnomah Northwest	0	0	0	0	0.0	0	0	0	
Multnomah Peninsula Office	13	3	6	0	59.1	1	40	0	63
Multnomah Southeast	0	0_	0	0_	0.0	0	1_	0	1
Multnomah Southwest	0	0	0	0	0.0	0	0	0	
Multnomah West Office	37	15	24	2	47.4	4	98	0	178
POLK	9	3	3	0	60.0	0	26	0	41
SHERMAN	0	0	0	0	0.0	0	2	0	2
TILLAMOOK	6	1	0	0	85.7	0	40	0	47
UMATILLA	17	16	21	0	31.5	0	67	0	121
UNION	3	1	1	0	60.0	0	18	0	23
WALLOWA	0	0	0	0	0.0	0	1	0	1
WASCO	12	0	1	0	92.3	2	31	0	46
WASHINGTON	54	16	39	2	48.6	3	259	0	371
WHEELER	0	0	0	0	0.0	0	1	0	1
YAMHILL	15	5	4	1	60.0	0	56	0	80
UNASSIGNED	1	12	0	0	7.7	0	10	0	23
TOTAL	960	317	465	15	54.6	43	3,812	0	5,597

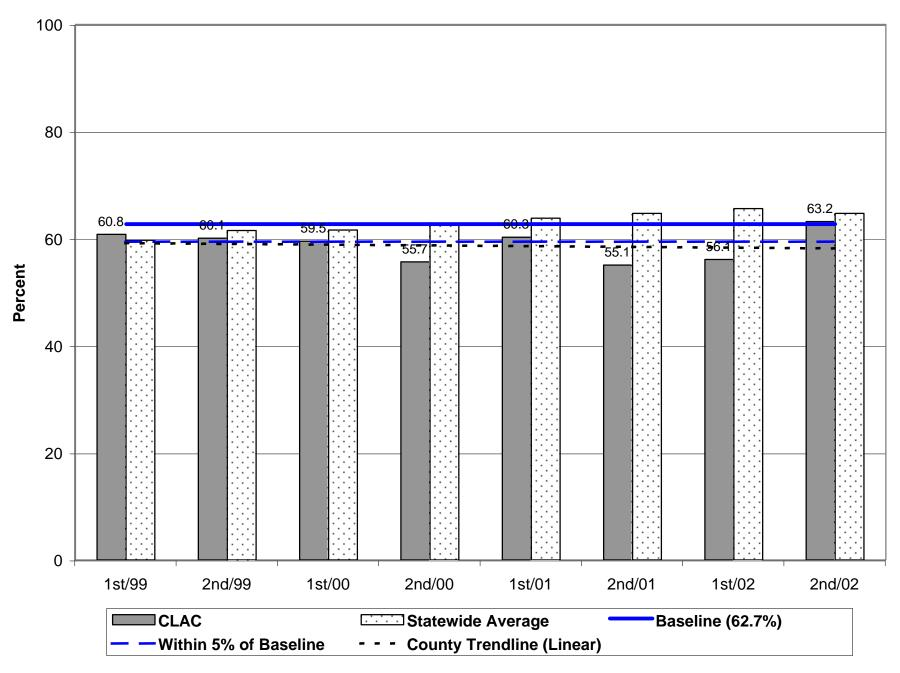
Probation Positive Case Closures - 2nd Half 2002



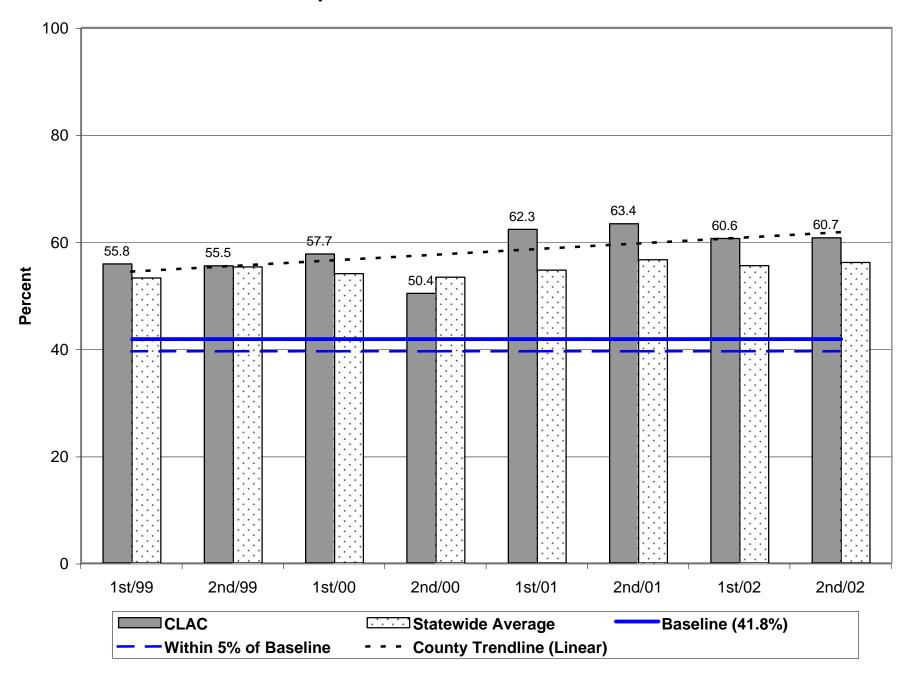
Parole/Post-Prison Supervision Positive Case Closures - 2nd Half 2002

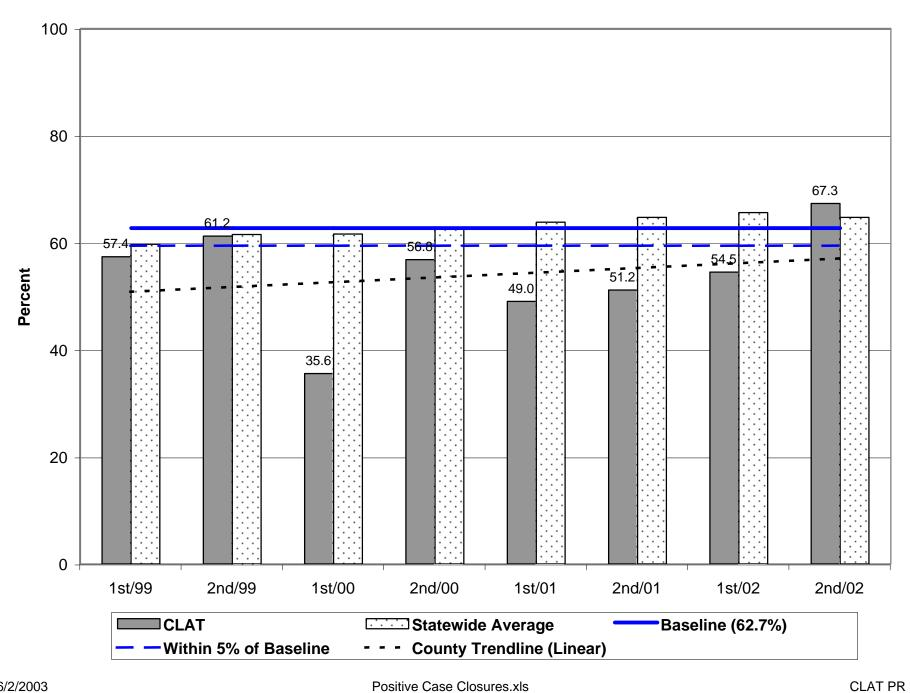


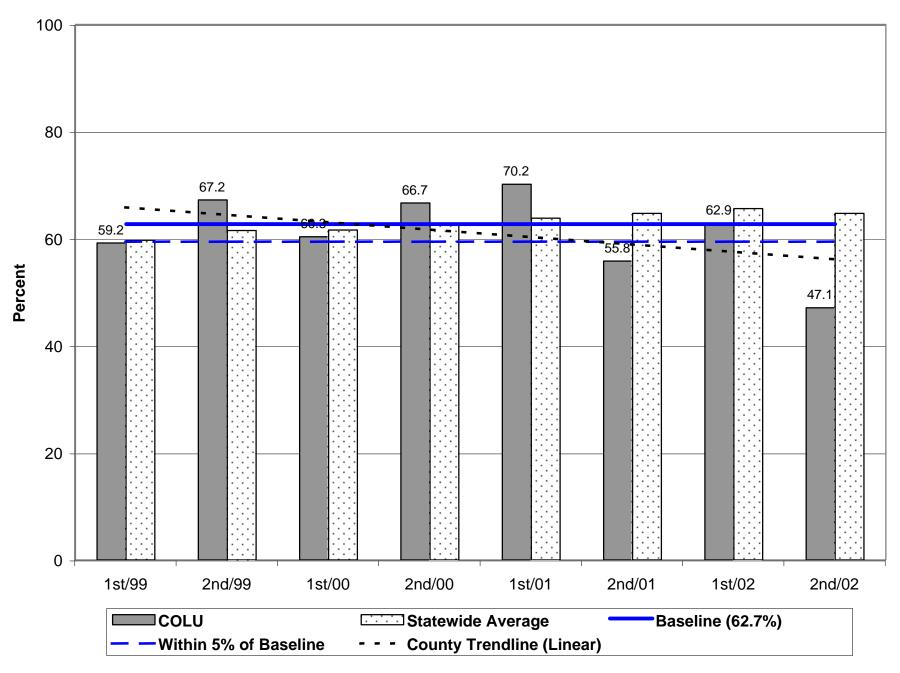
Probation Positive Case Closures - 2nd Half 2002

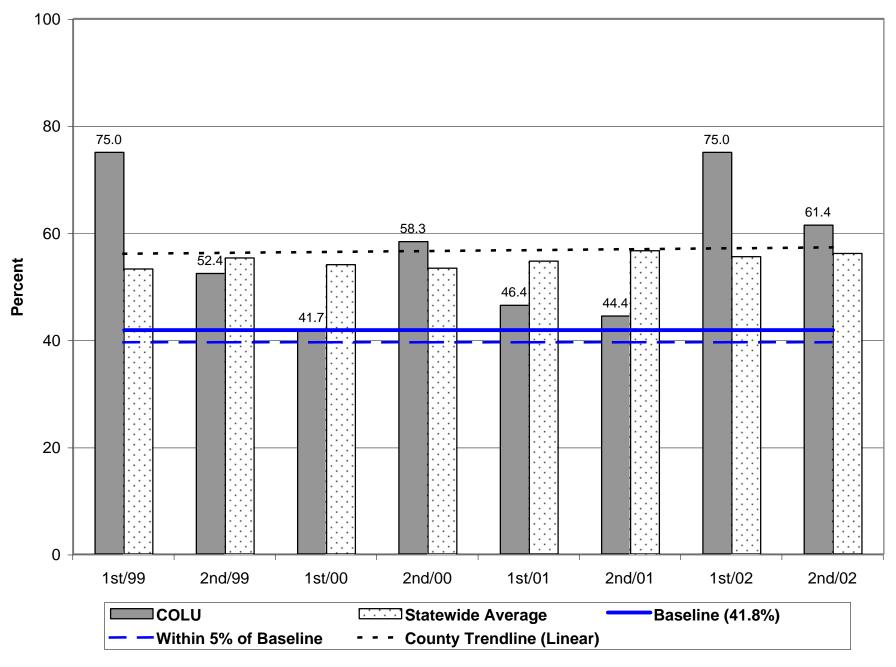


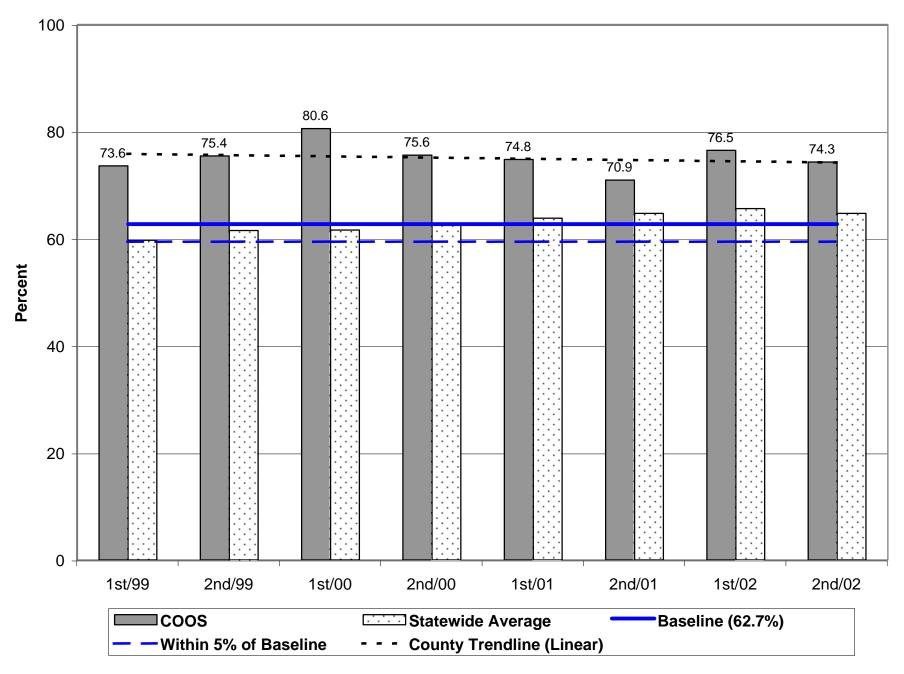
Parole/Post-Prison Supervision Positive Case Closures - 2nd Half 2002

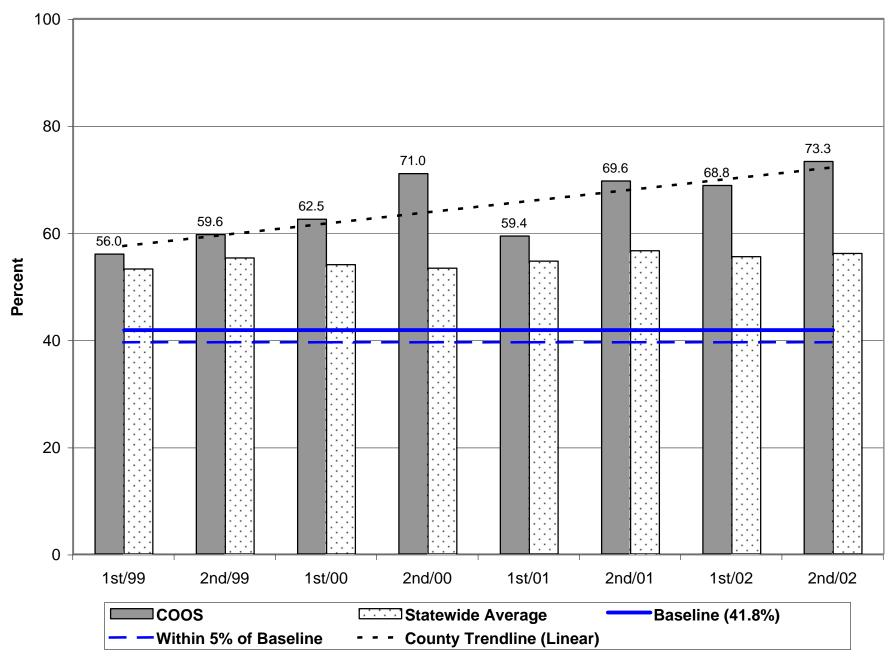


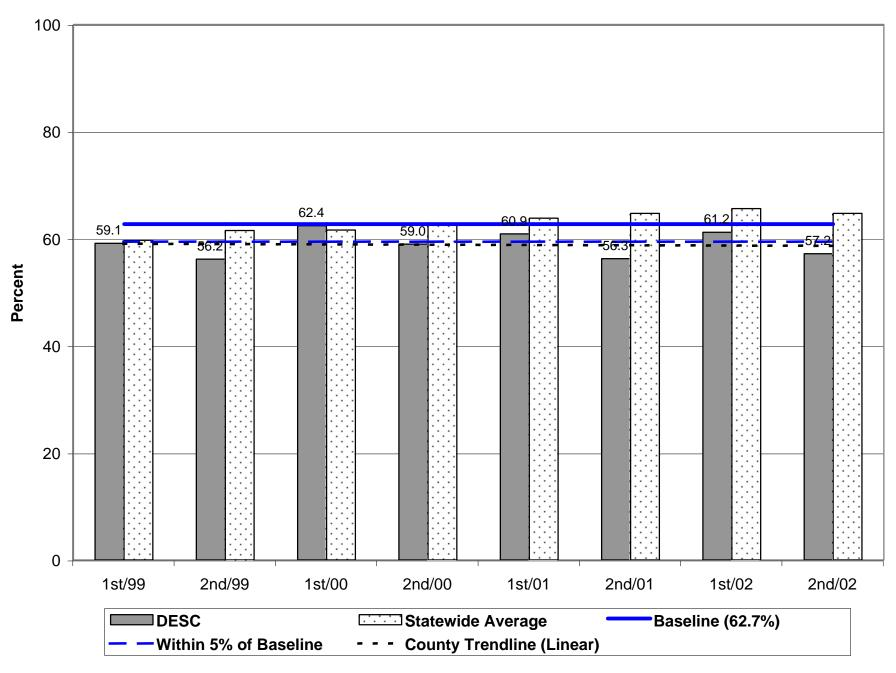


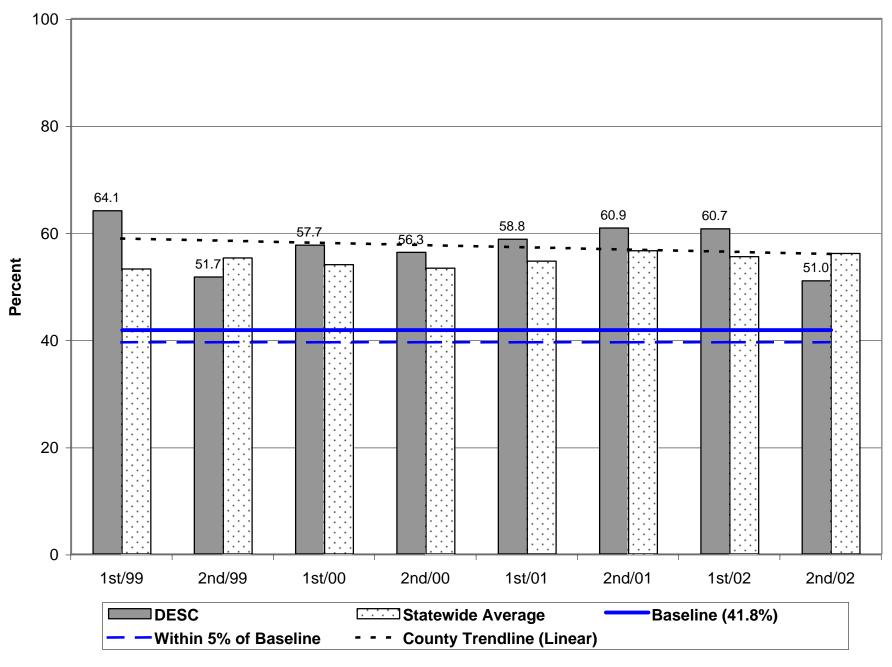


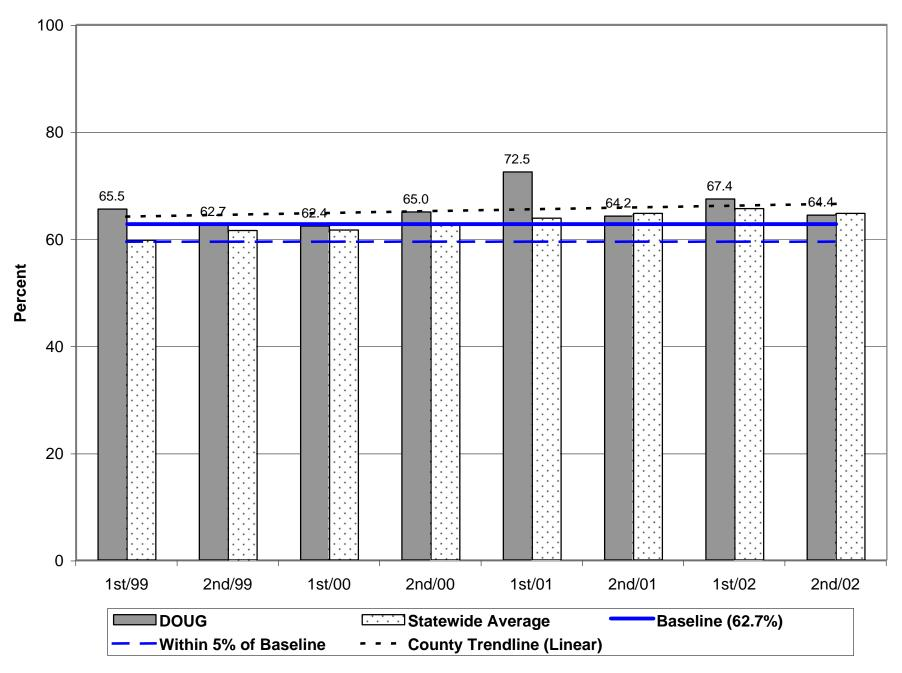


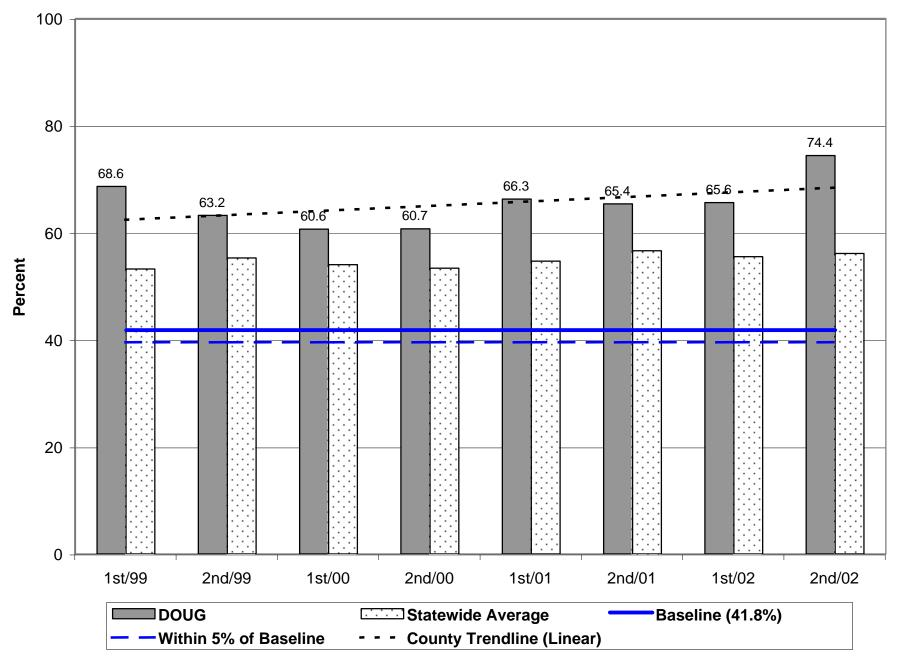


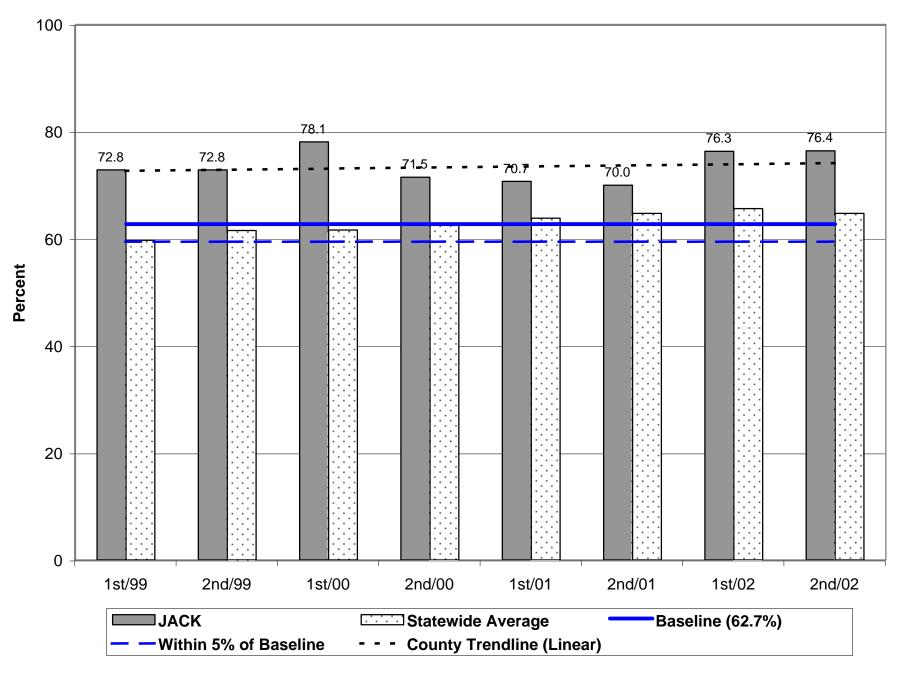


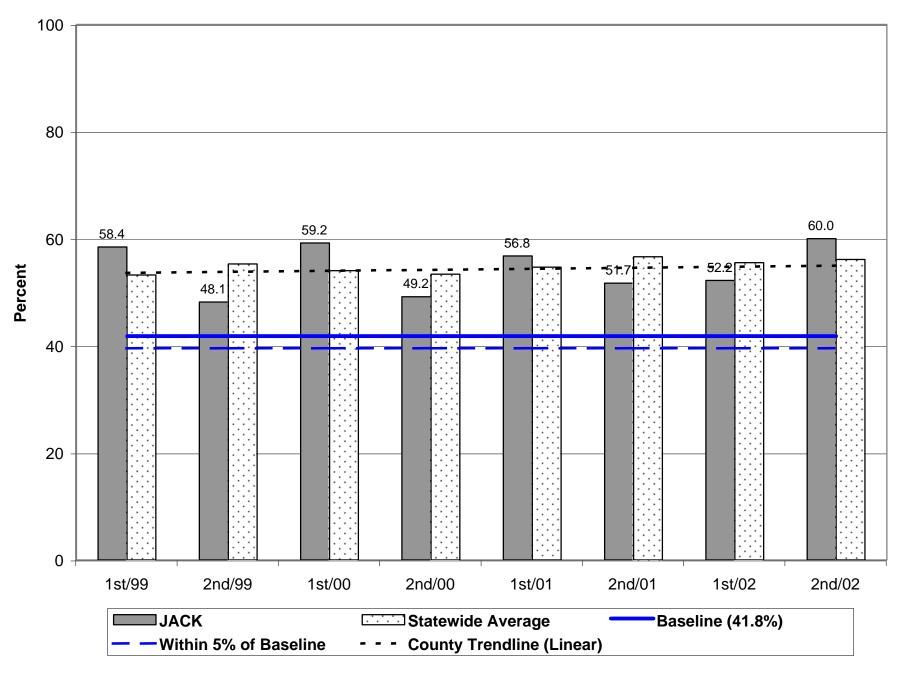


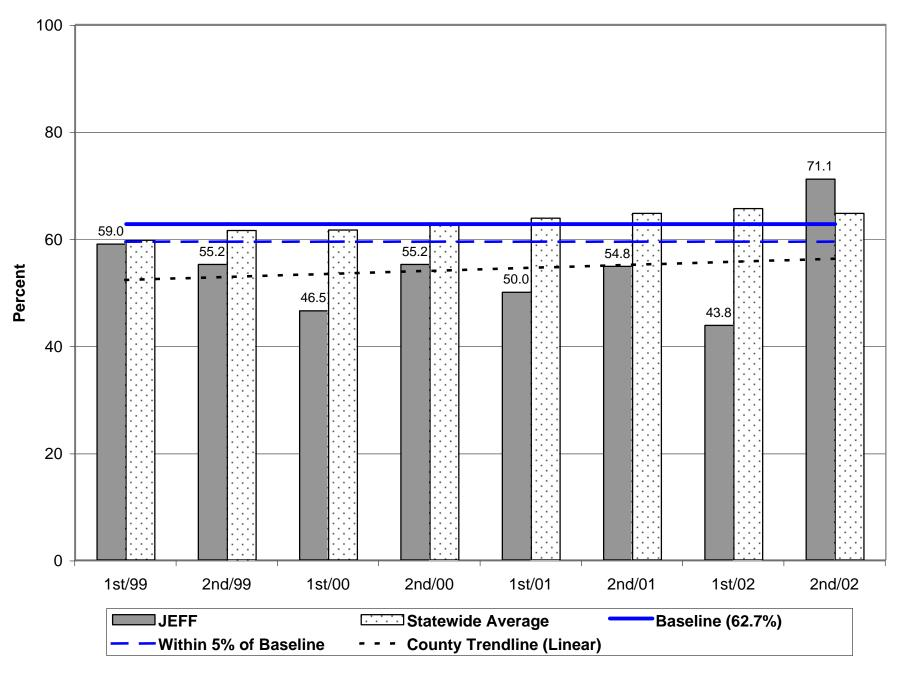


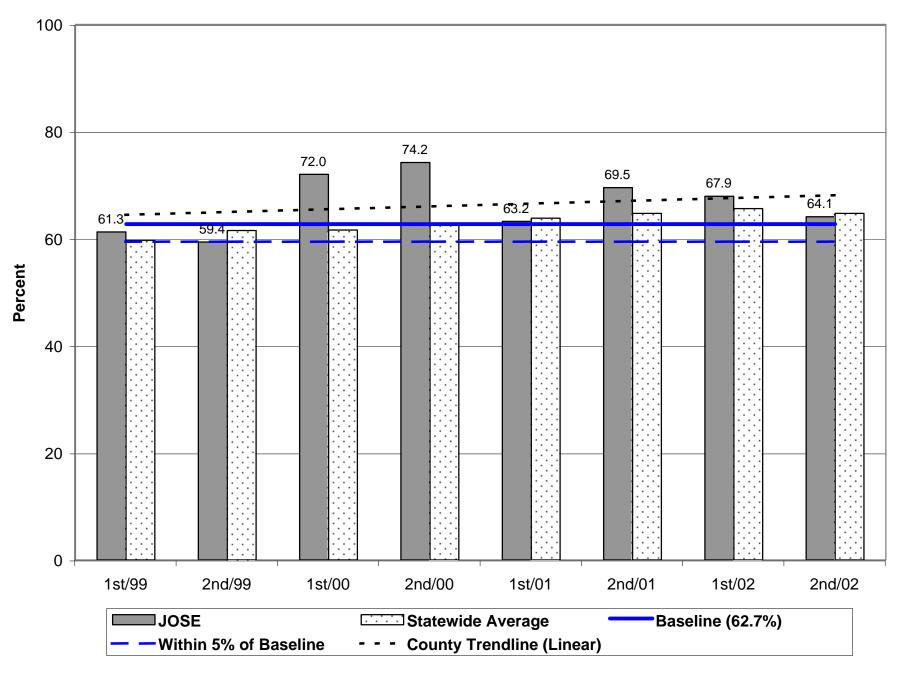


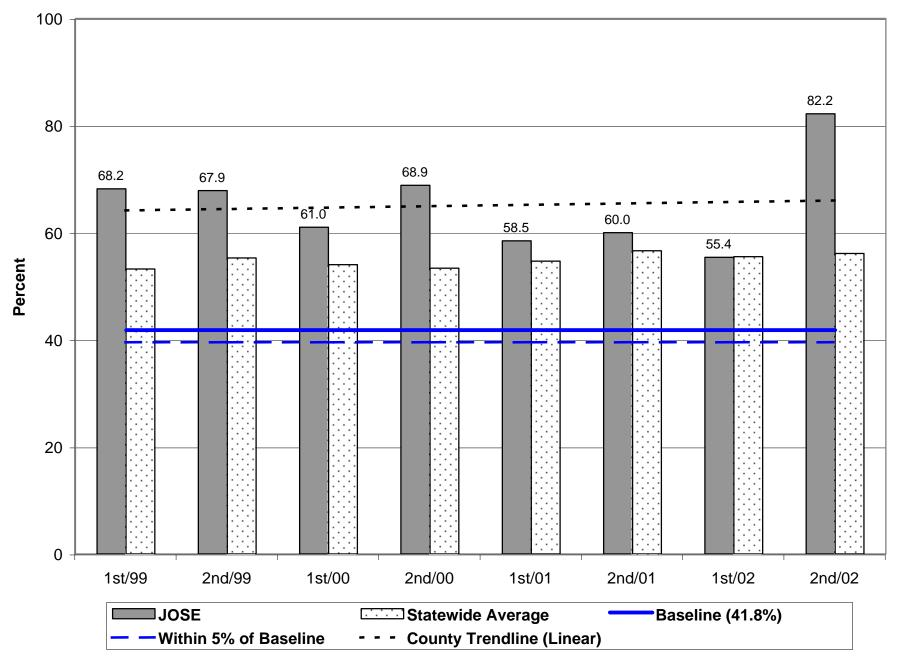


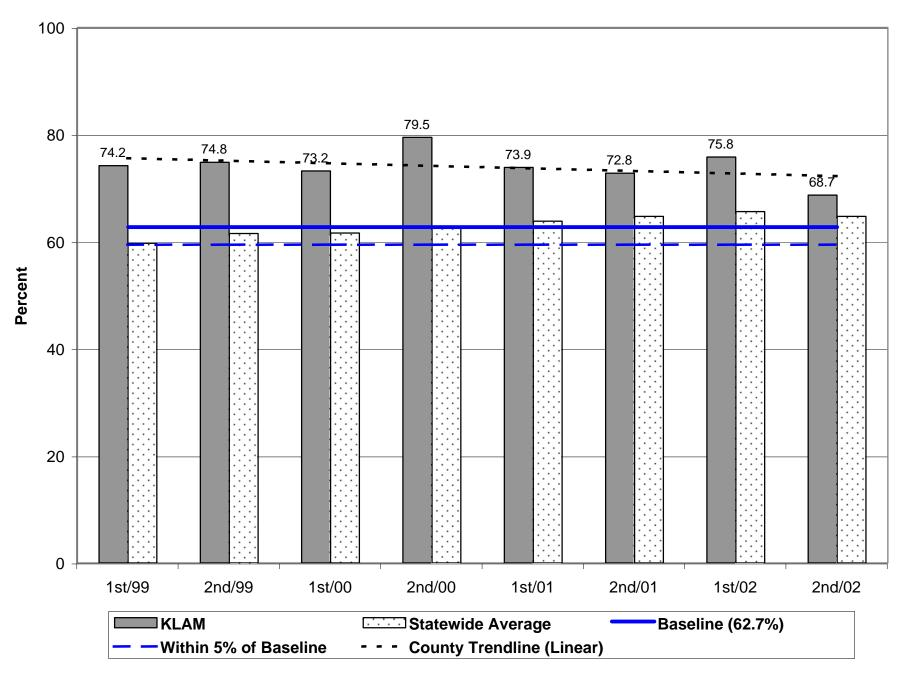


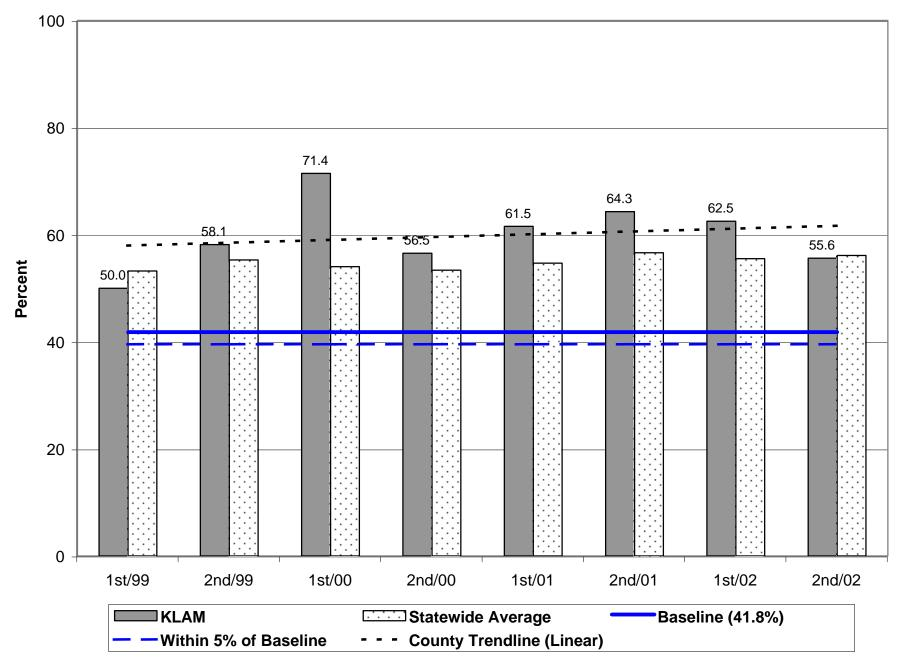


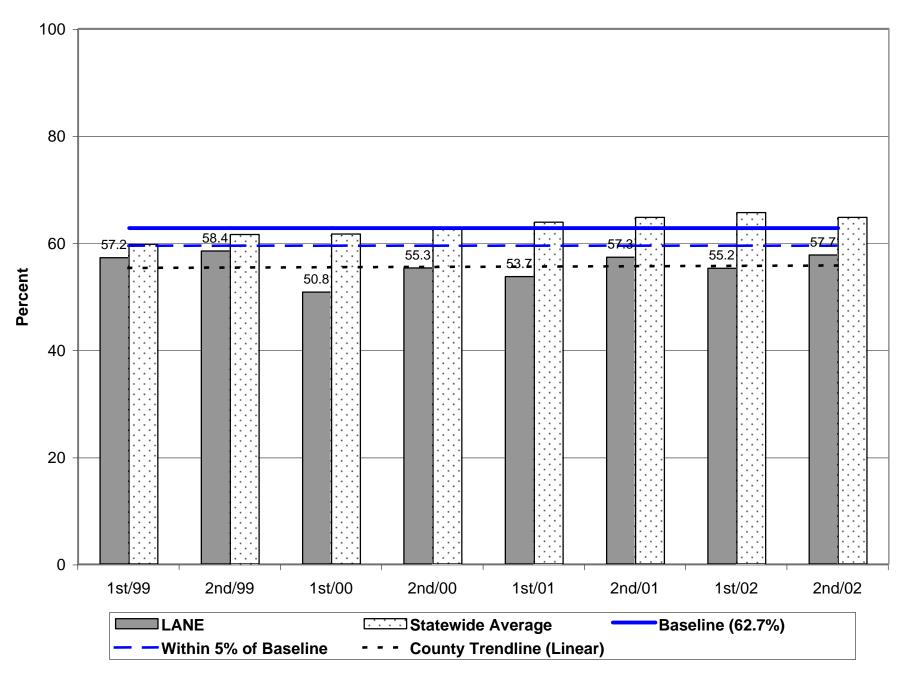


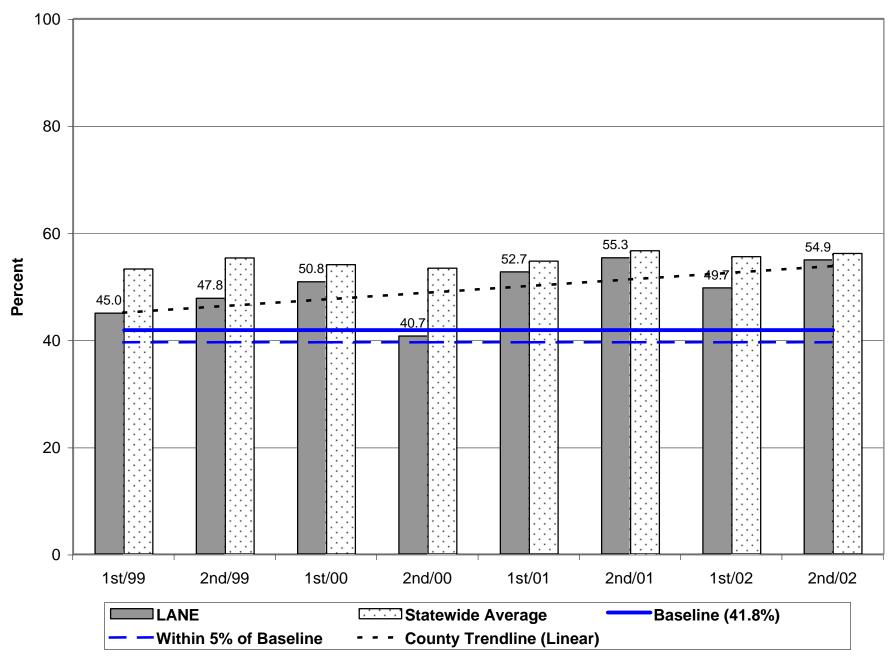


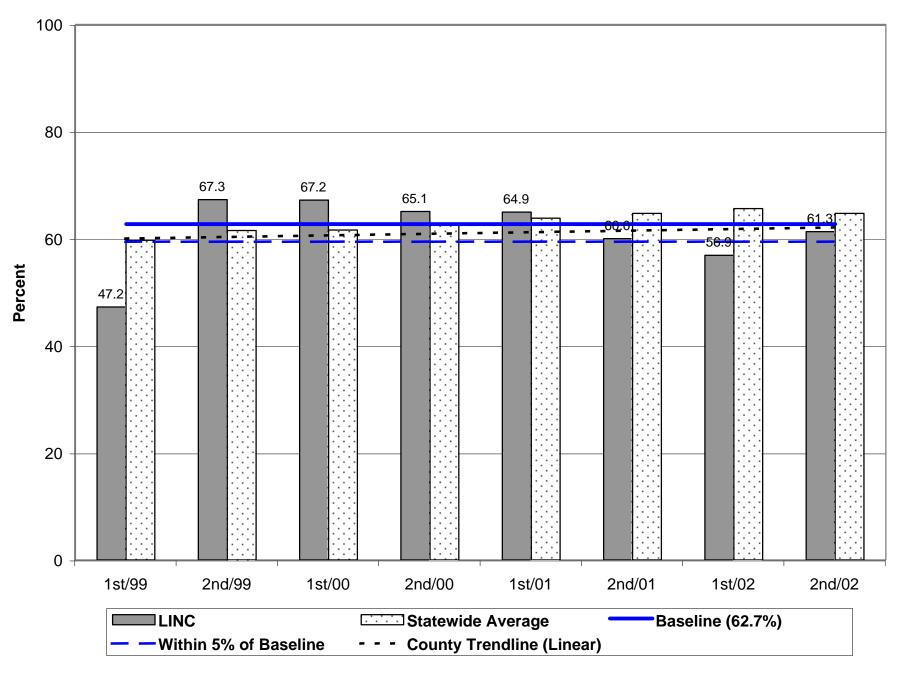


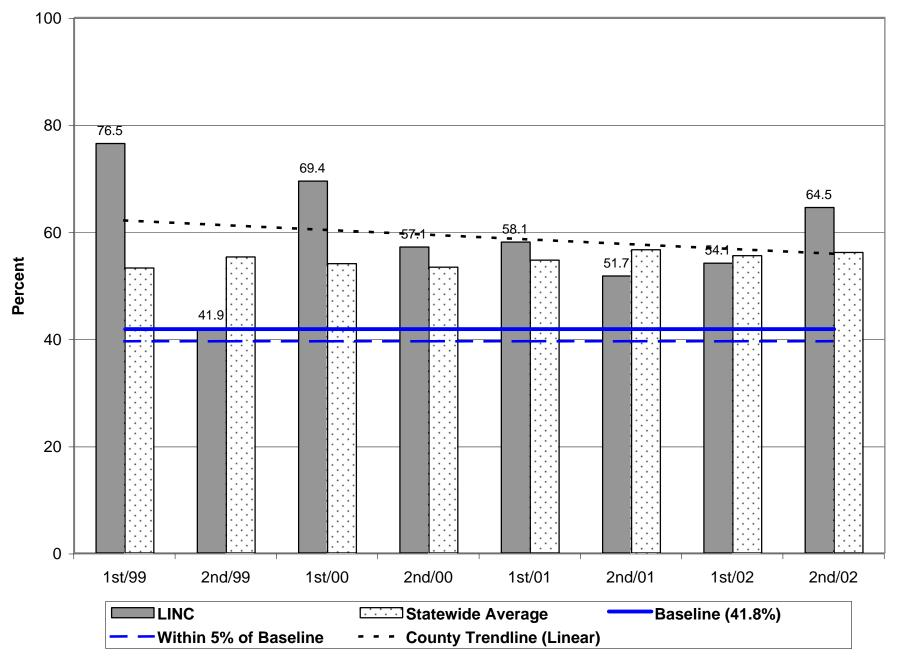


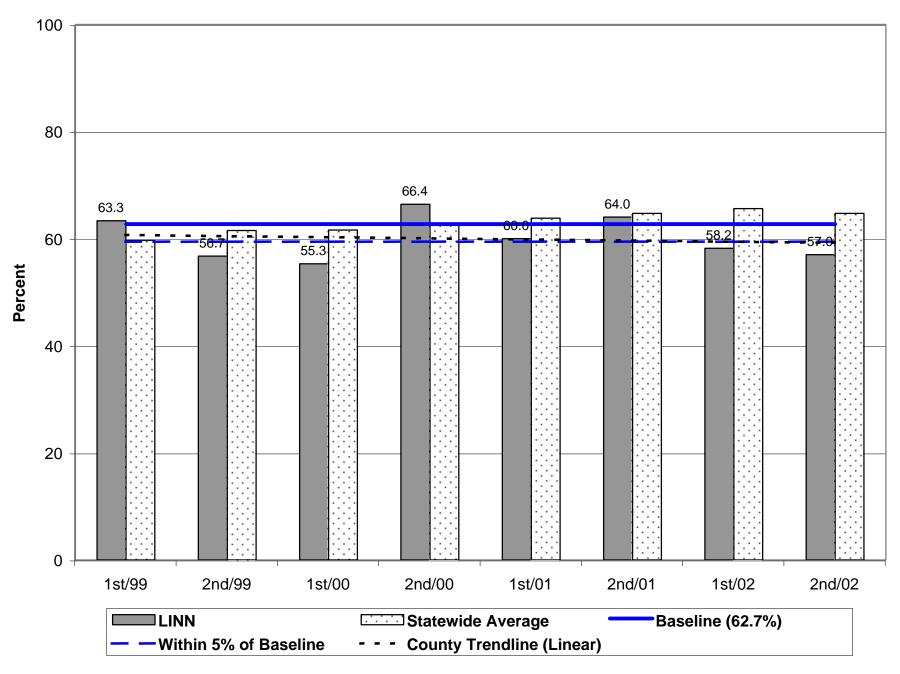


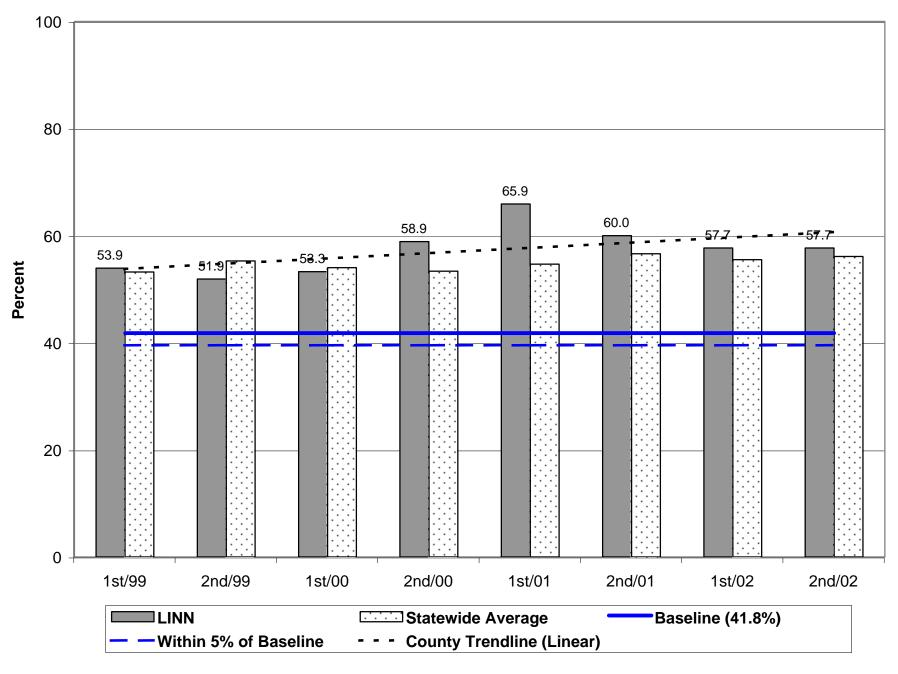


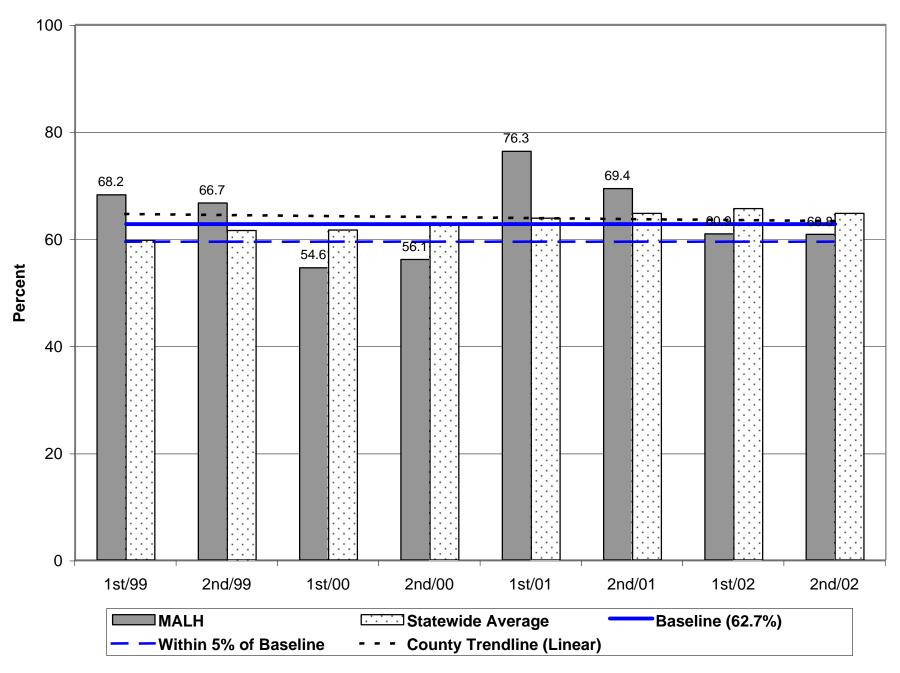


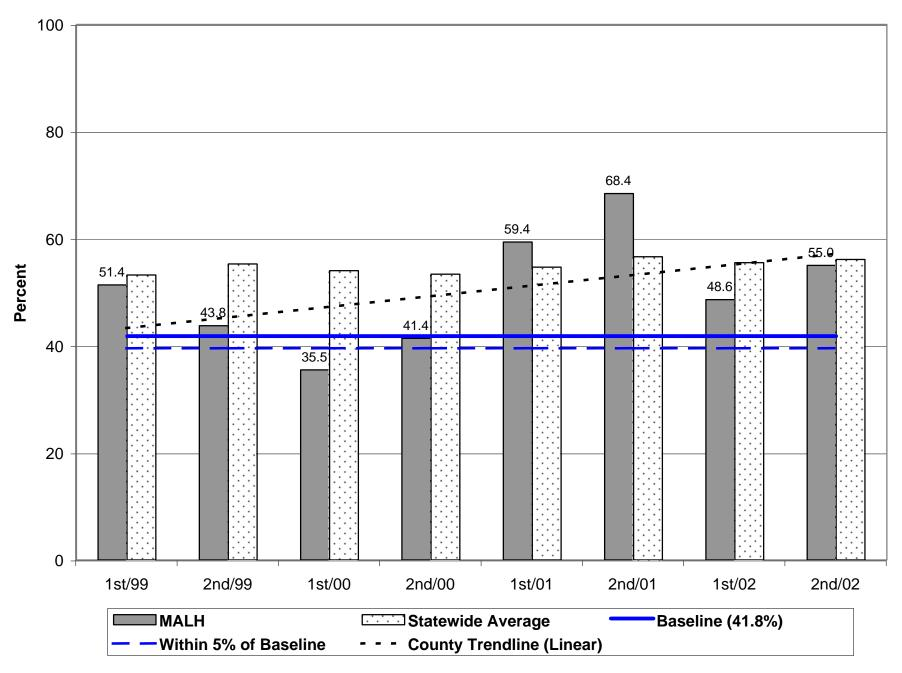


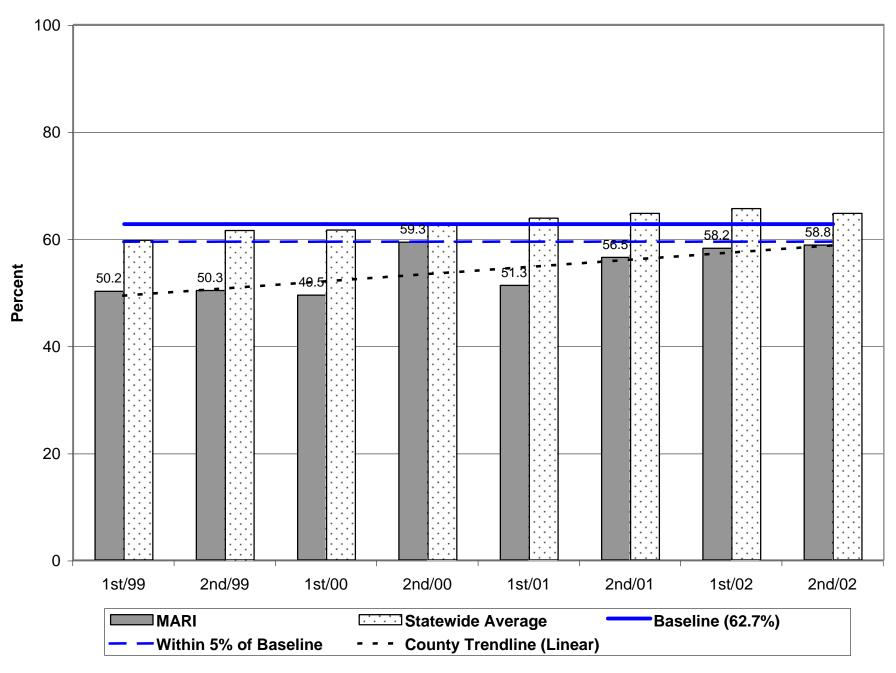


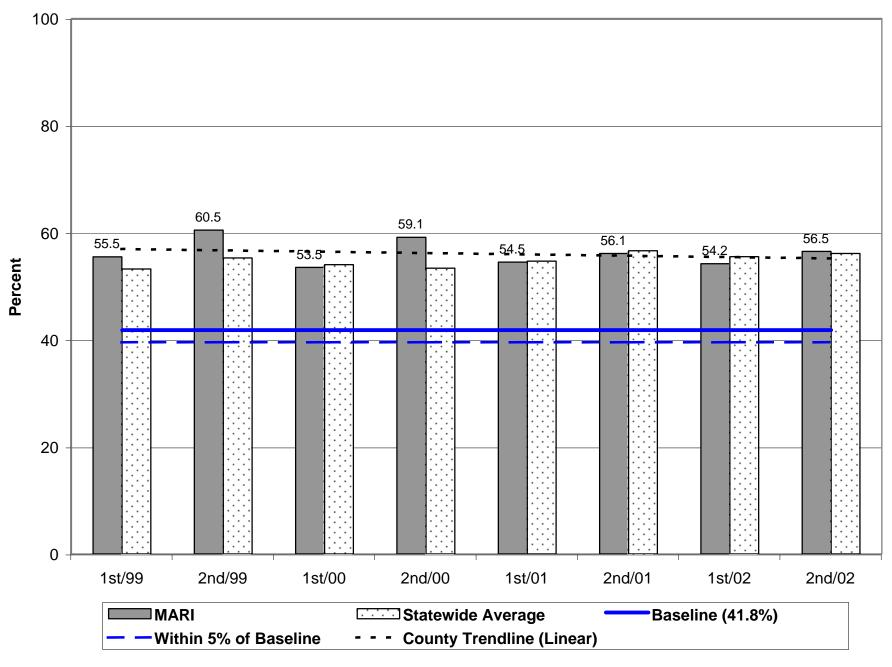


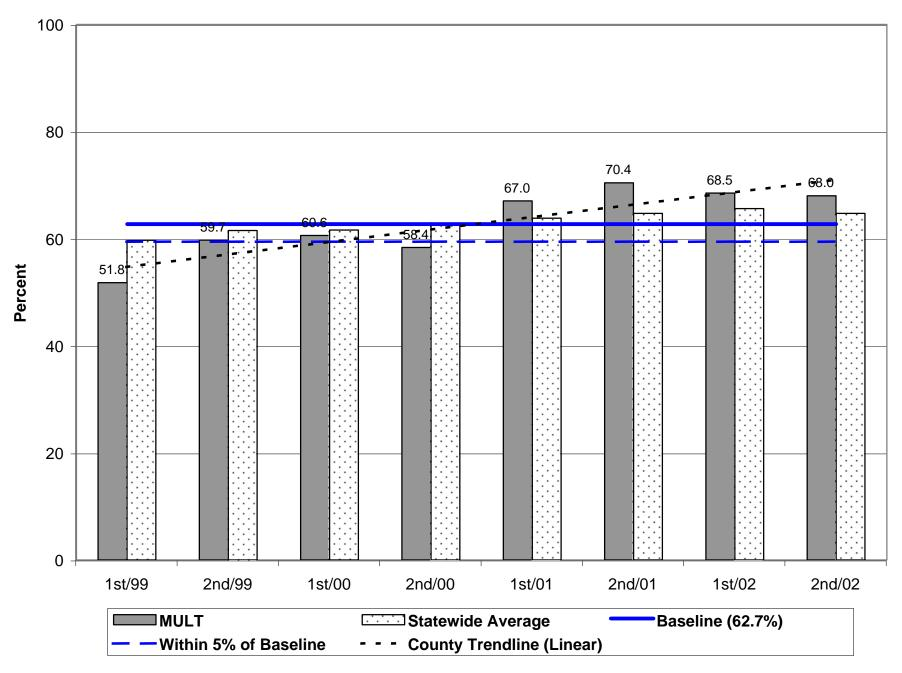


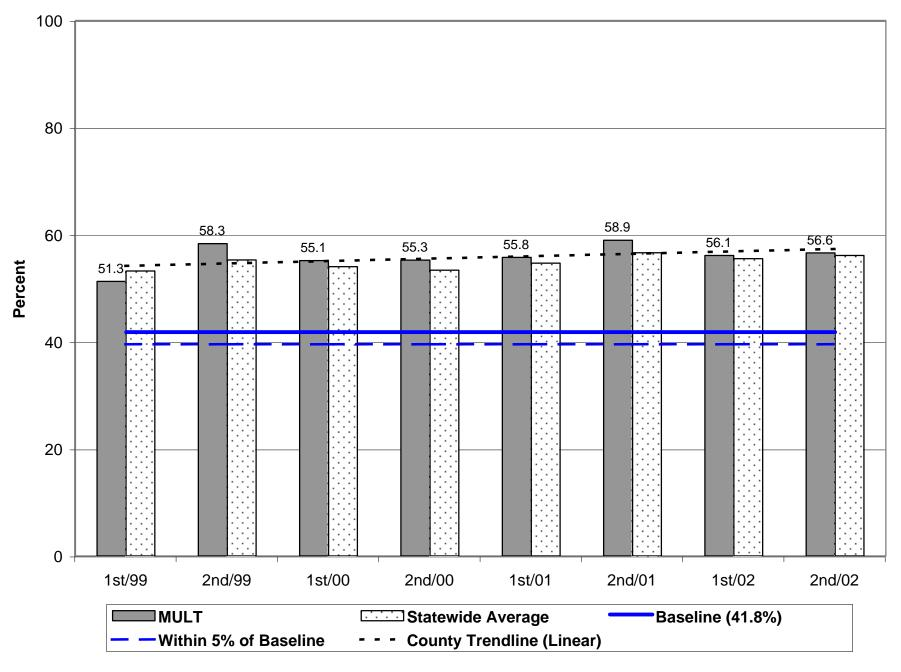


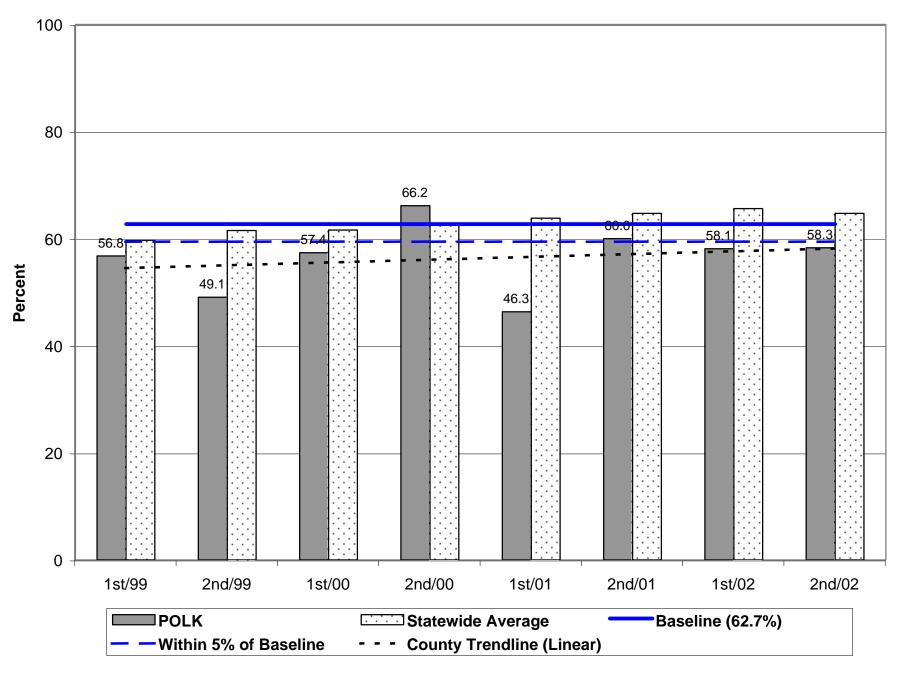


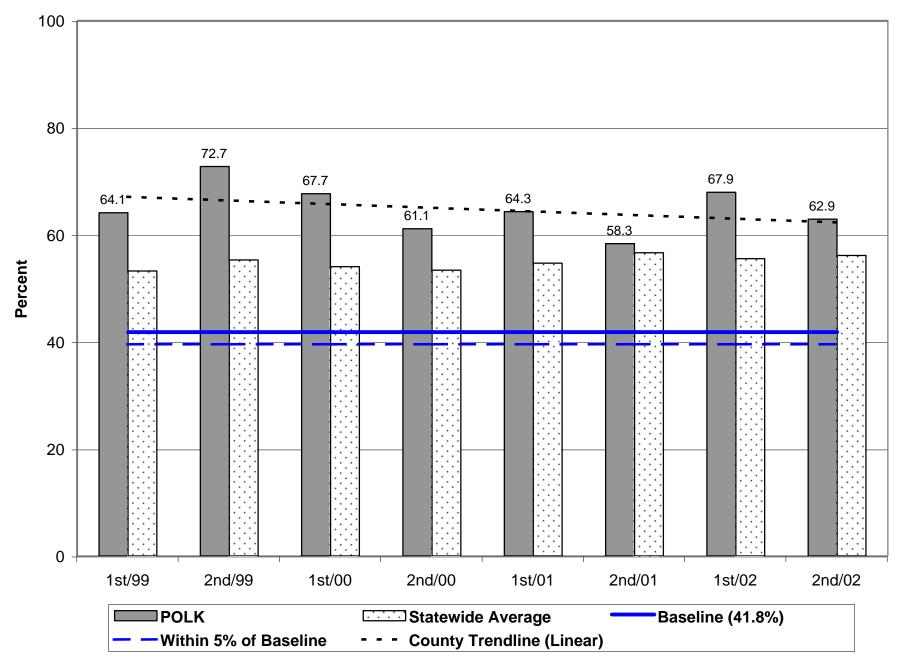


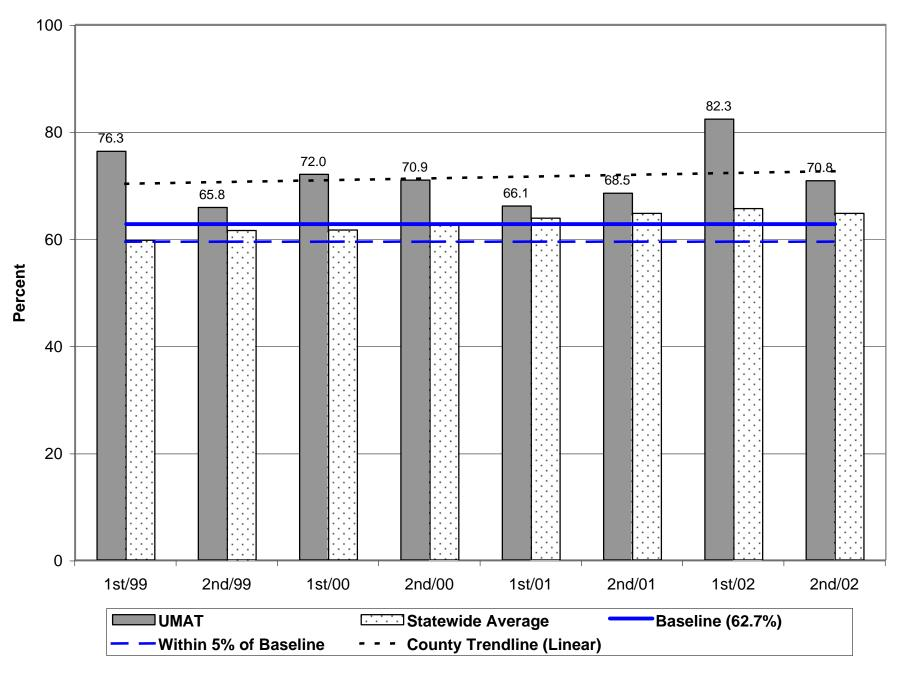


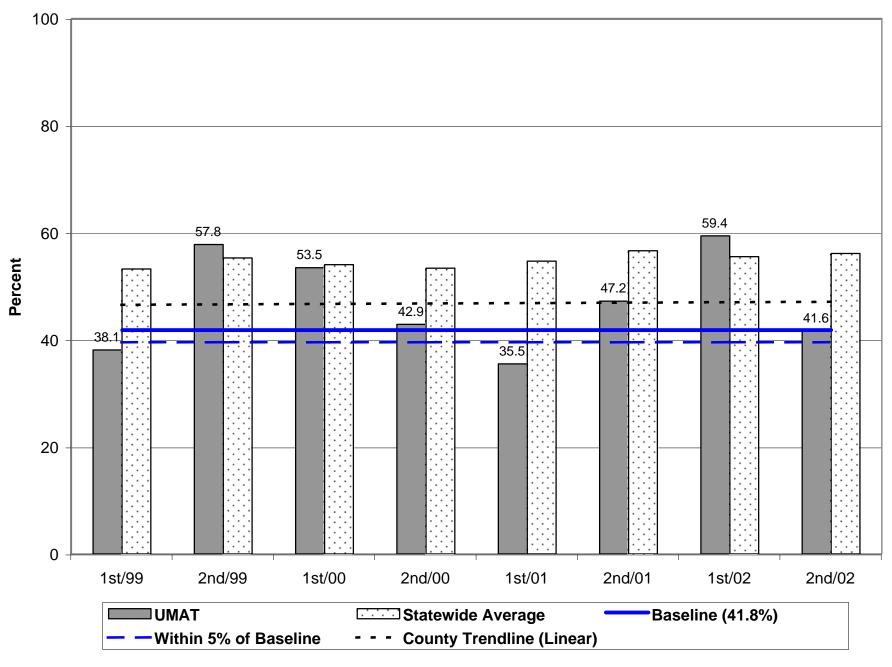


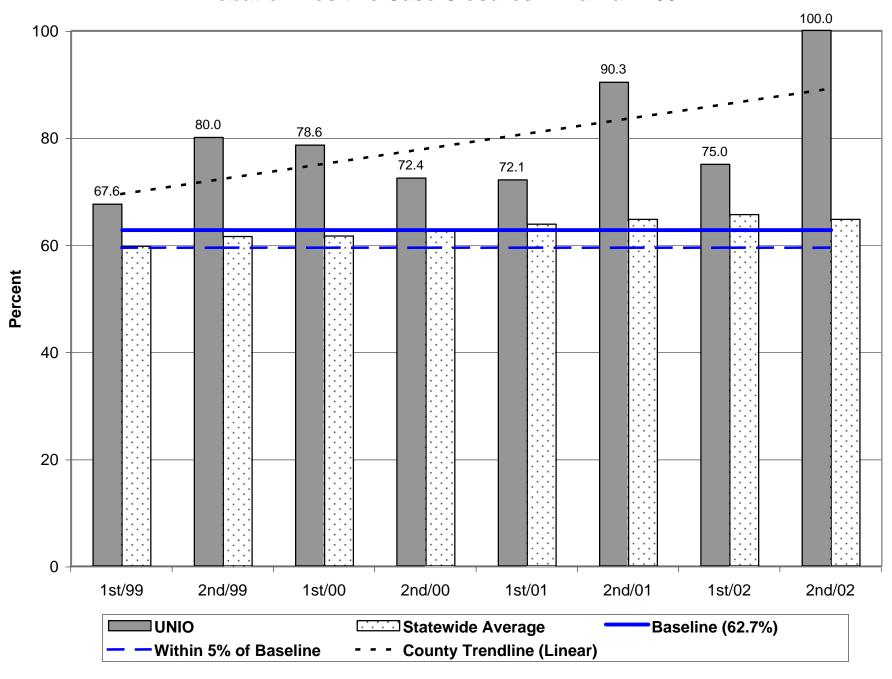


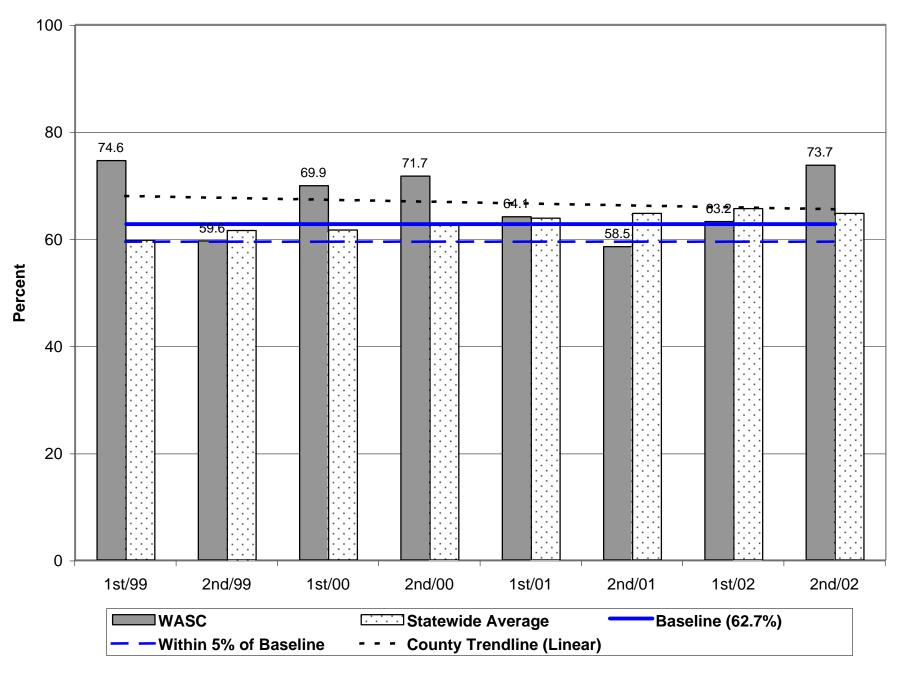


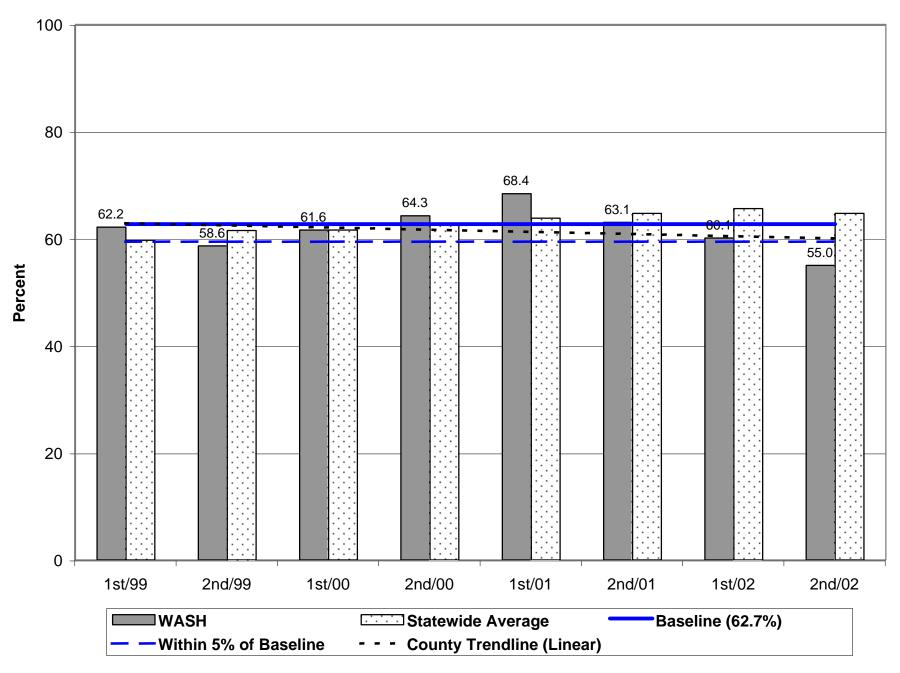


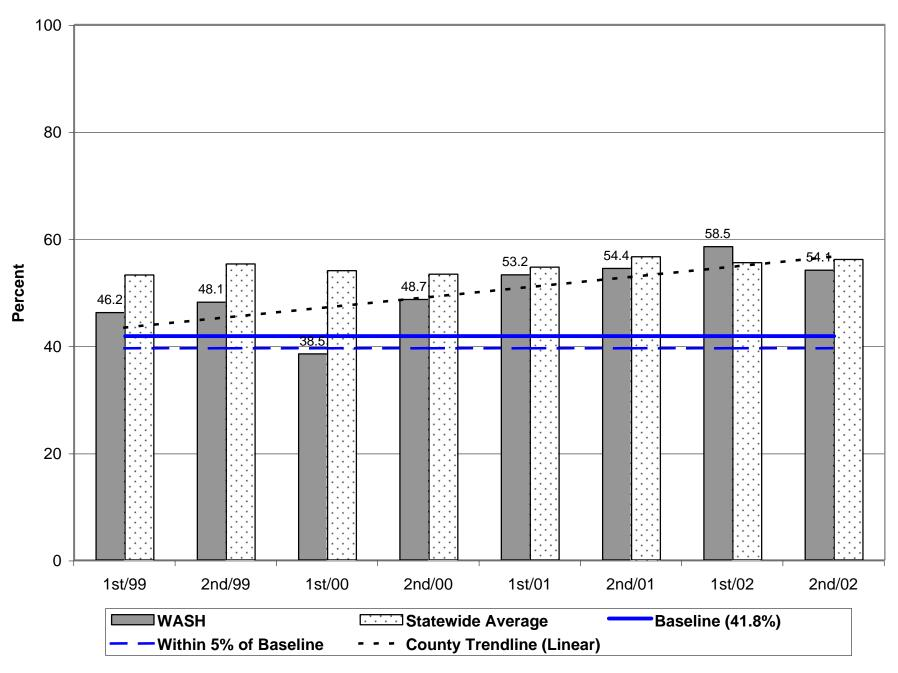




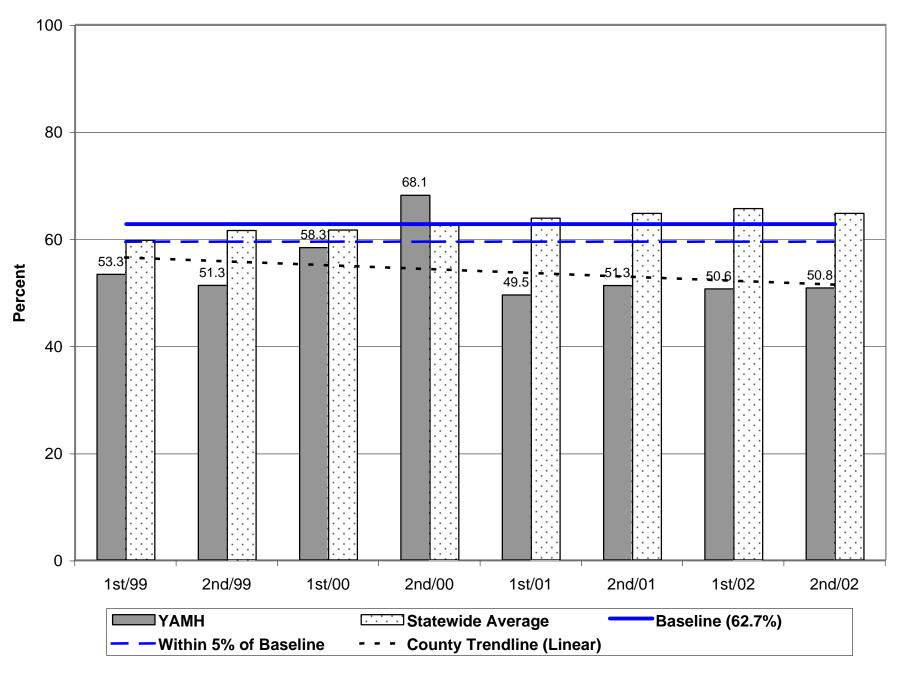




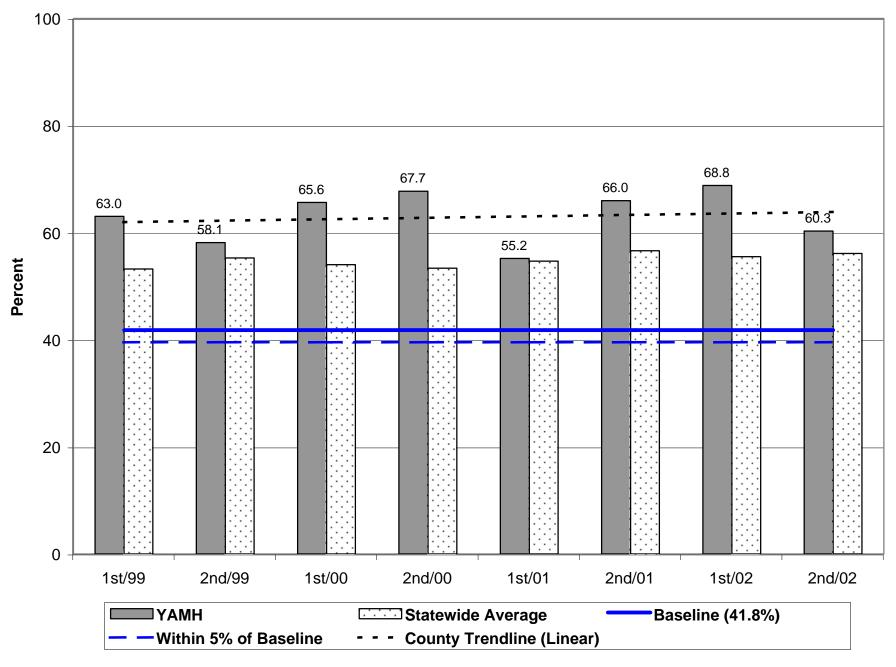




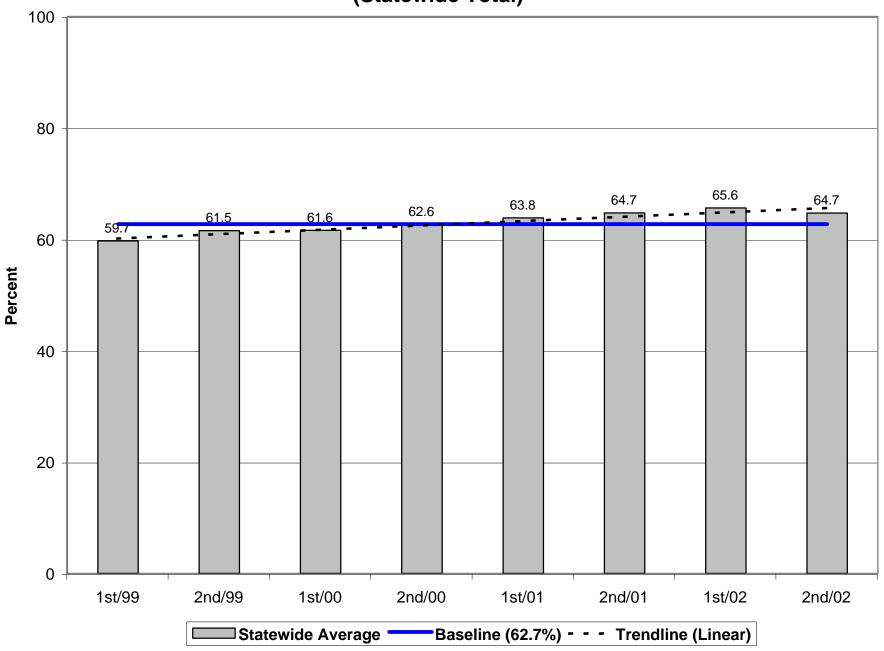
Probation Positive Case Closures - 2nd Half 2002



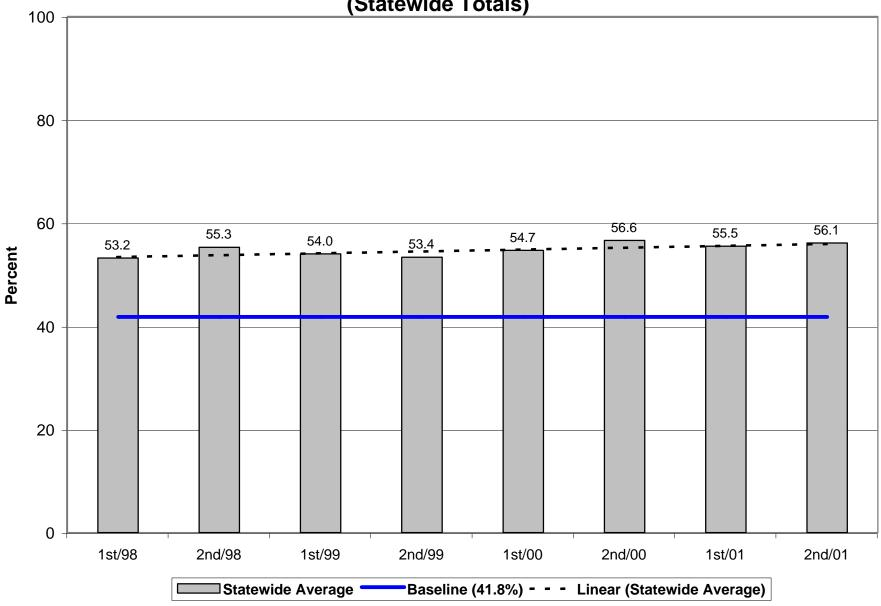
Parole/Post-Prison Supervision Positive Case Closures - 2nd Half 2002



Probation Positive Case Closures throught 2nd Half 2002 (Statewide Total)

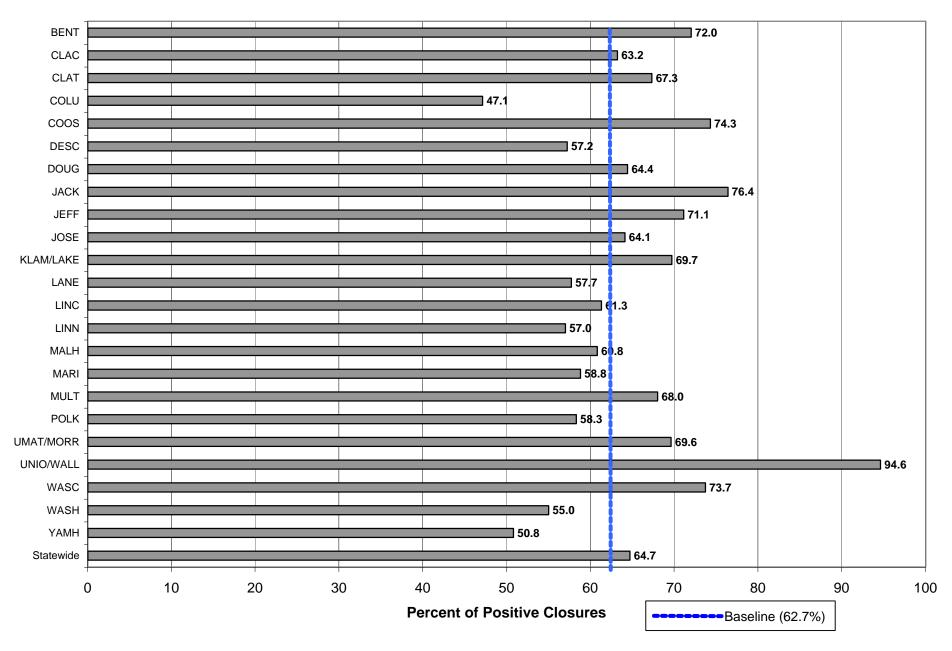


Parole/Post-Prison Supervision Positive Case Closures through 1st Half 2002 (Statewide Totals)



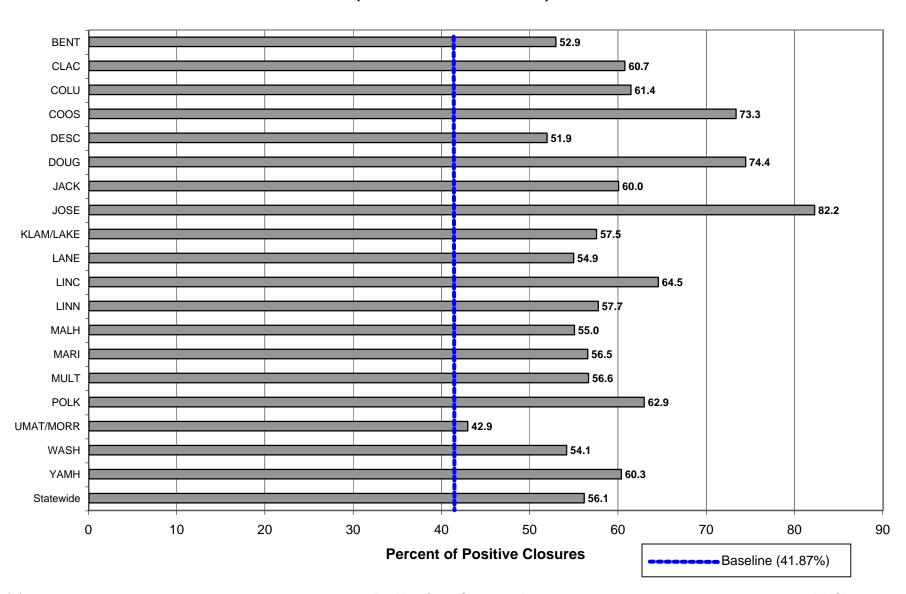
Probation Positive Case Closures by County for 2nd Half 2002

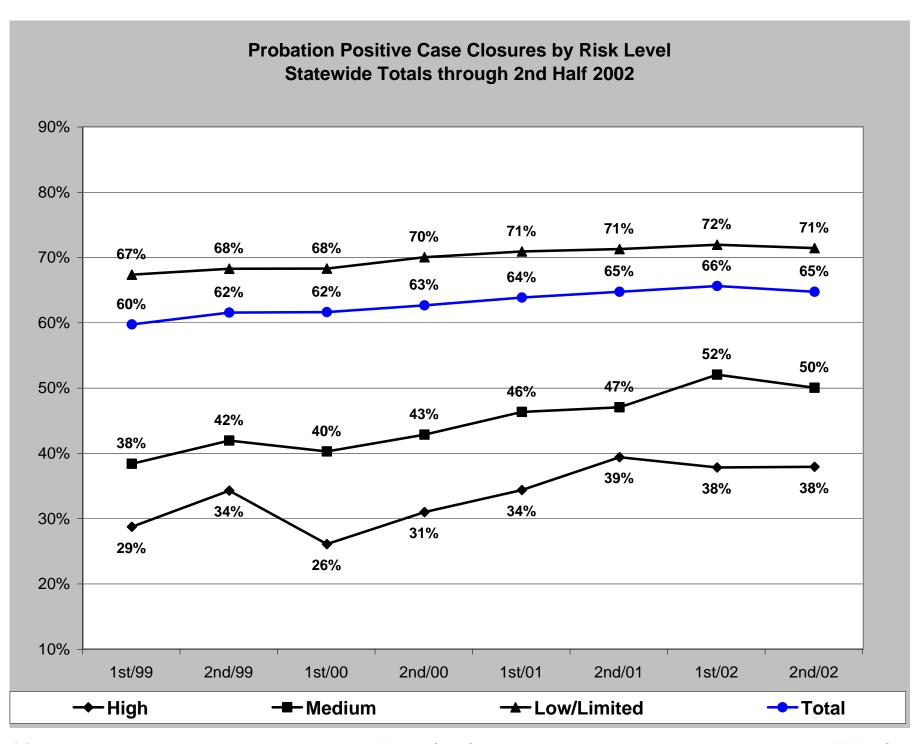
(Number of Closures >30)

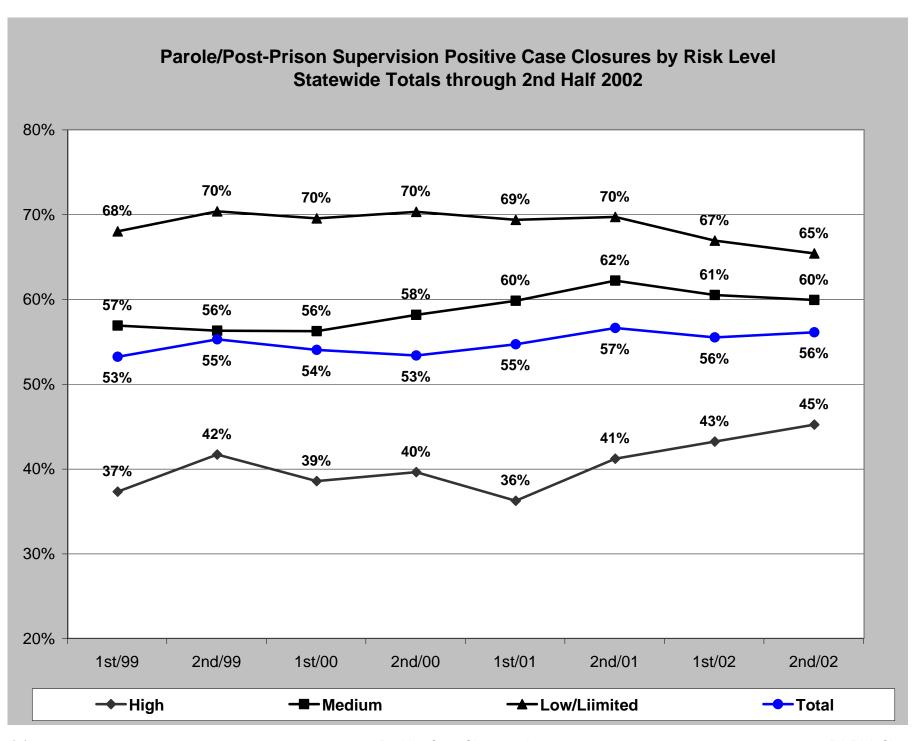


Parole/Post-Prison Supervision Positive Case Closures by County for 2nd Half 2002

(Number of Closures >30)







Shaded numbers are the combined total abscond rates for high risk cases

		High Risk	High Risk	High Risk	Other Risk	Other Risk	Other Risk	Total
		Absconds		Abscond Rate			Abscond Rate	
			Pool*	(%)		Pool*	(%)	(%)
BAKER	Parole/PPS	0	15	0.0	1	42	2.4	1.8
DANEK	Probation	0	19	0.0	1	129	0.8	0.7
	Total	0	34	0.0	2	171	1.2	1.0
	Total		34	0.0		171	1.2	1.0
BENTON	Parole/PPS	7	76	9.2	4	97	4.1	6.4
	Probation	10	93	10.8	16	310	5.2	6.5
	Total	17	169	10.1	20	407	4.9	6.4
CLACKAMAS	Parole/PPS	69	349	19.8	38	537	7.1	12.1
	Probation	31	153	20.3	64	1125	5.7	7.4
	Total	100	502	19.9	102	1662	6.1	9.3
CLATCOD	Danala/DDC	200	70	25.0	47	407	40.4	47.0
CLATSOP	Parole/PPS	20	78	25.6	17	137	12.4	17.2
	Probation	6	30	20.0	8	289	2.8	4.4
	Total	26	108	24.1	25	426	5.9	9.6
COLUMBIA	Parole/PPS	13	86	15.1	8	126	6.3	9.9
	Probation	5	69	7.2	16	314	5.1	5.5
	Total	18	155	11.6	24	440	5.5	7.1
coos	Parole/PPS	33	149	22.1	10	170	5.9	13.5
0000	Probation	20	98	20.4	23	458	5.0	7.7
	Total	53	247	21.5	33	628	5.3	9.8
CROOK	Parole/PPS	6	54	11.1	1	42	2.4	7.3
	Probation	1	11	9.1	4	130	3.1	3.5
	Total	7	65	10.8	5	172	2.9	5.1
CURRY	Parole/PPS	2	18	11.1	2	45	4.4	6.3
	Probation	5	55	9.1	18	192	9.4	9.3
	Total	7	73	9.6	20	237	8.4	8.7
DESCHUTES	Parole/PPS	31	228	13.6	24	414	5.8	8.6
	Probation	9	98	9.2	40	917	4.4	4.8
	Total	40	326	12.3	64	1331	4.8	6.3
DOUGLAS	D I - /DDO	50	000	00.4	04	000	7.0	444
	Parole/PPS	58	262	22.1	21	298	7.0	14.1
	Probation	5	135	3.7	23	819	2.8	2.9
	Total	63	397	15.9	44	1117	3.9	7.1
GILLIAM	Parole/PPS	0	3	0.0	0	3	0.0	0.0
	Probation	0	0	0.0	2	24	8.3	8.3
	Total	0	3	0.0	2	27	7.4	6.7
GRANT	Parole/PPS	1	7	14.3	1	12	8.3	10.5
	Probation	0	2	0.0	0	47	0.0	0.0
	Total	1	9	11.1	1	59	1.7	2.9
LIADNEY	Dor-1-/DD0		40	16.7		00	F 0	0.4
HARNEY	Parole/PPS Probation	2 0	12 15	16.7 0.0	1 0	20 82	5.0	9.4 0.0
							0.0	
	Total	2	27	7.4	1	102	1.0	2.3

Shaded numbers are the combined total abscond rates for high risk cases

		High Risk	High Risk	High Risk	Other Risk	Other Risk	Other Risk	Total
		Absconds		Abscond Rate		Caseload	Abscond Rate	Abscond Rate
			Pool*	(%)		Pool*	(%)	(%)
HOOD	Parole/PPS	6	21	28.6		16	6.3	10.0
ПООВ		6			1	16 114	6.3	18.9
	Probation	8	31	25.8	5		4.4	9.0
	Total	14	52	26.9	6	130	4.6	11.0
JACKSON	Parole/PPS	64	323	19.8	40	489	8.2	12.8
	Probation	45	215	20.9	78	1456	5.4	7.4
	Total	109	538	20.3	118	1945	6.1	9.1
JEFFERSON	Parole/PPS	4	28	14.3	4	68	5.9	8.3
OLI I LIKOOK	Probation	0	13	0.0	6	169	3.6	3.3
	Total	4	41	9.8	10	237	4.2	5.0
	Total	4	41	9.0	10	231	4.2	5.0
JOSEPHINE	Parole/PPS	22	136	16.2	16	338	4.7	8.0
	Probation	13	83	15.7	27	687	3.9	5.2
	Total	35	219	16.0	43	1025	4.2	6.3
KLAMATH	Parole/PPS	9	97	9.3	10	185	5.4	6.7
	Probation	24	110	21.8	46	695	6.6	8.7
	Total	33	207	15.9	56	880	6.4	8.2
1 41/5	DI-/DD0		0	0.0		00	0.0	0.0
LAKE	Parole/PPS	0	8	0.0	0	20	0.0	0.0
	Probation	1	13	7.7	6	96	6.3	6.4
	Total	1	21	4.8	6	116	5.2	5.1
LANE	Parole/PPS	67	657	10.2	56	1062	5.3	7.2
	Probation	32	304	10.5	138	2198	6.3	6.8
	Total	99	961	10.3	194	3260	6.0	6.9
LINCOLN	Parole/PPS	22	108	20.4	12	143	8.4	13.5
LINGOLIN	Probation	30	108	27.8	18	383	4.7	9.8
	Total	52	216	24.1	30	526	5.7	11.1
LINN	Parole/PPS	59	274	21.5	24	399	6.0	12.3
	Probation	23	119	19.3	72	771	9.3	10.7
	Total	82	393	20.9	96	1170	8.2	11.4
MALHEUR	Parole/PPS	11	48	22.9	29	186	15.6	17.1
	Probation	11	42	26.2	36	321	11.2	12.9
	Total	22	90	24.4	65	507	12.8	14.6
MARION	Parole/PPS	123	805	15.3	56	1044	5.4	9.7
	Probation	25	206	12.1	92	1724	5.3	6.1
	Total	148	1011	14.6	148	2768	5.3	7.8
			'					
MORROW	Parole/PPS	1	10	10.0	2	27	7.4	8.1
	Probation	5	17	29.4	4	90	4.4	8.4
	Total	6	27	22.2	6	117	5.1	8.3
MULTNOMAH-MTCB	Parole/PPS	0	12	0.0	2	269	0.7	0.7
	Probation	4	35	11.4	129	2311	5.6	5.7
	Total	4	47	8.5	131	2580	5.1	5.1

Shaded numbers are the combined total abscond rates for high risk cases

		High Risk	High Risk	High Risk	Other Risk	Other Risk	Other Risk	Total
		Absconds		Abscond Rate			Abscond Rate	Abscond Rate
			Pool*	(%)		Pool*	(%)	(%)
NALII TNIONAALI NATOE	D 1 - /DDO	440	470	04.0	00	400	5.0	45.5
MULTNOMAH-MTCE	Parole/PPS	116	478	24.3	20	400	5.0	15.5
	Probation	32	150	21.3	45	448	10.0	12.9
	Total	148	628	23.6	65	848	7.7	14.4
MULTNOMAH-MTEA	Parole/PPS	70	419	16.7	25	385	6.5	11.8
	Probation	28	182	15.4	42	443	9.5	11.2
	Total	98	601	16.3	67	828	8.1	11.5
MULTNOMAH-MTGR	Parole/PPS	50	282	17.7	19	410	4.6	10.0
INDETROMALI-MITOR	Probation	37	178	20.8	38	584	6.5	9.8
	Total	87	460	18.9	57	994	5.7	9.9
MULTNOMAH-MTNO	Parole/PPS	153	733	20.9	62	610	10.2	16.0
	Probation	29	212	13.7	49	432	11.3	12.1
	Total	182	945	19.3	111	1042	10.7	14.7
MULTNOMAH-MTPN	Parole/PPS	31	161	19.3	18	133	13.5	16.7
INIOETHOMATINITI IV	Probation	11	93	11.8	15	150	10.0	10.7
	Total	42	254	16.5	33	283	11.7	14.0
	TOlai	42	204	16.5	33	203	11.7	14.0
MULTNOMAH-MTSW	Parole/PPS	140	576	24.3	70	445	15.7	20.6
	Probation	40	175	22.9	27	284	9.5	14.6
	Total	180	751	24.0	97	729	13.3	18.7
MULTNOMAH-Other	Parole/PPS	65	455	14.3	29	611	4.7	8.8
	Probation	45	311	14.5	204	1840	11.1	11.6
	Total	110	766	14.4	233	2451	9.5	10.7
	D 1 (DD0	005	0440	00.4	0.45	2222	-	40.0
MULTNOMAH-TOTAL		625	3116	20.1	245	3263	7.5	13.6
	Probation	226	1336	16.9	549	6492	8.5	9.9
	Total	851	4452	19.1	794	9755	8.1	11.6
POLK	Parole/PPS	44	123	35.8	13	126	10.3	22.9
	Probation	9	50	18.0	25	291	8.6	10.0
	Total	53	173	30.6	38	417	9.1	15.4
SHERMAN	Parole/PPS	0	2	0.0	0	7	0.0	0.0
OT ILINIAIN	Probation	1	3	33.3	1	21	4.8	8.3
	Total		5	20.0	1	28	3.6	6.1
	Total	'	5	20.0	'	20	3.0	0.1
TILLAMOOK	Parole/PPS	7	40	17.5	13	107	12.1	13.6
	Probation	5	16	31.3	8	170	4.7	7.0
	Total	12	56	21.4	21	277	7.6	9.9
UMATILLA	Parole/PPS	63	228	27.6	8	163	4.9	18.2
	Probation	22	120	18.3	42	594	7.1	9.0
	Total	85	348		50	757	6.6	12.2
								45 -
UNION	Parole/PPS	9	33	27.3	5	72	6.9	13.3
	Probation	0	30	0.0	9	178	5.1	4.3
	Total	9	63	14.3	14	250	5.6	7.3

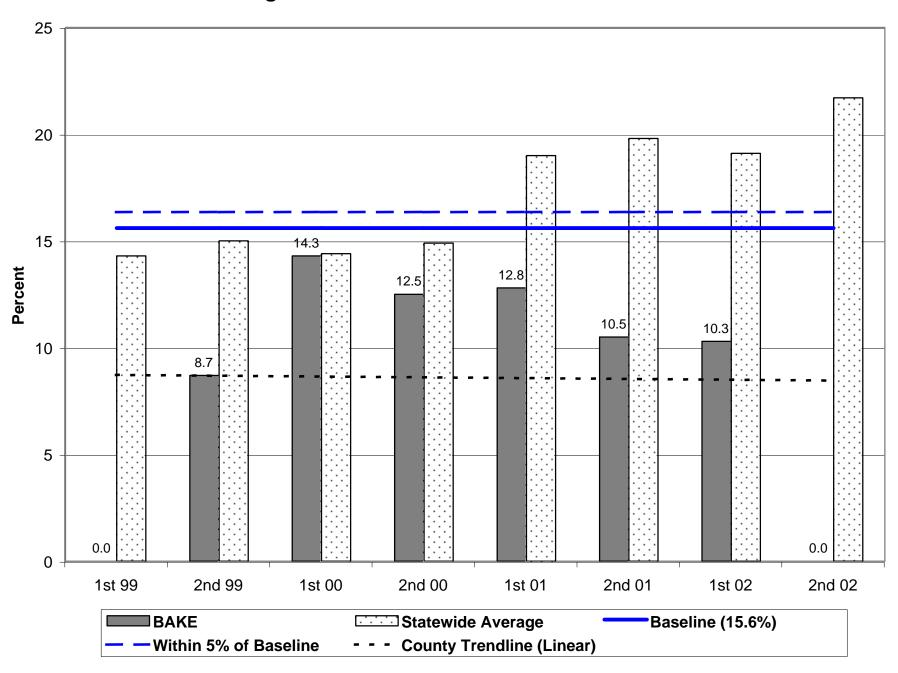
Shaded numbers are the combined total abscond rates for high risk cases

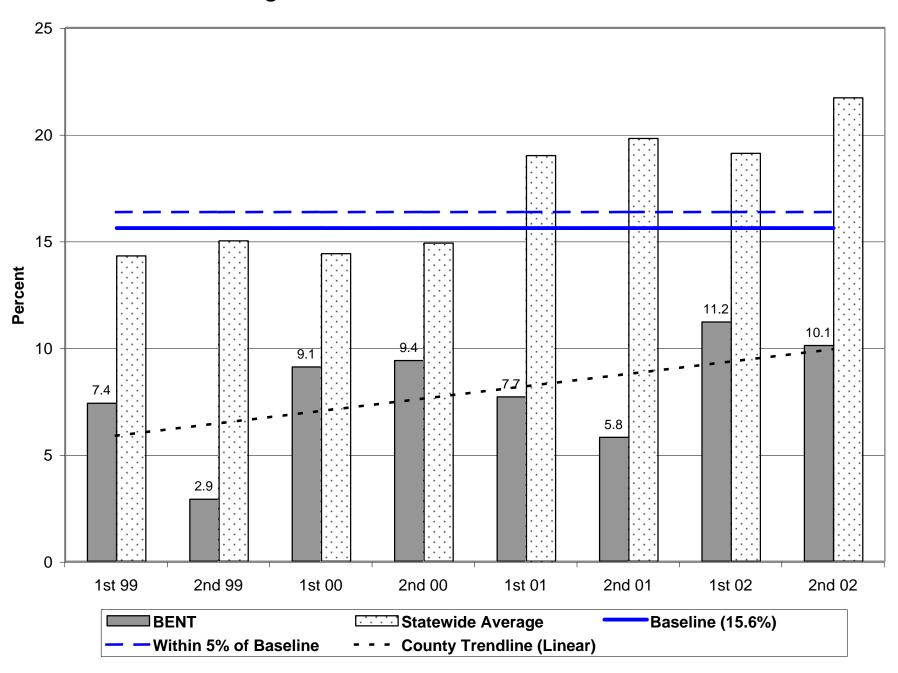
		High Risk	High Risk	High Risk	Other Risk	Other Risk	Other Risk	Total
		Absconds		Abscond Rate	Absconds		Abscond Rate	
			Pool*	(%)		Pool*	(%)	(%)
WALLOWA	Parole/PPS		2	0.0		-	20.0	12.5
WALLOWA	Parole/PPS Probation	0 0	3 2	0.0	1 1	5 27	20.0 3.7	3.4
	Total	0	5	0.0	2	32	6.3	5.4 5.4
	rotar		Ü	0.0	_	02	0.0	0.1
WASCO	Parole/PPS	5	51	9.8	4	67	6.0	7.6
	Probation	1	38	2.6	5	169	3.0	2.9
	Total	6	89	6.7	9	236	3.8	4.6
WASHINGTON	Parole/PPS	108	594	18.2	73	909	8.0	12.0
	Probation	32	223	14.3	151	1963	7.7	8.4
	Total	140	817	17.1	224	2872	7.8	9.9
WHEELER	Parole/PPS	0	3	0.0	0	2	0.0	0.0
WHELLER	Probation	0	1	0.0	0	9	0.0	0.0
	Total	0	4	0.0	0	11	0.0	0.0
YAMHILL	Parole/PPS	20	145	13.8	11	181	6.1	9.5
	Probation	5	75	6.7	19	517	3.7	4.1
	Total	25	220	11.4	30	698	4.3	6.0
Out of State	Parole/PPS	0	2	0.0	0	2	0.0	0.0
	Probation	0	1	0.0	0	0	0.0	0.0
	Total	0	3	0.0	ő	2	0.0	0.0
TOTAL	Parole/PPS	1511	6485	23.3	751	9417	8.0	14.2
	Probation	610	3295	18.5	1553	21353	7.3	8.8
	Total	2121	9780	21.7	2304	30770	7.5	10.9

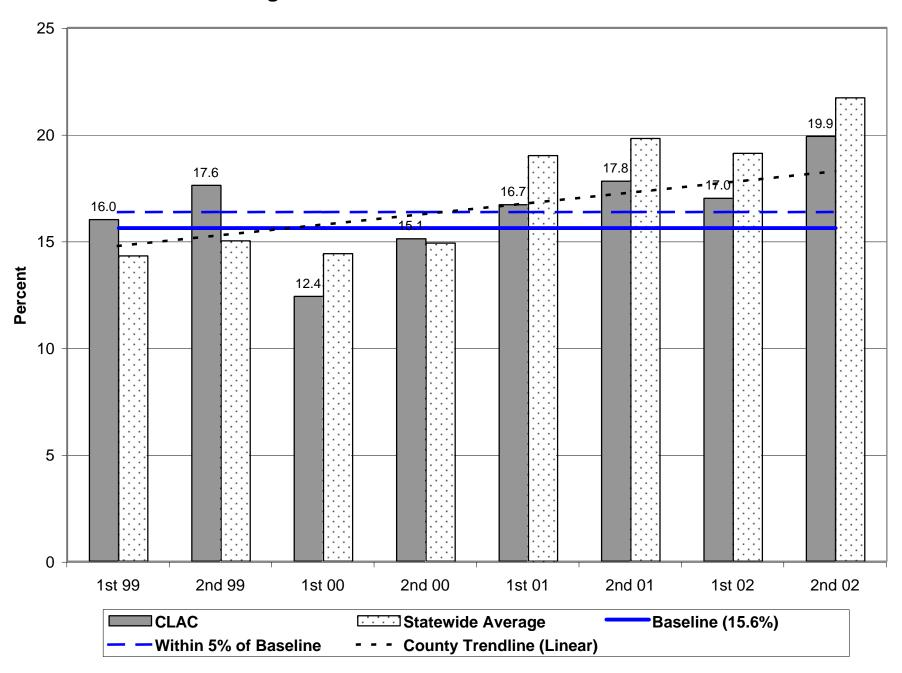
^{*} The active caseload pool is the total number of felony cases that were active at any time during the 6 month reporting period. Individual offenders can be counted more than once if, for example, they transferred, or absconded and returned during the reporting period. For the statewide totals, however, individuals are only counted once.

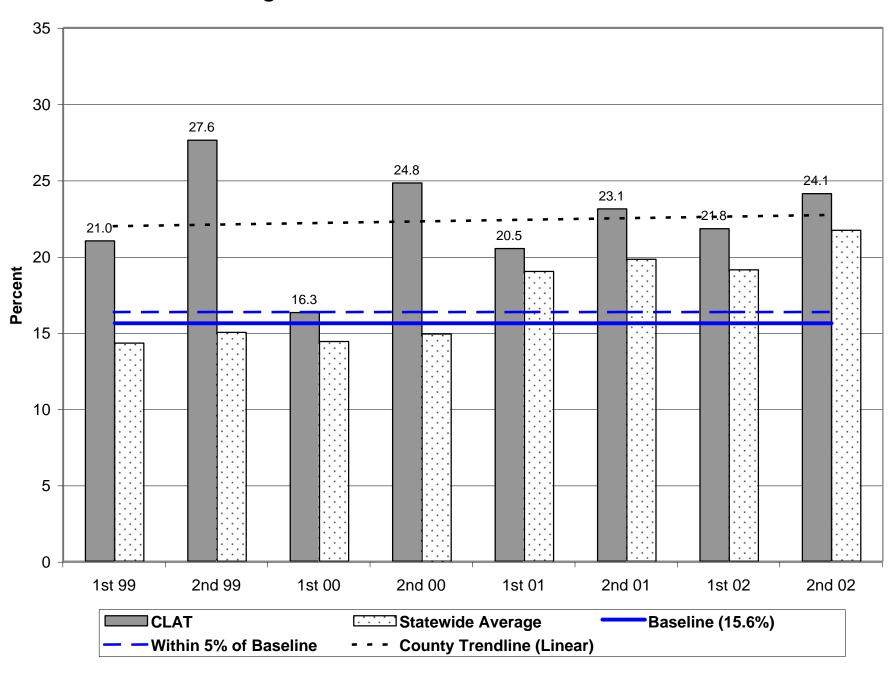
All abscond rates are calculated as Number of Absconds/Caseload Pool x 100. Multiple absconds by the same offender are all included.

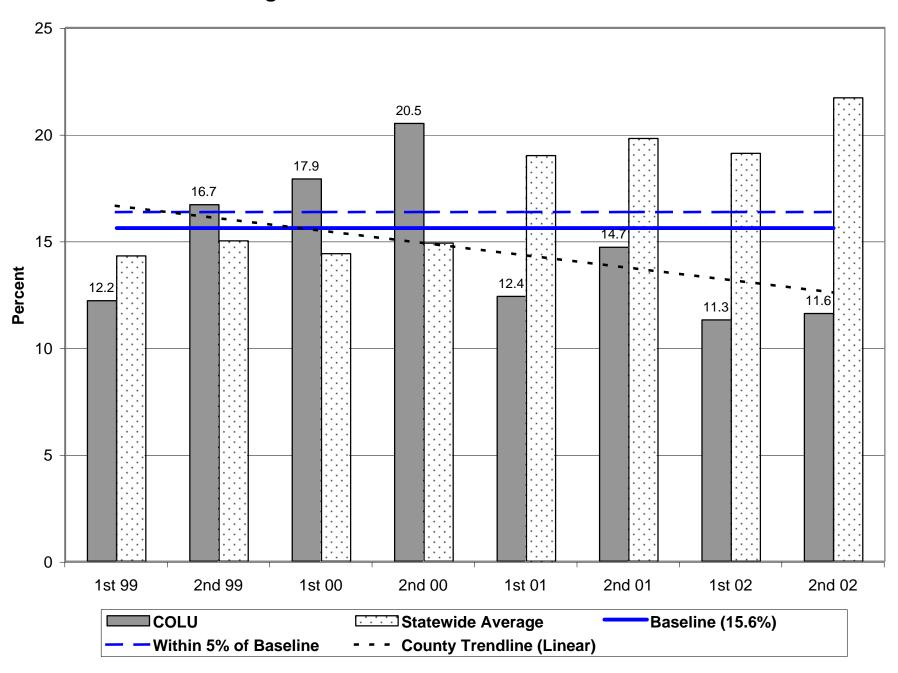
High risk cases were identified as cases that <u>scored</u> high on the Oregon Case Management System (OCMS). Risk level was determined by the actual raw OCMS score of the last risk assessment completed prior to absconding. The standard risk tool was used for all cases, including sex offenders.

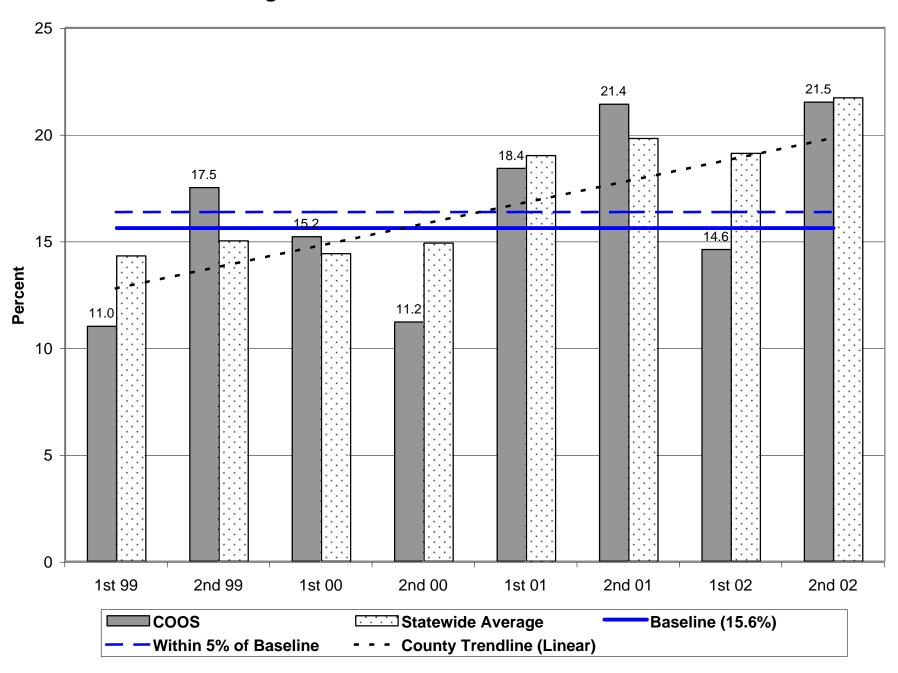


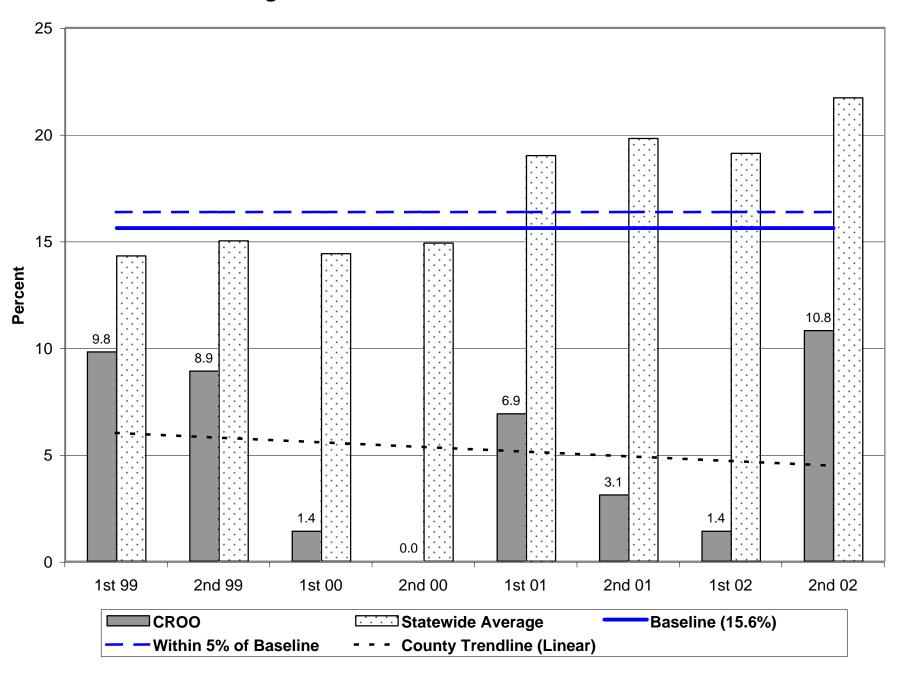


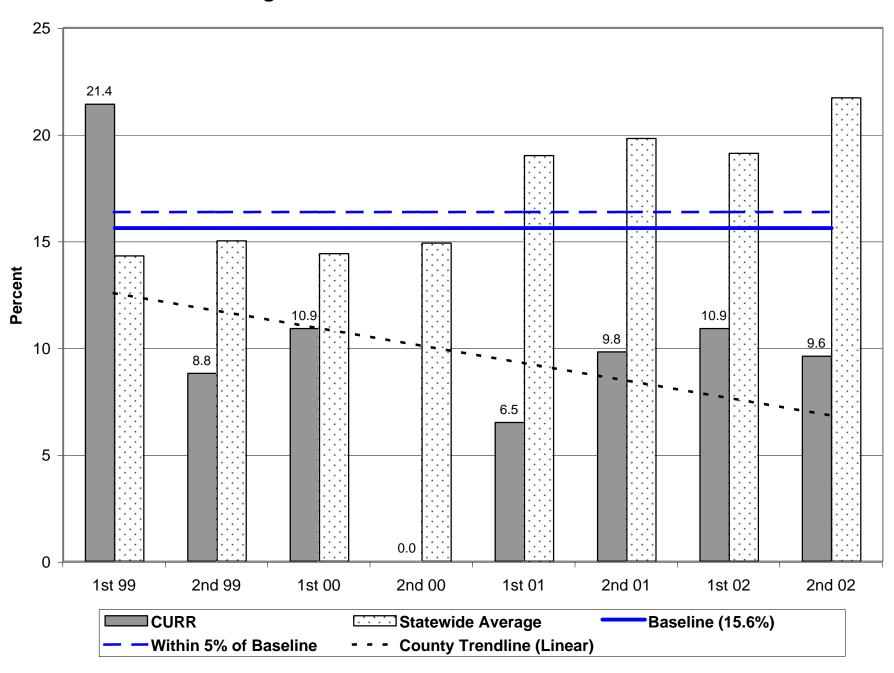


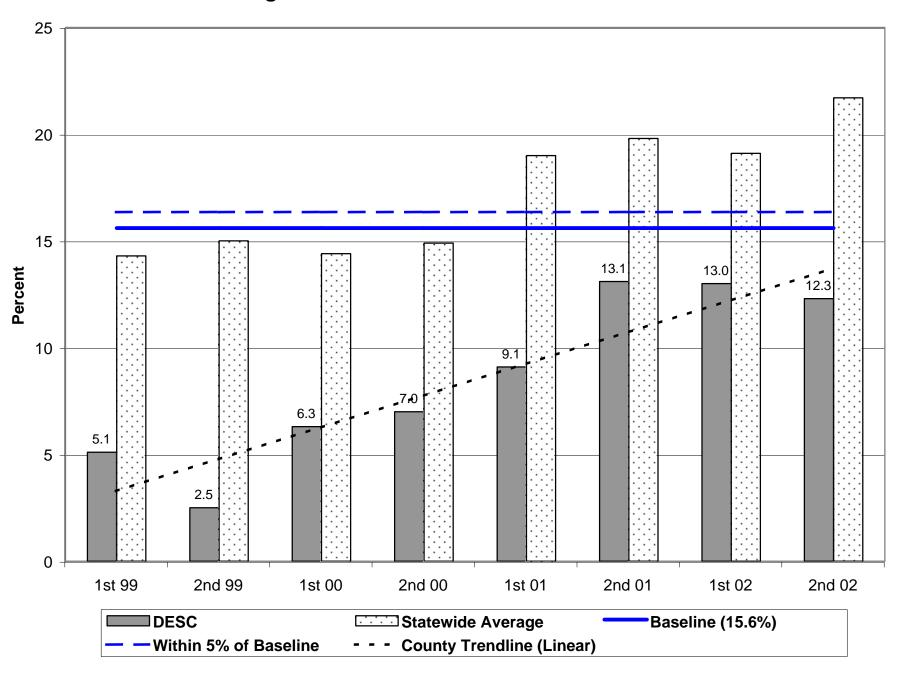


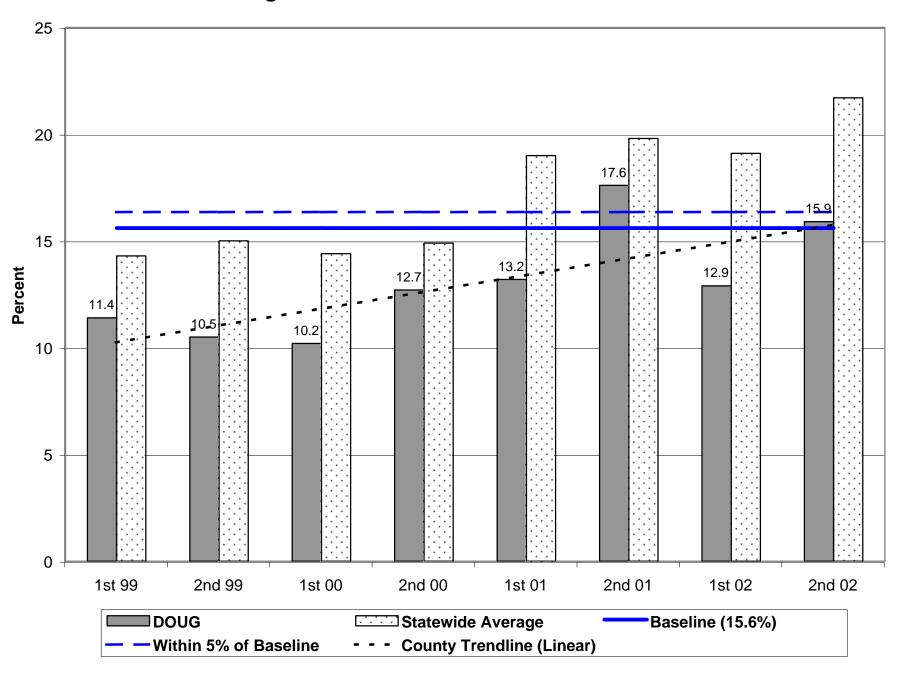


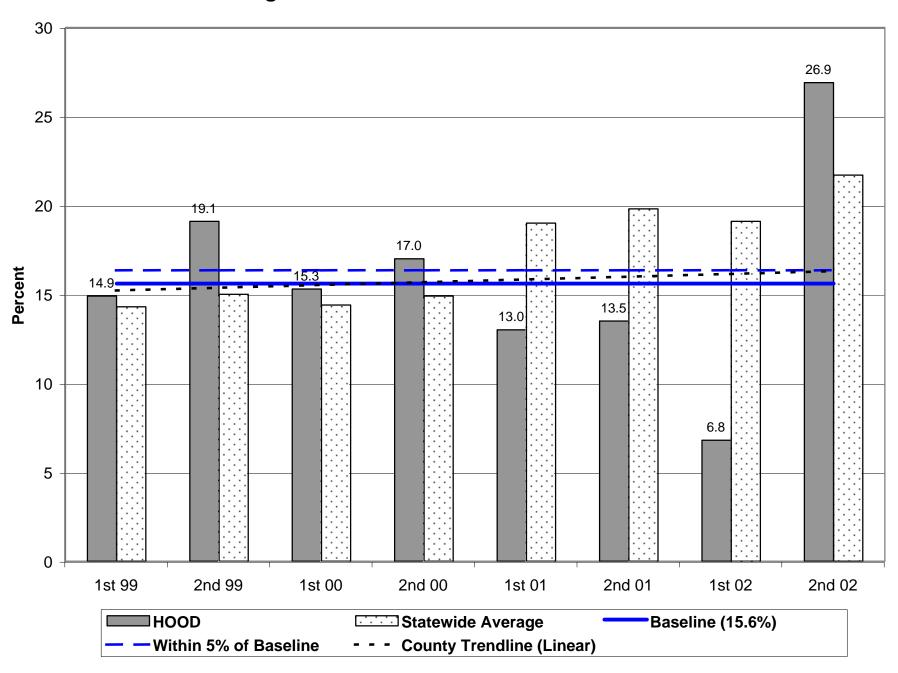


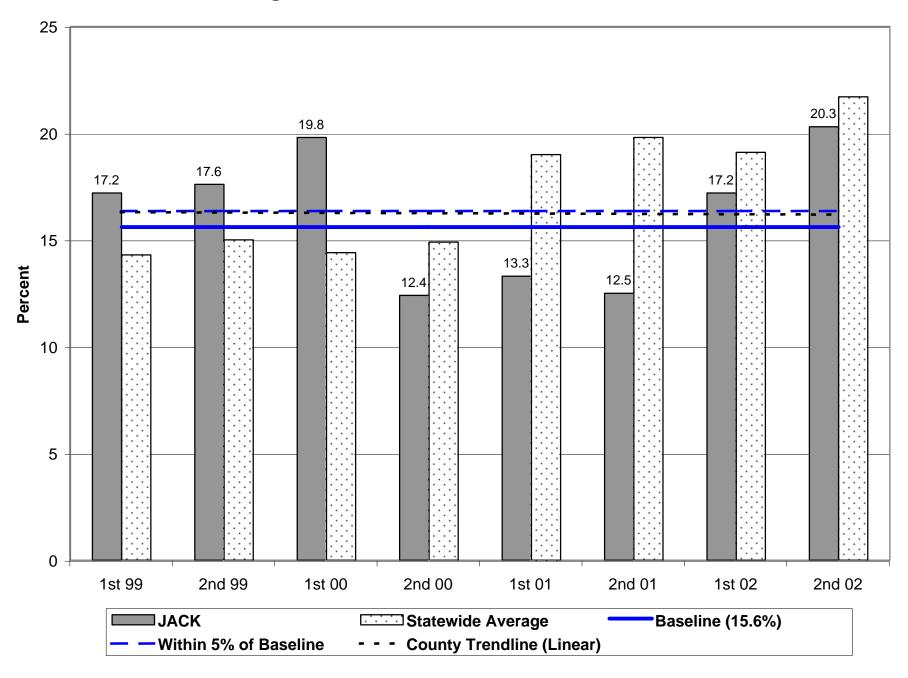


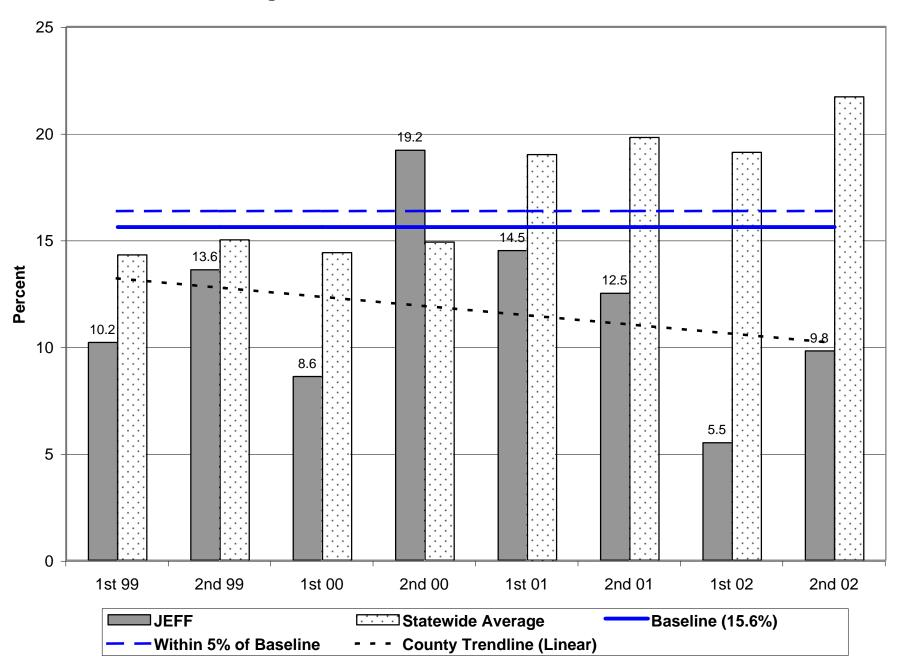


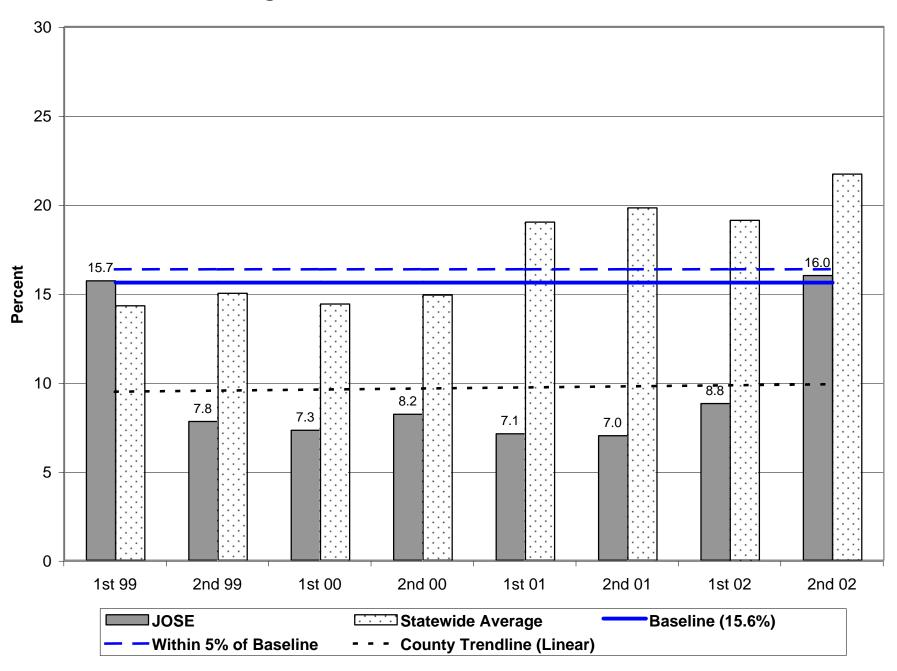


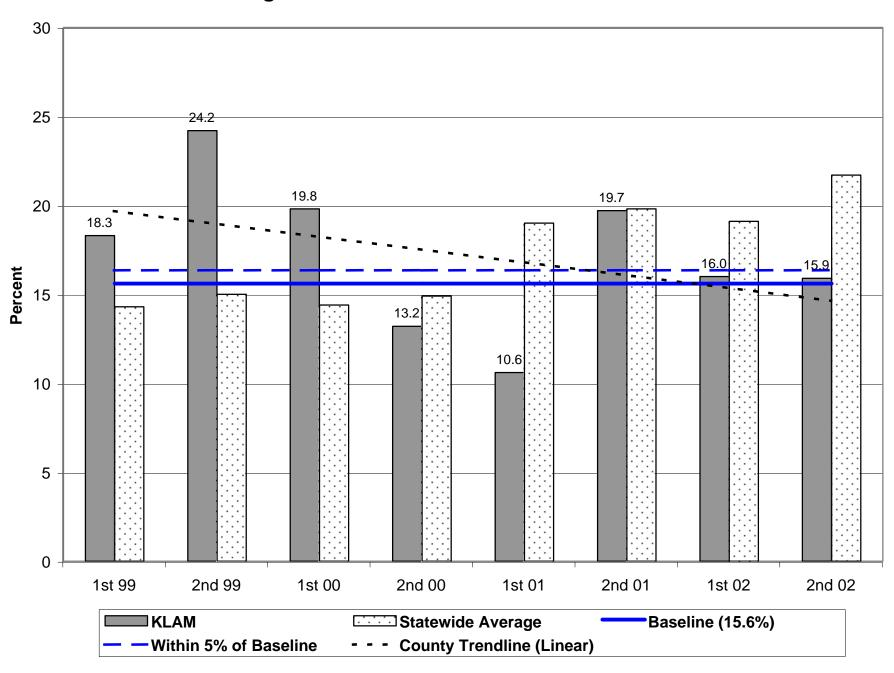


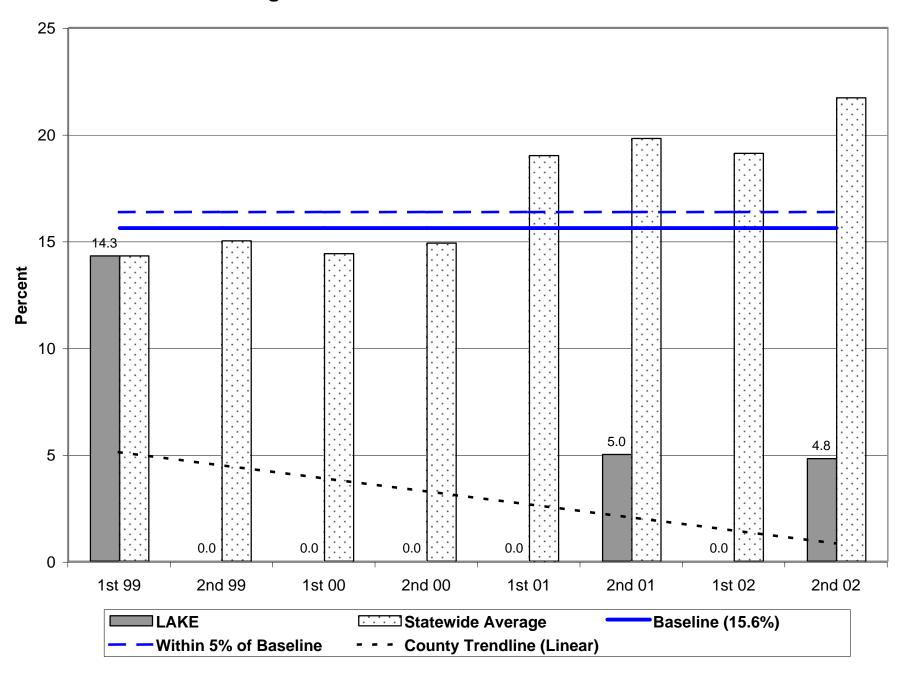


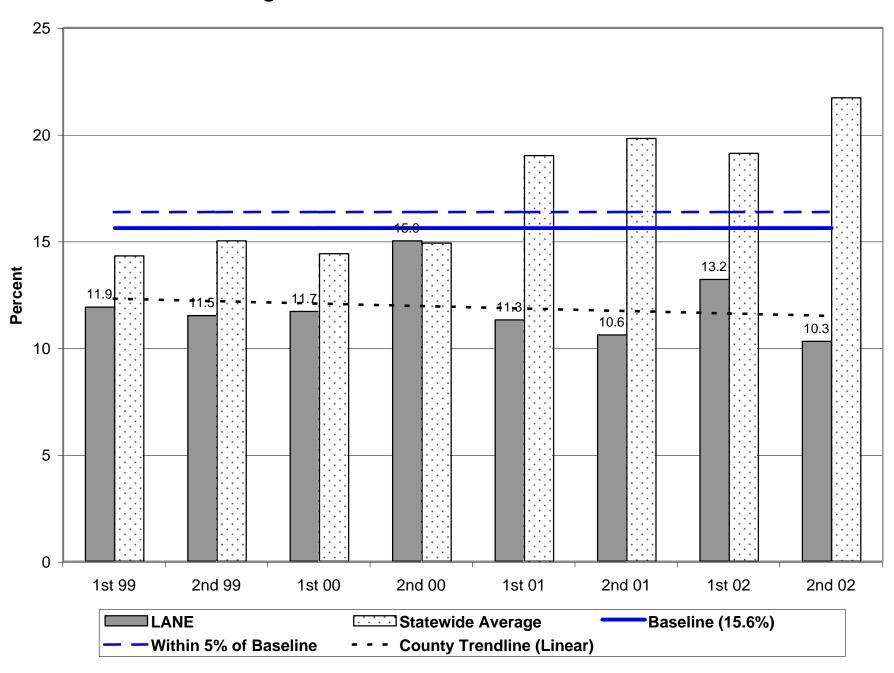


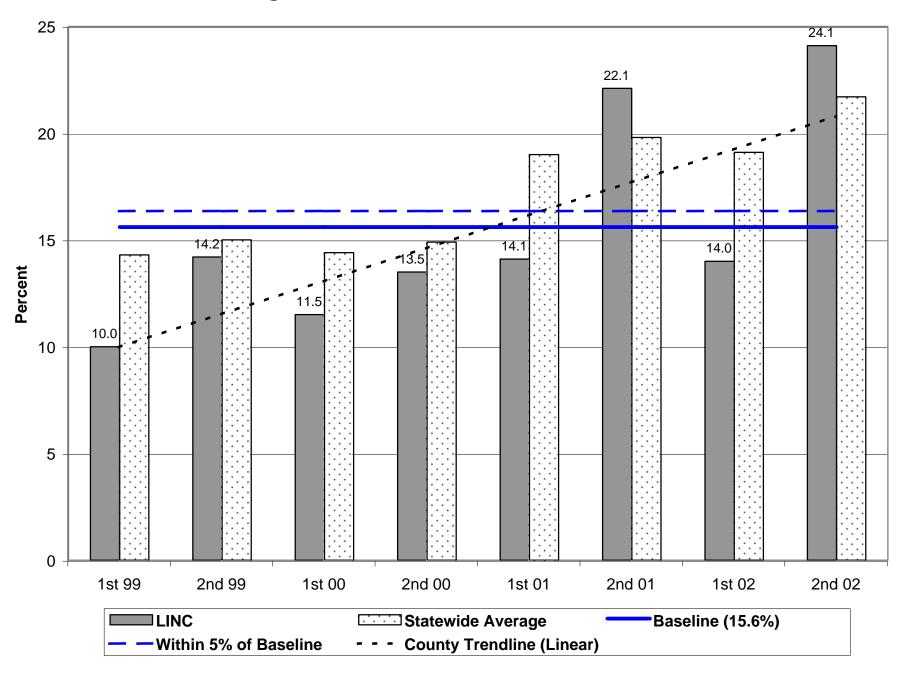


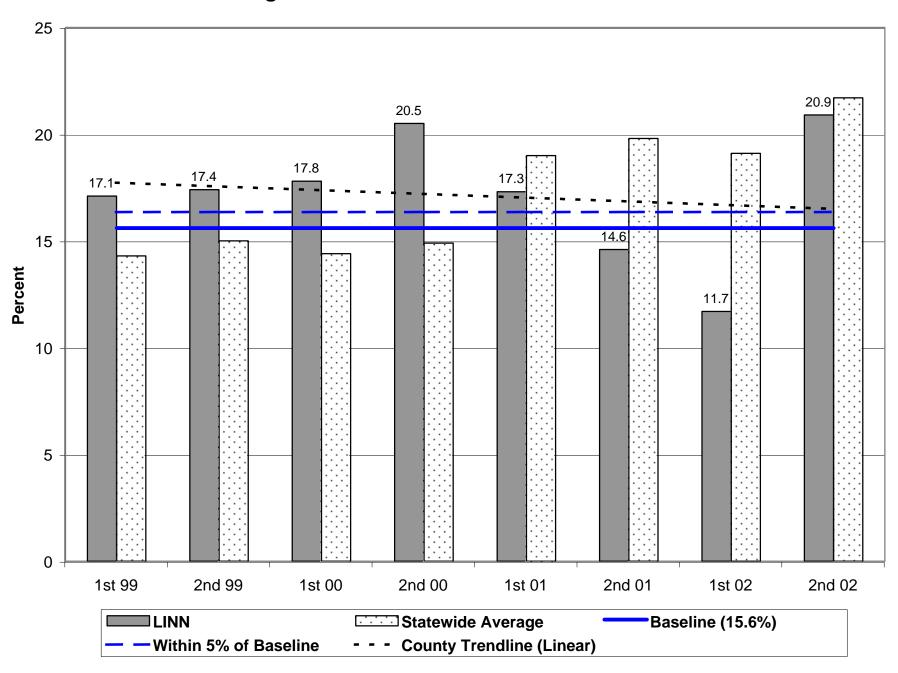


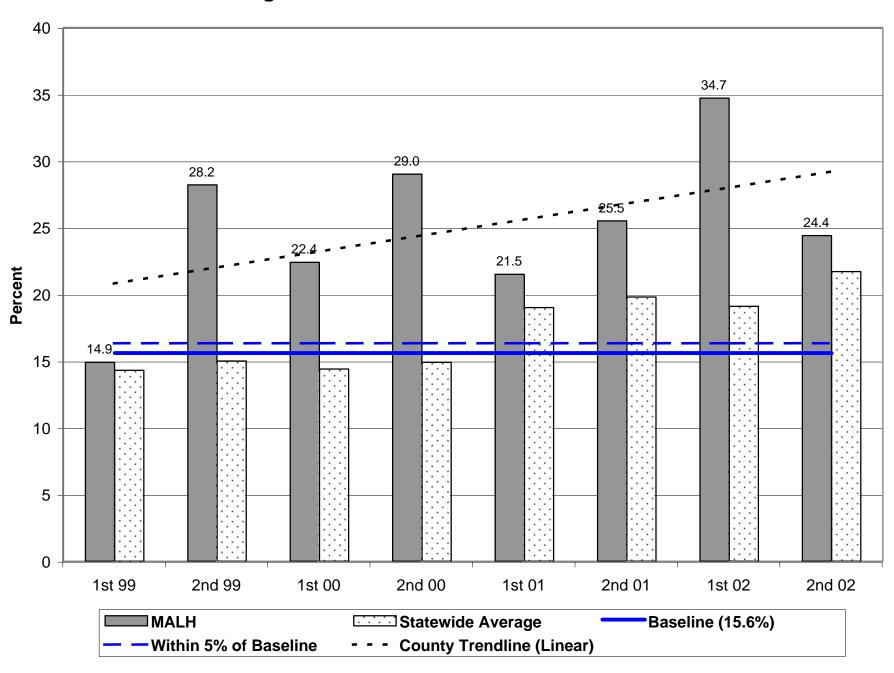


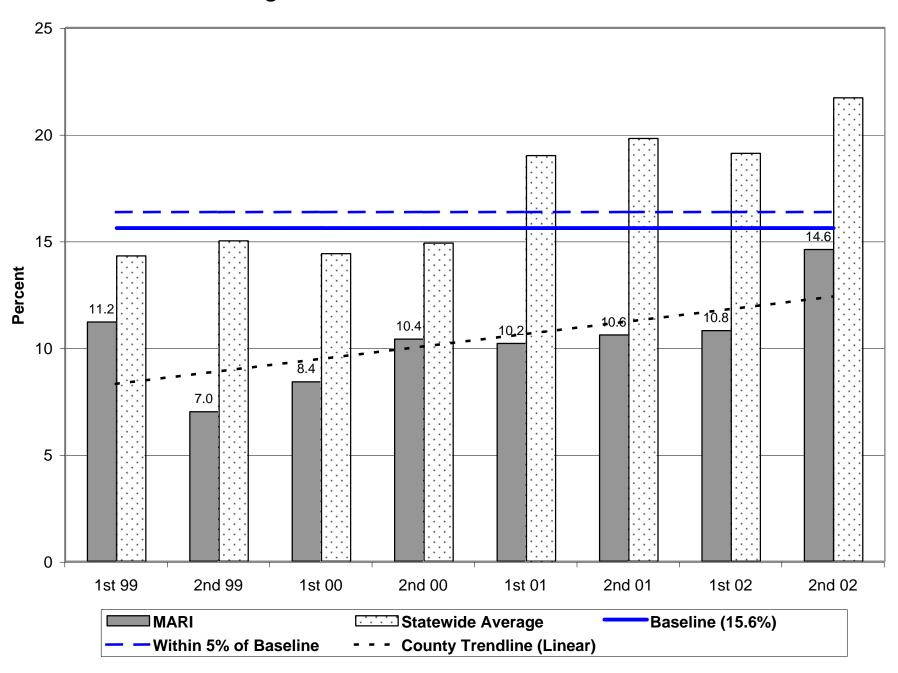


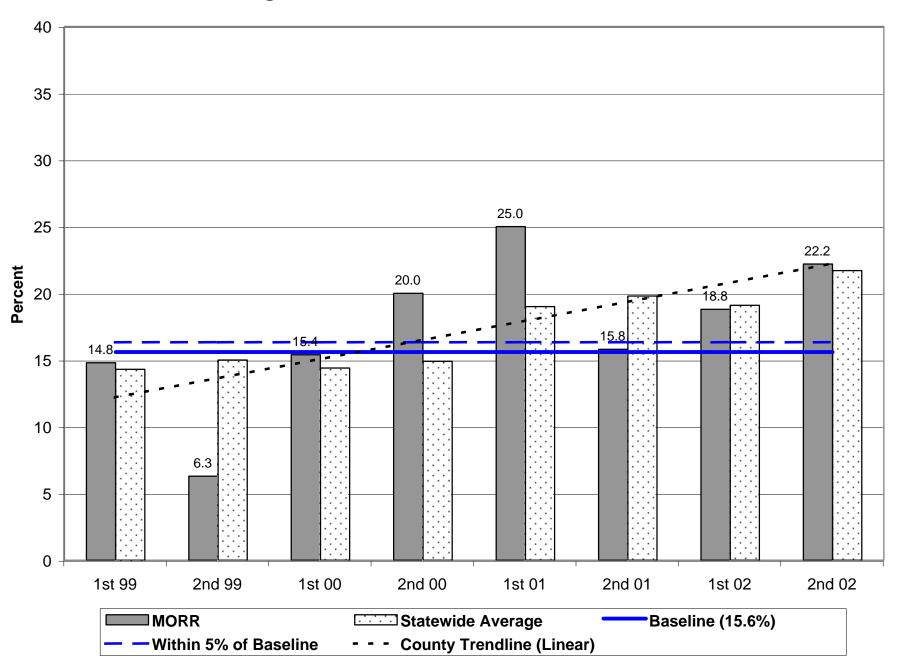




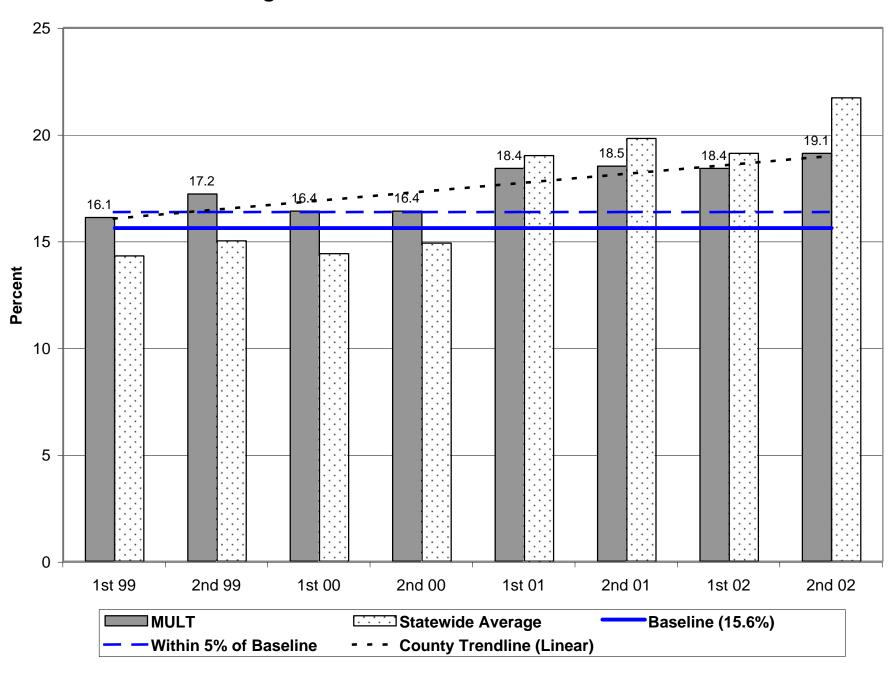


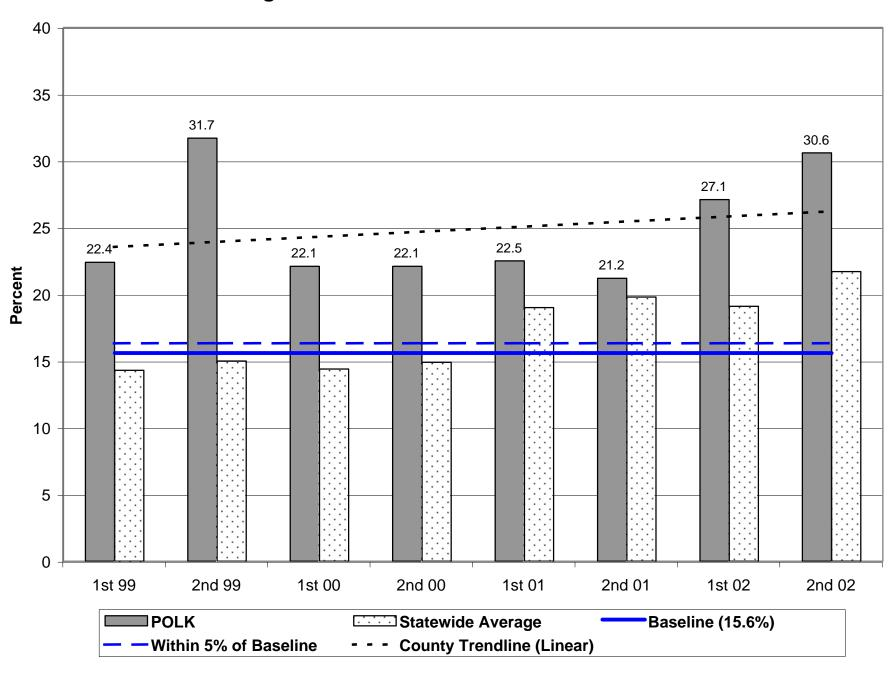


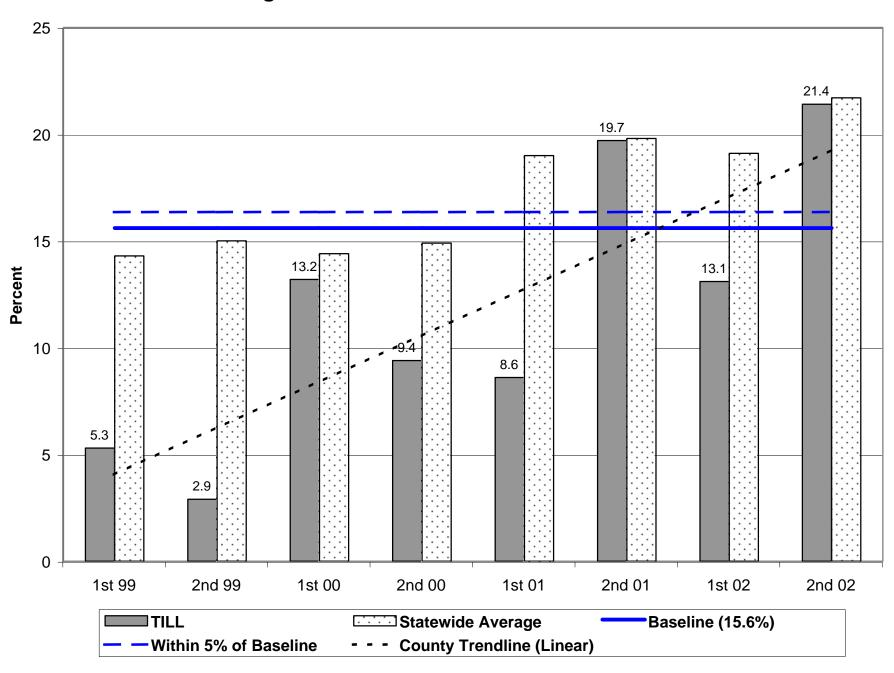


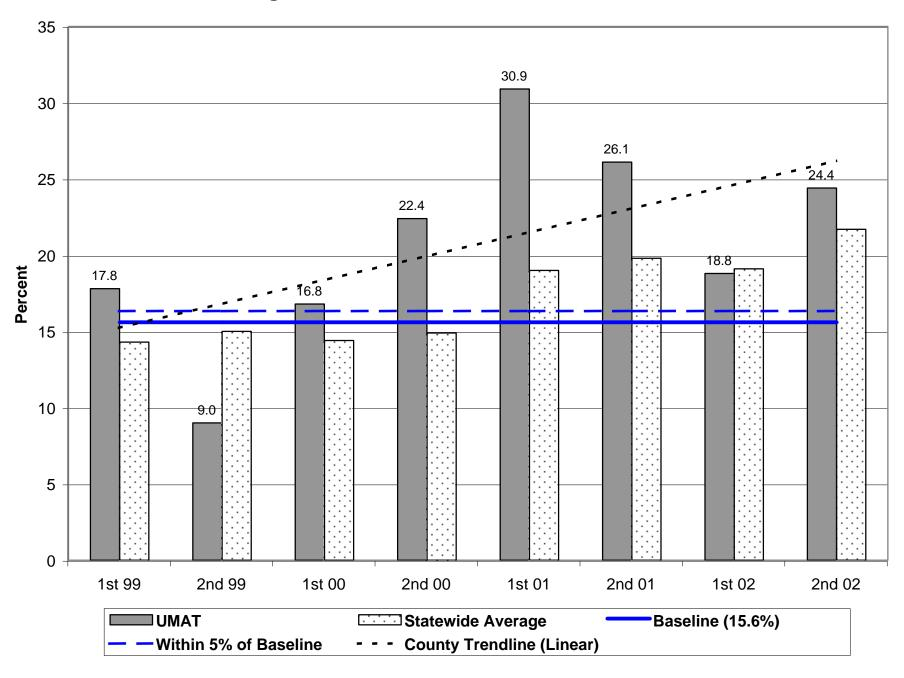


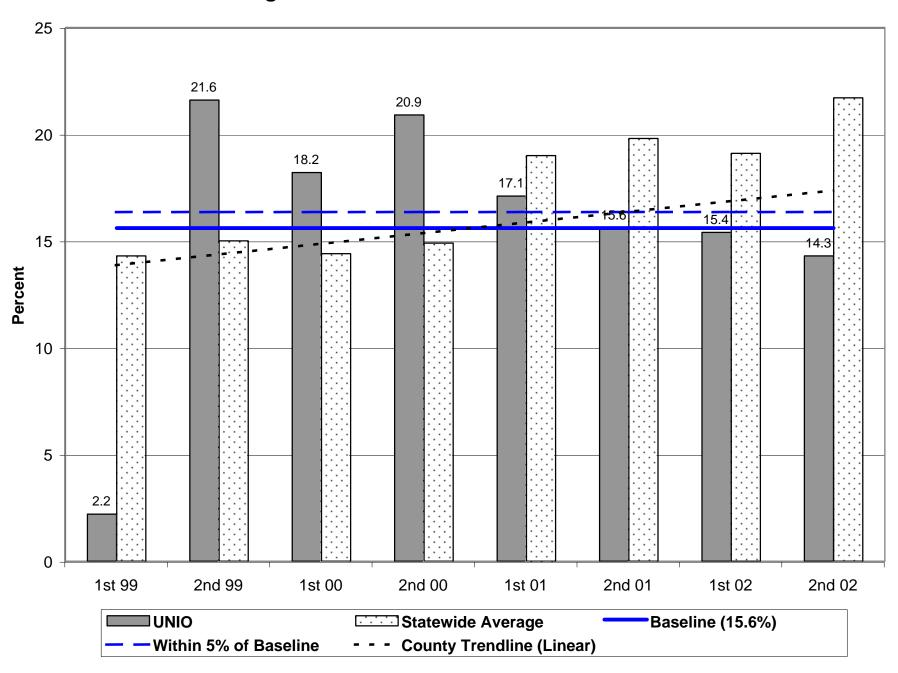
MORR

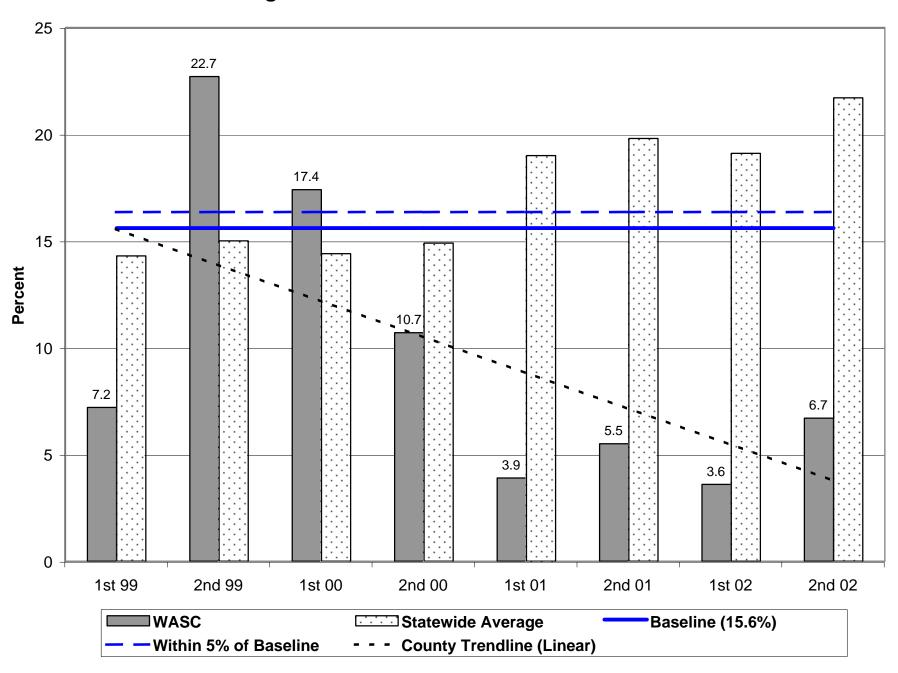


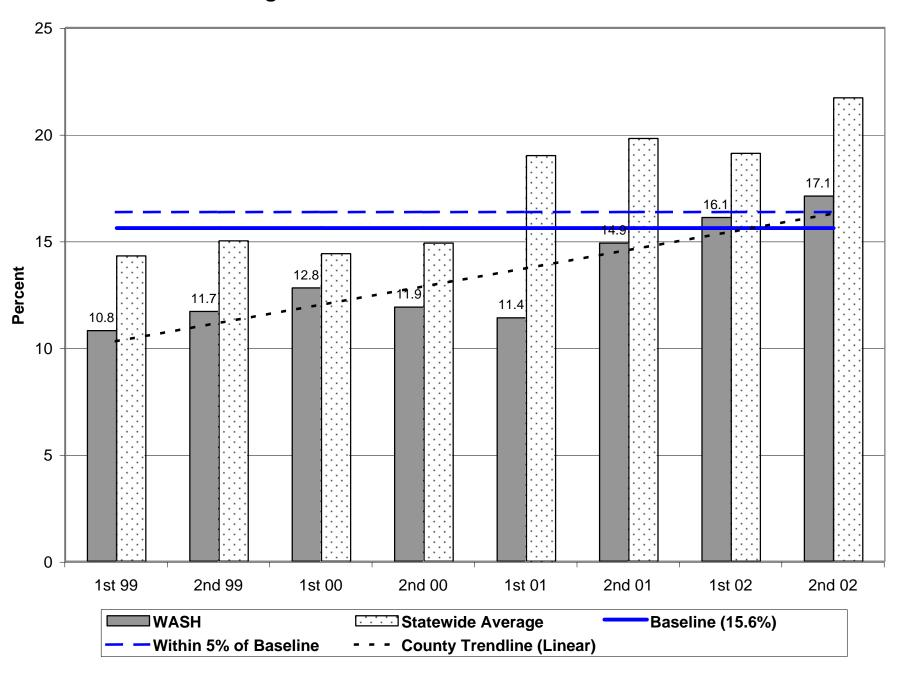


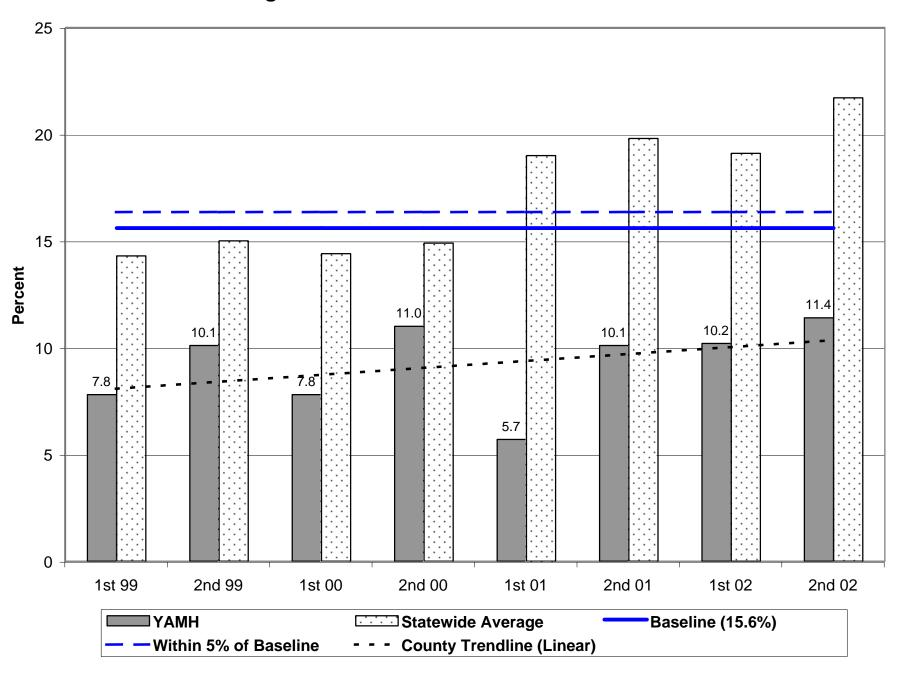




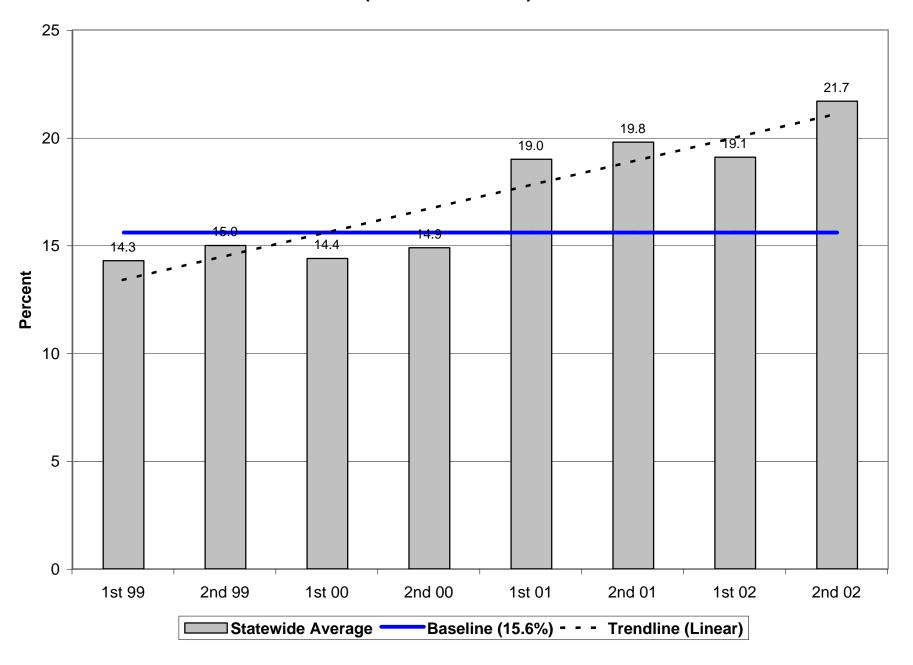








High Risk Abscond Rate through 2nd Half 2002 (Statewide Total)



High Risk Abscond Rates for Counties with High Risk Caseload Pool Greater than 30 Cases - 2nd Half 2002

