

# drochloride

# DESCRIPTION

DESCRIPTION

ARICEPT® (donepezil hydrochloride) is a reversible inhibitor of the enzyme acetylcholinesterase, known chemically as (±)-2,3-dihydro-5,6-dimethoxy-2-[[1-(phenylmethyl)-4-piperidinyl]methyl]-1H-inden-1-one hydrochloride. Donepezil hydrochloride is commonly referred to in the pharmacological literature as E2020. It has an empirical formula of C<sub>2</sub>H<sub>3</sub>NO<sub>2</sub>HCl and a molecular weight of 415.96. Donepezil hydrochloride is a white crystalline powder and is freely soluble in chloroform, soluble in water and in glacial acetic acid, slightly soluble in ethanol and in acetonitrile and practically insoluble in ethyl acetate and in n-hexane. and in n-hexane

ARICEPT® is available for oral administration in film-coated tablets contain-ARKICEPT is available for oral administration in limit-coated tablets containing 5 or 10 mg of donepezil hydrochloride. Inactive ingredients are lactose monohydrate, corn starch, microcrystalline cellulose, hydroxypropyl cellulose, and magnesium stearate. The film coating contains talc, polyethylene glycol, hypromellose and titanium dioxide. Additionally, the 10 mg tablet contains yellow iron oxide (synthetic) as a coloring agent.

CLINICAL PHARMACOLOGY

Current theories on the pathogenesis of the cognitive signs and symptoms of Alzheimers Disease attribute some of them to a deficiency of cholinergic neurotransmission.

Donepezil hydrochloride is postulated to exert its therapeutic effect by enhancing cholinergic function. This is accomplished by increasing the see

Totransmission.

Donepezil hydrochloride is postulated to exert its therapeutic effect by enhancing cholinergic function. This is accomplished by increasing the concentration of acetylcholine through reversible inhibition of its hydrolysis by acetylcholinesterase. If this proposed mechanism of action is correct, donepezilis effect may lessen as the disease process advances and fewer cholinergic neurons remain functionally intact. There is no evidence that donepezil alters the course of the underlying dementing process.

donepezil alters the course of the underlying dementing process.

Clinical Trial Data

The effectiveness of ARICEPT® as a treatment for Alzheimer's Disease is demonstrated by the results of two randomized, double-blind, placebo-controlled clinical investigations in patients with Alzheimer's Disease (diagnosed by NINCDS and DSM III-R criteria, Mini-Mental State Examination ≥10 and ≤26 and Clinical Dementia Rating of 1 or 2). The mean age of patients participating in ARICEPT® trials was 73 years with a range of 50 to 94. Approximately 62% of patients were women and 38% were men. The racial distribution was white 95%, black 3% and other races 2%.

participating in ARICEPI\* at Irials was 73 years with a range of 50 to 94. Approximately 62% of patients were women and 38% were men. The racial distribution was white 95%, black 3% and other races 2%.

\*\*Study Outcome Measures:\*\* In each study, the effectiveness of treatment with ARICEPI\* was evaluated using a dual outcome assessment strategy. The ability of ARICEPI\* to improve cognitive performance was assessed with the cognitive subscale of the Alzheimer's Disease Assessment Scale (ADAS-cog), a multi-litem instrument that has been extensively validated in longitudinal cohorts of Alzheimer's Disease patients. The ADAS-cog examines selected aspects of cognitive performance including elements of memory, orientation, attention, reasoning, language and praxis. The ADAS-cog scoring range is from 0 to 70, with higher scores indicating greater cognitive impairment. Elderly normal adults may score as low as 0 or 1, but it is not unusual for non-demented adults to score slightly higher.

The patients recruited as participants in each study had mean scores on the Alzheimer's Disease Assessment Scale (ADAS-cog) of approximately 26 units, with a range from 4 to 61. Experience gained in longitudinal studies of ambulatory patients with mild to moderate Alzheimer's Disease suggest that they gain 6 to 12 units a year on the ADAS-cog. However, lesser degrees of change are seen in patients with very mild or very advanced disease because the ADAS-cog is not uniformly sensitive to change over the course of the disease. The annualized rate of decline in the placebo patients participating in ARICEPT\* trials was approximately 2 to 4 units per year.

The ability of ARICEPT\* to produce an overall clinical effect was assessed using a Clinician's Interview Based Impression of Change that required the use of caregiver information, the CIBIC plus. The CIBIC plus is not a single instrument and is not a standardized instrument like the ADAS-cog. Clinical trials for investigational drugs have used a variety of CIBIC formats, each different


# Thirty-Week Study

Ininy-week Study
In a study of 30 weeks duration, 473 patients were randomized to receive single daily doses of placebo, 5 mg/day or 10 mg/day of ARICEPT\*. The 30-week study was divided into a 24-week double-blind active treatment phase followed by a 6-week single-blind placebo washout period. The study was designed to compare 5 mg/day or 10 mg/day fixed doses of ARICEPT\* to placebo. However, to reduce the likelihood of cholinergic effects, the 10 mg/day treatment was started following an initial 7-day treatment with 5 mg/day doses.

doses. 

Effects on the ADAS-cog: Figure 1 illustrates the time course for the change from baseline in ADAS-cog scores for all three dose groups over the 30 weeks of the study. After 24 weeks of treatment, the mean differences in the ADAS-cog change scores for ARICEPT® treated patients compared to the patients on placebo were 2.8 and 3.1 units for the 5 mg/day and 10 mg/day treatments, respectively. These differences were statistically significant. While the treatment effect size may appear to be slightly greater for the 10 mg/day treatment, there was no statistically significant difference between the two active treatments. Following 6 weeks of placebo washout, scores on the ADAS-cog for both the ARICEPT® treatment groups were indistinguishable from those patients who had received only placebo for 30 weeks. This suggests that the beneficial effects of ARICEPT® abate over 6 weeks following discontinuation of treatment and do not represent a change in the underlying disease. There was no evidence of a rebound effect 6 weeks after abrupt discontinuation of therapy.

# CLINICAL PHARMACOLOGY (continued)



urse of the Change from Baseline in ADAS-cog Score for Patient Completing 24 Weeks of Treatment.

Figure 2 illustrates the cumulative percentages of patients from each of the

Figure 2 illustrates the cumulative percentages of patients from each of the three treatment groups who had attained the measure of improvement in ADAS-cog score shown on the X axis. Three change scores, (7-point and 4-point reductions from baseline or no change in score) have been identified for illustrative purposes and the percent of patients in each group achieving that result is shown in the inset table.

The curves demonstrate that both patients assigned to placebo and ARICEPT\* have a wide range of responses, but that the active treatment groups are more likely to show the greater improvements. A curve for an effective treatment would be shifted to the left of the curve for placebo, while an ineffective or deleterious treatment would be superimposed upon or shifted to the right of the curve for placebo, respectively.


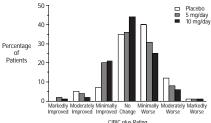


Figure 2. Cumulative Percentage of Patients Completing 24 Weeks of Double-blind Treatment ith Specified Changes from Baseline ADAS-cog Scores. The Percentages of Randomized Patier who Completed the Study were: Placebo 80%, 5 mg/day 85% and 10 mg/day 68%.

Effects on the CIBIC plus: Figure 3 is a histogram of the frequency distribution of CIBIC plus scores attained by patients assigned to each of the three treatment groups who completed 24 weeks of treatment. The mean drug-placebo differences for these groups of patients were 0.35 units and 0.39 units for 5 mg/day and 10 mg/day of ARICEPT\*, respectively. These differences were statistically significant. There was no statistically significant difference between the two active treatments.



CIBIC plus Rating
Figure 3. Frequency Distribution of CIBIC plus Scores at Week 24

Fifteen-Week Study
In a study of 15 weeks duration, patients were randomized to receive single daily doses of placebo or either 5 mg/day or 10 mg/day of ARICEPT\* for 12 weeks, followed by a 3-week placebo washout period. As in the 30-week study, to avoid acute cholinergic effects, the 10 mg/day treatment followed an initial 7-day treatment with 5 mg/day doses.

Effects on the ADAS-Cog: Figure 4 illustrates the time course of the change from baseline in ADAS-con scores for all three dose groups over the 15 weeks

Energy of the AUA>-Log: Figure 4 illustrates the time course of the change from baseline in ADAS-cog scores for all three dose groups over the 15 weeks of the study. After 12 weeks of treatment, the differences in mean ADAS-cog change scores for the ARICEPT\* treated patients compared to the patients opplacebo were 2.7 and 3.0 units each, for the 5 and 10 mg/day ARICEPT\* treatment groups respectively. These differences were statistically significant. The effect size for the 10 mg/day group may appear to be slightly larger than that for 5 mg/day. However, the differences between active treatments were not statistically significant.




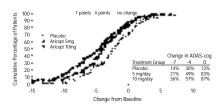
Figure 4. Time-course of the Change from Baseline in ADAS-cog Score for Patients Completing the 15-week Study.

Following 3 weeks of placebo washout, scores on the ADAS-cog for both the ARICEPT\* treatment groups increased, indicating that discontinuation of ARICEPT\* resulted in a loss of its treatment effect. The duration of this place-bo washout period was not sufficient to characterize the rate of loss of the treatment effect, but, the 30-week study (see above) demonstrated that treatment effects associated with the use of ARICEPT\* abate within 6 weeks of treatment discontinuation.

# CLINICAL PHARMACOLOGY (continued)

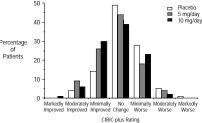
CLINICAL PHARMACOLOGY (continued)
Figure 5 illustrates the cumulative percentages of patients from each of the three treatment groups who attained the measure of improvement in ADAS-cog score shown on the X axis. The same three change scores, (7-point and 4-point reductions from baseline or no change in score) as selected for the 30-week study have been used for this illustration. The percentages of patients achieving those results are shown in the inset table.

As observed in the 30-week study, the curves demonstrate that patients assigned to either placebo or to ARICEPT\* have a wide range of responses, but that the ARICEPT\* treated patients are more likely to show the greater improvements in cognitive performance.



Patients with Specified Changes from Baseline ADAS-cog ed Patients Within Each Treatment Group Who Completed o 93%, 5 mg/day 90% and 10 mg/day 82%.

Effects on the CIBIC plus: Figure 6 is a histogram of the frequency distribution of CIBIC plus scores attained by patients assigned to each of the three treatment groups who completed 12 weeks of treatment. The differences in mean scores for ARICEPT\* treated patients compared to the patients on placebo at Week 12 were 0.36 and 0.38 units for the 5 mg/day and 10 mg/day treatment groups, respectively. These differences were statistically significant.



In both studies, patient age, sex and race were not found to predict the clinical outcome of ARICEPT® treatment.

In both studies, patient age, sex and race were not found to predict the clinical outcome of ARICEPT" treatment.

Clinical Pharmacokinetics

Donepezil is well absorbed with a relative oral bioavailability of 100% and reaches peak plasma concentrations in 3 to 4 hours. Pharmacokinetics are linear over a dose range of 1-10 mg given once daily. Neither food nor time of administration (morning us. evening dose) influences the rate or extent of absorption. The elimination half life of donepezil is about 70 hours and the mean apparent plasma clearance (Cl/F) is 0.13 L/m/kg. Following multiple dose administration, donepezil accumulates in plasma by 4-7 fold and steady state is reached within 15 days. The steady state volume of distribution is 12 L/kg. Donepezil is approximately 96% bound to human plasma proteins, mainly to albumins (about 175%) and alpha-acid glycoprotein (about 21%) over the concentration range of 2-1000 ng/mL.

Donepezil is both excreted in the urine intact and extensively metabolized to four major metabolites, two of which are known to be active, and a number of minor metabolites, not all of which have been identified. Donepezil is metabolized by CVP 450 isoenzymes 2D6 and 3A4 and undergoes glucuronidation. Following administration of "C-labeled donepezil, plasma radioactivity, expressed as a percent of the administered dose, was present primarily as intact donepezil (13%) and as 6-0-desmethyl donepezil (11%), which has been reported to inhibit AChE to the same extent as donepezil in vitro and was found in plasma at concentrations equal to about 20% of donepezil Approximately 57% and 15% of the total radioactivity was recovered in urine and feces, respectively, over a period of 10 days, while 28% remained unrecovered, with about 17% of the donepezil dose recovered in the urine as unchanged drug.

\*\*Special Populations:\*\*

A period in the donepezil dose recovered in the urine as unchanged drug.

Special Populations:
Hepatic Disease: in a study of 10 patients with stable alcoholic cirrhosis, the clearance of ARICEPT\* was decreased by 20% relative to 10 healthy age and sex matched subjects.

Renal Disease: In a study of 11 patients with moderate to severe renal impairment (Cl<sub>o</sub> <18 mL/min/1.73 m²) the clearance of ARICEPT\* did not differ from 11 age and sex matched healthy subjects.

Age: No formal pharmacokinetic study was conducted to examine age related differences in the pharmacokinetics of ARICEPT\*. However, mean plasma ARICEPT\* concentrations measured during therapeutic drug monitoring of elderly patients with Alzheimer's Disease are comparable to those observed in young healthy volunteers.

Gender and Race: No specific pharmacokinetic study was conducted to investigate the effects of gender and race on the disposition of ARICEPT\*. However, retrospective pharmacokinetic analysis indicates that gender and race (Japanese and Caucasians) did not affect the clearance of ARICEPT\*.

Drug-Drug Interactions

# Drug-Drug Interactions

Drugs Highly Bound to Plasma Proteins: Drug displacement studies have been performed in vitro between this highly bound drug (96%) and other drugs such as furosemide, digoxin, and warfarin. ARICEPT® at concentrations of 0.3-10 µg/mL did not affect the binding of furosemide (5 µg/mL), digoxin (2 ng/mL), and warfarin (3 µg/mL) to human albumin. Similarly, the binding of ARICEPT® to human albumin was not affected by furosemide, digoxin and warfarin.

and warrann (3 µg/mm.) To human abumin. Similarly, the binding of ARICEP1\* to human albumin was not affected by furosemide, digoxin and warfarin.

Effect of ARICEP7\* on the Metabolism of Other Drugs: No in vivo clinical trials have investigated the effect of ARICEP7\* on the clearance of drugs metabolized by CYP 3A4 (e.g. cisapride, terfenadine) or by CYP 2D6 (e.g. imipramine). However, in vitro studies show a low rate of binding to these enzymes (mean K<sub>4</sub> about 50-130 µM), that, given the therapeutic plasma concentrations of donepezil (164 nM), indicates little likelihood of interference. Whether ARICEPT\* has any potential for enzyme induction is not known. Formal pharmacokinetic studies evaluated the potential of ARICEPT\* for interaction with theophylline, cimetidine, warfarin, digoxin and ketoconazole. No effects of ARICEPT\* and the pharmacokinetics of these drugs were observed.

Effect of Other Drugs on the Metabolism of ARICEPT\*: Ketoconazole and quinidine, inhibitors of CYP450, 3A4 and 2D6, respectively, inhibit donepezil metabolism in vitro. Whether there is a clinical effect of quinidine is not known. In a 7-day crossover study in 18 healthy volunteers, ketoconazole (200 mg q.d.) increased mean donepezil (5 mg q.d.) concentrations (AUC<sub>0-24</sub> and C<sub>mus</sub>) by 36%. The clinical relevance of this increase in concentration is unknown. Inducers of CYP 2D6 and CYP 3A4 (e.g., phenytoin, carbamazepine, dexamethasone, rifampin, and phenobarbital) could increase the rate of elimination of ARICEPT\*

ARRICEPT\*.

Formal pharmacokinetic studies demonstrated that the metabolism of ARICEPT\* is not significantly affected by concurrent administration of digoxin or cimetidine.

# INDICATIONS AND USAGE

ARICEPT® is indicated for the treatment of mild to moderate dementia of the Alzheimer's type.

# CONTRAINDICATIONS

ARICEPT® is contraindicated in patients with known hypersensitivity to donepezil hydrochloride or to piperidine derivatives.

### WARNINGS

Anesthesia: ARICEPT\*, as a cholinesterase inhibitor, is likely to exaggerate succinylcholine-type muscle relaxation during anesthesia.

Cardiovascular Conditions: Because of their pharmacological action, chovariuvvascurar connitions: Because of their pharmacological action, cho-linesterase inhibitors may have vagotonic effects on the sinoatrial and atriovent ricular nodes. This effect may manifest as bradycardia or heart block in patients both with and without known underlying cardiac conduction abnor-malities. Syncopal episodes have been reported in association with the use of ARICEPT\*\*.

ARICEPT\*. Conditions: Through their primary action, cholinesterase inhibitors may be expected to increase gastric acid secretion due to increased cholinergic activity. Therefore, patients should be monitored closely for symptoms of active or occult gastriointestinal bleeding, especially those at increased risk for developing ulcers, e.g., those with a history of ulcer disease or those receiving concurrent nonsteroidal anti-inflammatory drugs (NSAIDS). Clinical studies of ARICEPT\* have shown no increase, relative to placebo, in the incidence of either peptic ulcer disease or gastrointestinal bleeding.

ARICEPT\*, as a predictable consequence of its pharmacological properties, has been shown to produce diarrhea, nausea and vomitting. These effects, when they occur, appear more frequently with the 10 mg/day dose than with the 5 mg/day dose. In most cases, these effects have been mild and transient, sometimes lasting one to three weeks, and have resolved during continued use of ARICEPT\*.

**Genitourinary:** Although not observed in clinical trials of ARICEPT®, cholinomimetics may cause bladder outflow obstruction.

Neurological Conditions: Seizures: Cholinomimetics are believed to have so potential to cause generalized convulsions. However, seizure activity also r be a manifestation of Alzheimer's Disease.

**Pulmonary Conditions:** Because of their cholinomimetic actions, cholinesterase inhibitors should be prescribed with care to patients with a history of asthma or obstructive pulmonary disease.

# PRECAUTIONS

Drug-Drug Interactions (see Clinical Pharmacology: Clinical Pharmacokinetics: Drug-drug Interactions)

Drug-Drug Interactions (see Clinical Pharmacology: Clinical Pharmacokinetics: Drug-drug Interactions)
(Effect of ARICEPT® on the Metabolism of Other Drugs: No in vivo clinical trials have investigated the effect of ARICEPT® on the clearance of drugs metabolized by CVP 3A4 (e.g. cisapride, terfenadine) or by CVP 2D6 (e.g. imipramine). However, in vitro studies show a low rate of binding to these enzymes (mean K₁ about 50-130 μM), that, given the therapeutic plasma concentrations of donepezil (164 nM), indicates little likelihood of interference.

Whether ARICEPT® has any potential for enzyme induction is not known. Formal pharmacokinetic studies evaluated the potential of ARICEPT® for interaction with theophylline, cimetidine, warfarin, digoxin and ketoconazole. No effects of ARICEPT® on the pharmacokinetics of these drugs were observed.

(Effect of Other Drugs on the Metabolism of ARICEPT® (exteconazole and quinidine, inhibitors of CYP450, 3A4 and 2D6, respectively, inhibit donepezil metabolism in vitro. Whether there is a clinical effect of quinidine is not known. In a 7-day crossover study in 18 healthy volunteers, ketoconazole (200 mg q.d.) increased mean donepezil (5mg q.d.) concentrations (AUC<sub>2+2</sub> and C<sub>mm</sub>) by 36%. The clinical relevance of this increase in concentration is unknown. Inducers of CYP 2D6 and CYP 3A4 (e.g., phenytoin, carbamazepine, dexamethasone, rifampin, and phenobarbital) could increase the rate of elimination of ARICEPT® Formal pharmacokinetic studies demonstrated that the metabolism of ARICEPT® is not significantly affected by concurrent administration of digoxin or cimetidine. Use with Anticholinergies: Because of their mechanism of action, cholinesterase inhibitors have the potential to interfere with the activity of anticholinergic

Use with Cholinomimetics and Other Cholinesterase Inhibitors: A synergistic effect may be expected when cholinesterase inhibitors are given concurrently with succinylcholine, similar neuromuscular blocking agents or cholinergic agonists such as bethanechol.

agonists such as bethanechol.

Carcinogenesis, Mutagenesis, Impairment of Fertility
No evidence of a carcinogenic potential was obtained in an 88-week carcinogenicity study of donepezil hydrochloride conducted in CD-1 mice at doses up to 180 mg/kg/day (approximately 90 times the maximum recommended human dose on a mg/m² basis), or in a 104-week carcinogenicity study in Sprague-Dawley rats at doses up to 30 mg/kg/day (approximately 30 times the maximum recommended human dose on a mg/m² basis).

Donepezil was not mutagenic in the Ames reverse mutation assay in bacteria, or in a mouse lymphoma forward mutation assay in vitro. In the chromosome aberration test in cultures of Chinese hamster lung (CHL) cells, some clastogenic effects were observed. Donepezil was not clastogenic in the *in vivo* mouse micronucleus test and was not genotoxic in an *in vivo* unscheduled Daynthesis assay in rats.

Donepezil had no effect on fertility in rats at doses up to 10 mg/kg/day (approximately 8 times the maximum recommended human dose on a mg/m² basis).

**Pregnancy Category C:** Teratology studies conducted in pregnant rats at doses Prégnancy Category C: Teratology studies conducted in pregnant rats at doses up to 16 mg/kg/day (approximately 13 times the maximum recommended human dose on a mg/m² basis) and in pregnant rabists at doses up to 10 mg/kg/day (approximately 16 times the maximum recommended human dose on a mg/m² basis) did not disclose any evidence for a teratogenic potential of donepezil. However, in a study in which pregnant rats were given up to 10 mg/kg/day (approximately 8 times the maximum recommended human dose on a mg/m² basis) from day 17 of gestation through day 20 postpartum, there was a slight increase in still births and a slight decrease in pup survival through day 4 postpartum at this dose; the next lower dose tested was 3 mg/kg/day. There are no adequate or well-controlled studies in pregnant women. ARICEPT® should be used during pregnancy only if the potential benefit justifies the potential risk to the fetus.

# **Nursina Mothers**

It is not known whether donepezil is excreted in human breast milk. ARICEPT has no indication for use in nursing mothers.

Treulations are no adequate and well-controlled trials to document the safety and efficacy of ARICEPT® in any illness occurring in children.

# Geriatric Use

Geriatric Use)
Alzheimer's disease is a disorder occurring primarily in individuals over 55 years of age. The mean age of patients enrolled in the clinical studies with ARICEPT® was 73 years; 80% of these patients were between 65 and 84 years old and 49% of patients were at or above the age of 75. The efficacy and safety data presented in the clinical trials section were obtained from these patients. There were no clinically significant differences in most adverse events reported by patient groups 265 years old and <65 years old.

# ADVERSE REACTIONS

Adverse Fixed Fluors

Adverse Events Leading to Discontinuation

The rates of discontinuation from controlled clinical trials of ARICEPT\* due to adverse events for the ARICEPT\* 5 mg/day treatment groups were comparable to those of placebo-treatment groups at approximately 5%. The rate of discontinuation of patients who received 7-day escalations from 5 mg/day to 10 mg/day, was higher at 13%



# ADVERSE REACTIONS (continued)

The most common adverse events leading to discontinuation, defined as those occurring in at least 2% of patients and at twice the incidence seen in placebo patients, are shown in Table 1.

Table 1. Most Frequent Adverse Events Leading to Withdrawal from Controlled Clinical Trials by Dose Group							
Dose Group	Placebo	5 mg/day ARICEPT®	10 mg/day ARICEPT®				
Patients Randomized	355	350	315				
<b>Event/% Discontinuing</b>							
Nausea	1%	1%	3%				
Diarrhea	0%	<1%	3%				
Vomiting	<1%	<1%	2%				

# Most Frequent Adverse Clinical Events Seen in Association with the Use of ARICEPT®

ARICEPT®

The most common adverse events, defined as those occurring at a frequency of at least 5% in patients receiving 10 mg/day and twice the placebo rate, are largely predicted by ARICEPT®'s cholinomimetic effects. These include nausea, diarrhea, insomnia, vomiting, muscle cramp, fatigue and anorexia: These adverse events were often of mild intensity and transient, resolving during continued ARICEPT® treatment without the need for dose modification.

There is evidence to suggest that the frequency of these common adverse events may be affected by the rate of titration. An open-label study was conducted with 269 patients who received placebo in the 15 and 30-week studies. These patients were litrated to a dose of 10 mg/day over a 6-week period. The rates of common adverse events were lower than those seen in patients trated to 10 mg/day over one week in the controlled clinical trials and were comparable to those seen in patients on 5 mg/day.

See Table 2 for a comparison of the most common adverse events following one and six week titration regimens.

Table 2. Comparison of rates of adverse events in patients titrated to 10 mg/day over 1 and 6 weeks						
	No titration		One week titration	Six week titration		
Adverse Event	Placebo (n=315)	5 mg/day (n=311)	10 mg/day (n=315)	10 mg/day (n=269)		
Nausea	6%	5%	19%	6%		
Diarrhea	5%	8%	15%	9%		
Insomnia	6%	6%	14%	6%		
Fatigue	3%	4%	8%	3%		
Vomiting	3%	3%	8%	5%		
Muscle Cramps	2%	6%	8%	3%		
Anorexia	2%	3%	7%	3%		

Adverse Events Reported in Controlled Trials

The events cited reflect experience gained under closely monitored conditions of clinical trials in a highly selected patient population. In actual clinical practice or in other clinical trials, these frequency estimates may not apply, as the conditions of use, reporting behavior, and the kinds of patients treated may differ. Table 3 lists treatment emergent signs and symptoms that were reported in at least 2% of patients in placebo-controlled trials who received ARICEPT\* and for which the rate of occurrence was greater for ARICEPT\* assigned than placebo assigned patients. In general, adverse events occurred more frequently in female patients and with advancing age.

# Table 3. Adverse Events Reported in Controlled Clinical Trials in at Least 2% of Patients Receiving ARICEPT® and at a Higher Frequency than Placebo-treated Patients

Body System/Adverse Event	Placebo (n=355)	ARICEPT <sup>®</sup> (n=747)
Percent of Patients with any Adverse Event	72	74
Body as a Whole		
Headache	9	10
Pain, various locations	8	9
Accident	6	7
Fatigue	3	5
Cardiovascular System		
Syncope	1	2
Digestive System	•	•
Nausea	6	11
Diarrhea	5	10
Vomiting	3	5
Anorexia	2	4
Hemic and Lymphatic System		
Ecchymosis	3	4
Metabolic and Nutritional Systems		
Weight Decrease	1	3
Musculoskeletal System		
Muscle Cramps	2	6
Arthritis	1	2
Nervous System		
Insomnia	6	9
Dizziness	6	8
Depression	<1	3
Abnormal Dreams	0	3
Somnolence	<1	2
Urogenital System		
Frequent Urination	1	2

Other Adverse Events Observed During Clinical Trials

ARICEPT\* has been administered to over 1700 individuals during clinical trials worldwide. Approximately 1200 of these patients have been treated for at least 3 months and more than 1000 patients have been treated for at least 6 months. Controlled and uncontrolled trials in the United States included approximately 900 patients. In regards to the highest dose of 10 mg/day, this population includes 650 patients treated for 3 months, 475 patients treated for 6 months and 116 patients treated for over 1 year. The range of patient exposure is from 1 to 1214 days.

and 116 patients treated for over 1 year. The range of patient exposure is from 1 to 1214 days.

Treatment emergent signs and symptoms that occurred during 3 controlled clinical trials and two open-label trials in the United States were recorded adverse events by the clinical investigators using terminology of their own choosing. To provide an overall estimate of the proportion of individuals having clinical trials that the control of the proportion of of chousing, to provide an overall estimate of the proportion of minimizations are similar types of events, the events were grouped into a smaller number of standardized categories using a modified COSTART dictionary and event frequencies were calculated across all studies. These categories are used in the listing below. The frequencies represent the proportion of 900 patients from these trials who experienced that event while receiving ARICEPT\*. All adverse events

## ADVERSE REACTIONS (continued)

ADVERSE REACTIONS (continued) cocurring at least twice are included, except for those already listed in Tables 2 or 3, COSTART terms too general to be informative, or events less likely to be drug caused. Events are classified by body system and listed using the following definitions: frequent adverse events – those occurring in at least 1/100 patients; infrequent adverse events – those occurring in 1/100 to 1/1000 patients. These adverse events are not necessarily related to ARICEPT's treatment and in most cases were observed at a similar frequency in placebotreated patients in the controlled studies. No important additional adverse events were seen in studies conducted outside the United States.

Body as a Whole: Frequent: influenza, chest pain, toothache; Infrequent: fever, edema face, periorbital edema, hernia hiatal, abscess, cellulitis, chills, generalized coldness, head fullness, listlessness.

ized coldness, head fullness, listlessness.

Cardiovascular System: Frequent: hypertension, vasodilation, atrial fibrillation, hot flashes, hypotension; Infrequent: angina pectoris, postural hypotension, myocardial infarction, AV block (first degree), congestive heart failure, arteritis, bradycardia, peripheral vascular disease, supraventricular tachycardia, deep vein thrombosis.

Digastive System: Frequent: fecal incontinence, gastrointestinal bleeding, bloating, epigastric pain; Infrequent: eructation, gingivitis, increased appetite, flatulence, periodontal abscess, cholellithiasis, diverticulitis, drooling, dry mouth, fever sore, gastribis, irritable colon, tongue edema, epigastric distress, gastroenteritis, increased transaminases, hemorrhoids, ileus, increased thirst, jaundice, melena, polydipsia, duodenal ulcer, stomach ulcer.

Endocrine System: Infrequent: diabetes mellitus, goiter.

Hemic and Lymphatic System: Infrequent: anemia, thrombocythemia, thrombocytopenia, esoinophilia, erythrocytopenia.

Metabolic and Nutritional Disorders: Frequent: dehydration: Infrequent: gout, hypokalemia, increased creatine kinase, hyperglycemia, weight increase, increased stated dehydrogenase.

Musculoskeletal System: Frequent: bone fracture; Infrequent: muscle weak-

Musculoskeletal System: Frequent: bone fracture; Infrequent: muscle weakness, muscle fasciculation.

ness, muscle fasciculation.

Mervous System: Frequent: delusions, tremor, irritability, paresthesia, aggression, vertigo, ataxia, increased libido, restlessness, abnormal crying, nervousness, aphasia; Infrequent: cerebrovascular accident, intracranial hemorrhage, transient ischemic attack, emotional lability, neuralgia, coldness (localized), muscle spasm, dysphoria, gait abnormality, hyertonia, hypokinesia, neurodermatitis, numbness (localized), paranola, dysarthria, dysphasia, hostility, decreased libido, melancholia, emotional withdrawal, nystagmus, pacing.

Pennitatus Visutem: Forestate denose on them to probitis Infragrant exists.

decreased libido, melancholia, emotional withdrawal, nystagmus, pacing.

Respiratory System: Frequent: dyspnea, sore throat, bronchitis; Infrequent: episaxis, post nasad drip, pneumonia, hyperventilation, pulmonary congestion, wheezing, hypoxia, pharyngitis, pleurisy, pulmonary collapse, sleep apmea, snoring.

Skin and Appendages: Frequent: pruritus, diaphoresis, urticaria; Infrequent: dermatitis, erythema, skin discoloration, hyperkeratosis, alopecia, fungal dermatitis, herpes zoster, hirsutism, skin striae, niight sweats, skin ulcer.

Special Senses: Frequent: cataract, eye irritation, vision blurred: Infrequent: dry eyes, glaucoma, earache, tinnitus, blepharitis, decreased hearing, retinal hemorrhage, otitis externa, otitis media, bad taste, conjunctival hemorrhage, ear buzzing, motion sickness, spots before eyes.

Urogenital System: Frequent: urinary incontinence, nocturia: Infrequent: dysuria, hematuria, urinary urgency, metrorrhagia, cystitis, enuresis, prostate hypertrophy, pyelonephritis, inability to empty bladder, breast fibroadenosis, fibrocystic breast, mastitis, pyuria, renal failure, vaginitis.

Postintroduction Reports

### Postintroduction Reports

Postintroduction Reports
Voluntary reports of adverse events temporally associated with ARICEPT® that
have been received since market introduction that are not listed above, and that
there is inadequate data to determine the causal relationship with the drug
include the following: abdominal pain, agitation, cholecystitis, confusion, convulsions, hallucinations, heart block (all types), hemolytic anemia, hepatitis,
hyponatremia, neuroleptic malignant syndrome, pancreatitis, and rash.

Because strategies for the management of overdose are continually evolving, it is advisable to contact a Poison Control Center to determine the latest

recommendations for the management of an overdose of any drug.

As in any case of overdose, general supportive measures should be utilized. Overdosage with cholinesterase inhibitors can result in cholinergic criutilized. Overdosage with cholinesterase inhibitors can result in cholinergic crisis characterized by severe nausea, vomiting, salivation, sweating, bradycardia,
hypotension, respiratory depression, collapse and convulsions. Increasing muscle weakness is a possibility and may result in death if respiratory muscles are
involved. Tertiary anticholinergics such as atropine may be used as an antidotle
of ARICEPT® overdosage. Intravenous atropine sulfate titrated to effect is
recommended: an initial dose of 1.0 to 2.0 mg IV with subsequent doses based
upon clinical response. Atypical responses in blood pressure and heart rate have
been reported with other cholinomimetics when co-administered with quaternary anticholinergics such as glycopyrrolate. It is not known whether ARICEPT®
and/or its metabolites can be removed by dialysis (hemodialysis, peritoneal
dialysis, or hemofiltration).

Dose-related signs of toxicity in animals included reduced spontaneous
movement, prone position, staggering gait, lacrimation, clonic convulsions,
depressed respiration, salivation, miosis, tremors, fasciculation and lower body
surface temperature.

# DOSAGE AND ADMINISTRATION

DOSAGE AND ADMINISTRATION

The dosages of ARICEPT\* shown to be effective in controlled clinical trials are 5 mg and 10 mg administered once per day.

The higher dose of 10 mg did not provide a statistically significantly greater clinical benefit than 5 mg. There is a suggestion, however, based upon order of group mean scores and dose trend analyses of data from these clinical trials, that a daily dose of 10 mg of ARICEPT\* might provide additional benefit for some patients. Accordingly, whether or not to employ a dose of 10 mg is a matter of prescriber and patient preference.

Evidence from the controlled trials indicates that the 10 mg dose, with a one week titration, is likely to be associated with a higher incidence of cholinergic adverse events than the 5 mg dose. In open label trials using a 6 week titration, the frequency of these same adverse events was similar between the 5 mg and 10 mg dose groups. Therefore, because steady state is not achieved for 15 days and because the incidence of untoward effects may be influenced by the rate of dose escalation, treatment with a dose of 10 mg should not be contemplated untill patients have been on a daily dose of 5 mg for 4 to 6 weeks.

ARICEPT\* should be taken in the evening, just prior to retiring. ARICEPT\* can be taken with or without food.

# **HOW SUPPLIED**

10 mg (Yellow)

HOW SUPPLIED
AR(CEPT's is supplied as film-coated, round tablets containing either 5 mg or 10 mg of donepezil hydrochloride.
The 5 mg tablets are white. The strength, in mg (5), is debossed on one side and ARICEPT is debossed on the other side.
The 10 mg tablets are yellow. The strength, in mg (10), is debossed on one side and ARICEPT is debossed on the other side.

5 mg (White) Bottles of 30 (NDC# 62856-245-30) Bottles of 90 (NDC# 62856-245-90)

Unit Dose Blister Package 100 (10x10) (NDC# 62856-245-41)
Bottles of 30 (NDC# 62856-246-30)
Bottles of 90 (NDC# 62856-246-90) Unit Dose Blister Package 100 (10x10) (NDC# 62856-246-41)

Storage: Store at controlled room temperature, 15°C to 30°C (59°F to 86°F).

# 

ARICEPT® is a registered trademark of Eisai Co., Ltd. Manufactured and Marketed by Eisai Inc., Teaneck, NJ 07666 Marketed by Pfizer Inc. New York, NY 10017

© 2004 Fisai Inc