# Greenhouse Gas Emissions in the Annual Energy Outlook

EIA Energy Outlook, Modeling and Data Conference March 28, 2007 Washington, DC

> J. Alan Beamon, Director Coal and Electric Power Division



## **Energy Information Administration**

- Independent statistical agency within the Department of Energy
  - www.eia.doe.gov
- Produce monthly short-term and annual long-term forecasts of U.S. and world energy markets
- Short Term Energy Outlook
  - http://www.eia.doe.gov/emeu/steo/pub/contents.html
- Annual Energy Outlook, 2007
  - http://www.eia.doe.gov/oiaf/aeo/index.html
- International Energy Outlook, 2006
  - http://www.eia.doe.gov/oiaf/ieo/index.html
- Produce special analyses of emerging issues and the impacts of regulatory/legislative changes
  - <u>http://www.eia.doe.gov/oiaf/service\_rpts.htm</u>
  - <u>http://www.eia.doe.gov/oiaf/analysis.htm</u>
- EIA's analyses and projections should not be seen as advocating or reflecting any position of the Department of Energy, the Administration, or any other organization.

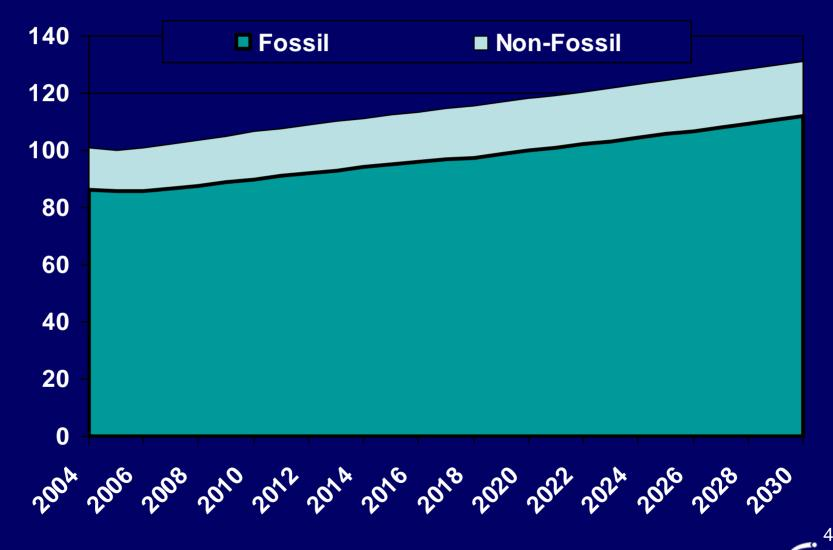


## **About the Annual Energy Outlook 2007**

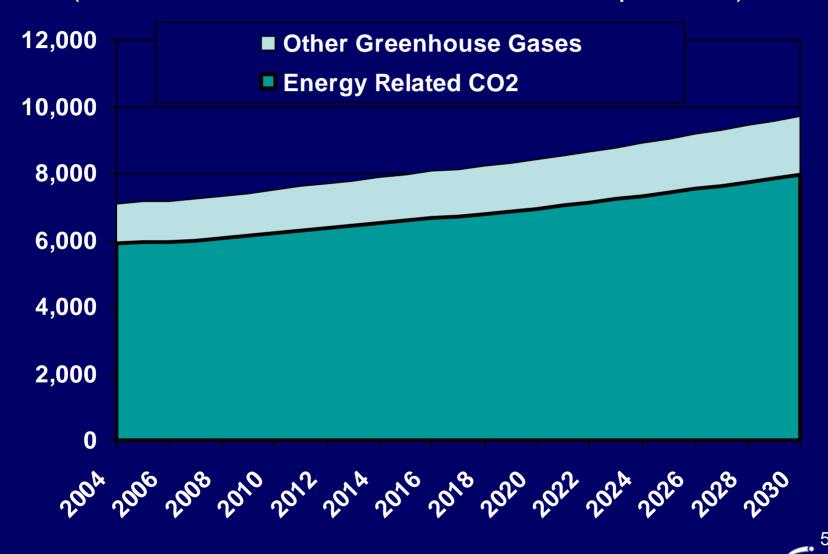
- Energy markets are uncertain!
- AEO2007 reference case based on current rules and regulations as of October 2006
- AEO2007 includes over 30 cases, including:
  - Three alternative economic growth cases
  - Three alternative oil/gas price cases
  - Three coal price cases
  - Dozens of alternative technology cases
    - Lower and higher renewable technology cost and performance cases
    - Lower and higher nuclear technology cost and performance cases
    - Lower and higher fossil technology cost and performance cases
    - Lower and higher end use technology cost and performance cases
  - Several regulatory sensitivity cases
  - All cases should be considered
- All projections are wrong!
- Greenhouse gas regulations would change the outlook!



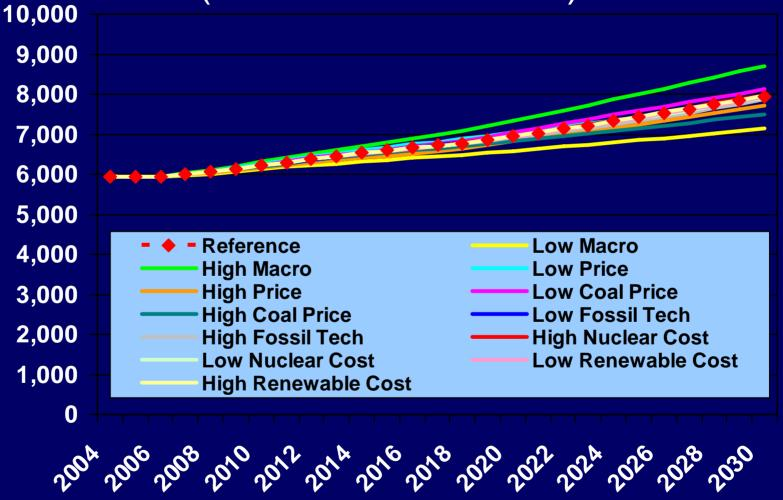
#### Total Energy Consumption (Quadrillion Btu)



#### Total Greenhouse Gas Emissions (Million Metric Tons Carbon Dioxide Equivalent)



## Energy Related Carbon Dioxide Emissions in Alternative Cases (Million Metric Tons)





# EIA Analyses Impacting Greenhouse Gas Emissions

- Energy Market Impacts of a Clean Energy Portfolio Standard – Follow-up, February 2007
- Energy Market and Economic Impacts of a Proposal to Reduce Greenhouse Gas Intensity with a Cap and Trade System, January 2007
- Energy and Economic Impacts of H.R. 5049, the Keep America Competitive Global Warming Policy Act, September 2006
- Energy Market Impacts of a Clean Energy Portfolio Standard, June 2006
- Energy Market Impacts of Alternative Greenhouse Gas Intensity Reduction Goals, March 2006



# EIA Analyses Impacting Greenhouse Gas Emissions, continued

- Impacts of the Modeled Recommendations of the National Commission on Energy Policy, April 2005
- Analysis of Senate Amendment 2028, the Climate Stewardship Act of 2003, May 2004
- Analysis of S. 1844, the Clear Skies Act of 2003; S. 843, the Clear Air Planning Act of 2003; and S. 366, the Clean Power Act of 2003, May 2004
- Analysis of S. 485, the Clear Skies Act of 2003, and S. 843, the Clean Air Planning Act of 2003, September 2003
- Analysis of S.139, the Climate Stewardship Act of 2003, June 2003



EIA Analyses Impacting Greenhouse Gas Emissions, continued

- Impacts of the Kyoto Protocol on U.S. Energy Markets and Economic Activity, October 1998
- Ongoing studies
  - Analysis of S. 280, the Climate Stewardship and Innovation Act of 2007
  - Proposal requiring 25 percent renewable fuels in the motor vehicle transportation and electricity markets by 2025



# Thank you

Energy Information Administration www.eia.doe.gov

J. Alan Beamon Joseph.Beamon@eia.doe.gov 202-586-2025

