December 23, 2003

To: County Commissioners

Community Corrections Directors

Sheriffs

Local Public Safety Coordinating Council Chairs

From: Ginger Martin, Assistant Director

Subj: COMMUNITY CORRECTIONS OUTCOME MEASURES FOR 1st HALF 2003

Enclosed are the 1st Half 2003 performance outcome measure results for the state. Meeting these outcomes is part of the intergovernmental agreement between the state and the county. The outcome measures are:

- 1. Reduce recidivism, as measured by felony convictions from initial admission to probation, tracking for three years from admission.
- 2. Reduce recidivism, as measured by felony convictions from first release to parole/post-prison supervision, tracking for three years from release.
- 3. Increase the percentage of positive case closures for offenders on probation.
- 4. Increase the percentage of positive case closures for offenders on parole/post-prison supervision.
- 5. Reduce the rate of high-risk offenders on abscond status.
- 6. Increase the percentage of restitution and compensatory fines collected that is owed to victims (this outcome is in development and is not being reported out on at this time).

More detail, as well as historical data for each county, can be found on the Department of Corrections website at www.doc.state.or.us/community_corrections. For comparison purposes, we have included tables and charts showing each county's outcome for the 1st Half 2003. If you do not see certain charts specific to your county's performance, it is because the number of offenders in the category was very small, making the results too much subject to chance to present.

If you have any questions, comments, or suggestions about the attachments, please contact Denise Sitler at (503) 945-9061 or by email at denise.sitler@doc.state.or.us.

c: Central Office Administration Director's Office

TABLE OF CONTENTS

STATEWIDE	5
BAKER COUNTY	10
BENTON COUNTY	11
CLACKAMAS COUNTY	13
CLATSOP COUNTY	19
COLUMBIA COUNTY	22
COOS COUNTY	25
CROOK COUNTY	30
CURRY COUNTY	31
DESCHUTES COUNTY	33
DOUGLAS COUNTY	39
GRANT COUNTY	44
HARNEY COUNTY	45
HOOD RIVER COUNTY	46
JACKSON COUNTY	47
JEFFERSON COUNTY	52
JOSEPHINE COUNTY	55
KLAMATH/LAKE COUNTY	60
LANE COUNTY	66
LINCOLN COUNTY	71
LINN COUNTY	73
MALHEUR COUNTY	79
MARION COUNTY	84
MULTNOMAH COUNTY	89
POLK COUNTY	102
TILLAMOOK COUNTY	105
TRI-COUNTY (GILLIAM/SHERMAN/WHEELER)	108
UMATILLA/MORROW COUNTY	109
UNION/WALLOWA COUNTY	115
WASCO COUNTY	119
WASHINGTON COUNTY	120
YAMHILL COUNTY	125
POSITIVE CASE CLOSURES	
STATEWIDE	130
BENTON COUNTY	146
CLACKAMAS COUNTY	147
CLATSOP COUNTY	149
COLUMBIA COUNTY	150

COOS COUNTY	151
CURRY COUNTY	153
DESCHUTES COUNTY	154
DOUGLAS COUNTY	156
HOOD RIVER COUNTY	158
JACKSON COUNTY	159
JEFFERSON COUNTY	161
JOSEPHINE COUNTY	162
KLAMATH/LAKE COUNTY	164
LANE COUNTY	166
LINCOLN COUNTY	168
LINN COUNTY	170
MALHEUR COUNTY	172
MARION COUNTY	174
MULTNOMAH COUNTY	176
POLK COUNTY	178
TILLAMOOK COUNTY	180
UMATILLA/MORROW COUNTY	181
UNION/WALLOWA COUNTY	183
WASCO COUNTY	184
WASHINGTON COUNTY	185
YAMHILL COUNTY	187
LIIGH BIOK ADOGONDO	
HIGH RISK ABSCONDS	400
STATEWIDE	
BAKER COUNTY	
BENTON COUNTY	
CLACKAMAS COUNTY	
CLATSOP COUNTY	
COLUMBIA COUNTY	
COOS COUNTY	
CROOK COUNTY	
CURRY COUNTY	
DESCHUTES COUNTY	
DOUGLAS COUNTY	
HARNEY COUNTY	
HOOD RIVER COUNTY	
JACKSON COUNTY	
JEFFERSON COUNTY	
JOSEPHINE COUNTY	
KLAMATH COUNTY	210

LANE COUNTY	212
LINCOLN COUNTY	213
LINN COUNTY	214
MALHEUR COUNTY	215
MARION COUNTY	216
MORROW COUNTY	217
MULTNOMAH COUNTY	218
POLK COUNTY	219
TILLAMOOK COUNTY	220
UMATILLA/MORROW COUNTY	221
UNION/WALLOWA COUNTY	222
WASCO COUNTY	223
WASHINGTON COUNTY	224
YAMHILL COUNTY	225

All Offenders Updated 11/4/03

IDDODATION

Cumulative Percent Convicted of Any Felony After First Release to Parole/PPS	PAROLE/PI	PS				PROBATION			
Percent convicted in months Total To	Cumu	lative Percent	t Convicted	of Any Fe	lony	Cumulative Po	ercent Conv	icted of An	y Felony
Cohort 12 24 36 released 12 24 36 sentenced 1st/87 15.2 26.8 36.3 906 2nd/87 18.5 31.4 38.9 1049 1st/88 19.0 31.3 38.5 1093 2nd/88 16.6 29.7 36.6 1078 1st/89 17.2 28.2 33.8 1137 20d/89 18.3 27.7 34.3 1166 1st/90 19.6 30.0 36.6 1406 11.3 17.8 22.0 4501 2nd/90 14.6 24.9 31.6 1475 11.0 17.7 21.9 3856 1st/91 14.6 26.0 32.9 1545 10.4 16.8 21.8 4280 2nd/91 13.7 24.8 33.3 1450 10.5 18.2 22.1 383 1st/92 13.9 23.8 31.3 1667 10.3 17.1 21.4 4383 2nd/92		After First Rel	ease to Par	ole/PPS		After First S	Sentence to	Felony Pro	bation
Cohort 12 24 36 released 12 24 36 sentenced 1st/87 15.2 26.8 36.3 906 2nd/87 18.5 31.4 38.9 1049 1st/88 19.0 31.3 38.5 1093 2nd/88 16.6 29.7 36.6 1078 1st/89 17.2 28.2 33.8 1137 20d/89 18.3 27.7 34.3 1166 1st/90 19.6 30.0 36.6 1406 11.3 17.8 22.0 4501 2nd/90 14.6 24.9 31.6 1475 11.0 17.7 21.9 3856 1st/91 14.6 26.0 32.9 1545 10.4 16.8 21.8 4280 2nd/91 13.7 24.8 33.3 1450 10.5 18.2 22.1 3839 1st/92 13.9 23.8 31.3 1667 10.3 17.1 21.4 4383 2nd/92								-	
Cohort 12 24 36 released 12 24 36 sentenced 1st/87 15.2 26.8 36.3 906 2nd/87 18.5 31.4 38.9 1049 1st/88 19.0 31.3 38.5 1093 2nd/88 16.6 29.7 36.6 1078 1st/89 17.2 28.2 33.8 1137 20d/89 18.3 27.7 34.3 1166 1st/90 19.6 30.0 36.6 1406 11.3 17.8 22.0 4501 2nd/90 14.6 24.9 31.6 1475 11.0 17.7 21.9 3856 1st/91 14.6 26.0 32.9 1545 10.4 16.8 21.8 4280 2nd/91 13.7 24.8 33.3 1450 10.5 18.2 22.1 3839 1st/92 13.9 23.8 31.3 1667 10.3 17.1 21.4 4383 2nd/92									
1st/87 15.2 26.8 36.3 906 2nd/87 18.5 31.4 38.9 1049 1st/88 19.0 31.3 38.5 1093 2nd/88 16.6 29.7 36.6 1078 1st/89 17.2 28.2 33.8 1137 2nd/89 18.3 27.7 34.3 1166 1st/90 19.6 30.0 36.6 1406 11.3 17.8 22.0 4501 2nd/90 14.6 24.9 31.6 1475 11.0 17.7 21.9 3856 1st/91 14.6 26.0 32.9 1545 10.4 16.8 21.8 4280 2nd/91 13.7 24.8 33.3 1450 10.5 18.2 22.1 3836 1st/92 13.9 23.8 31.3 1667 10.3 17.1 21.4 4383 2nd/92 14.0 23.6 29.7 1680 10.4 17.6		Percent con	victed in	months	Total	Percent con	victed in	months	Total
2nd/87	Cohort	12	24	36	released	12	24	36 se	entenced
2nd/87	_								
1st/88	1st/87								
2nd/88 16.6 29.7 36.6 1078 1st/89 17.2 28.2 33.8 1137 2nd/89 18.3 27.7 34.3 1166 1st/90 19.6 30.0 36.6 1406 11.3 17.8 22.0 4501 2nd/90 14.6 24.9 31.6 1475 11.0 17.7 21.9 3856 1st/91 14.6 26.0 32.9 1545 10.4 16.8 21.8 4280 2nd/91 13.7 24.8 33.3 1450 10.5 18.2 22.1 3839 1st/92 13.9 23.8 31.3 1667 10.3 17.1 21.4 4383 2nd/92 14.0 23.6 29.7 1680 10.4 17.6 22.0 3982 1st/93 15.4 25.2 31.7 1522 11.7 18.9 23.0 4176 2nd/93 13.6 24.0 30.6 1601 <th>2nd/87</th> <th>18.5</th> <th>31.4</th> <th>38.9</th> <th>1049</th> <th></th> <th></th> <th></th> <th></th>	2nd/87	18.5	31.4	38.9	1049				
Tst/89	1st/88	19.0	31.3	38.5	1093				
2nd/89 18.3 27.7 34.3 1166 1st/90 19.6 30.0 36.6 1406 11.3 17.8 22.0 4501 2nd/90 14.6 24.9 31.6 1475 11.0 17.7 21.9 3856 1st/91 14.6 26.0 32.9 1545 10.4 16.8 21.8 4280 2nd/91 13.7 24.8 33.3 1450 10.5 18.2 22.1 3839 1st/92 13.9 23.8 31.3 1667 10.3 17.1 21.4 4383 2nd/92 14.0 23.6 29.7 1680 10.4 17.6 22.0 3982 1st/93 15.4 25.2 31.7 1522 11.7 18.9 23.0 4176 2nd/93 13.6 24.0 30.6 1601 11.2 18.3 23.0 4079 1st/94 13.3 23.0 30.7 1494 12.2 20.6 </th <th>2nd/88</th> <th></th> <th>29.7</th> <th>36.6</th> <th>1078</th> <th></th> <th></th> <th></th> <th></th>	2nd/88		29.7	36.6	1078				
1st/90 19.6 30.0 36.6 1406 11.3 17.8 22.0 4501 2nd/90 14.6 24.9 31.6 1475 11.0 17.7 21.9 3856 1st/91 14.6 26.0 32.9 1545 10.4 16.8 21.8 4280 2nd/91 13.7 24.8 33.3 1450 10.5 18.2 22.1 3839 1st/92 13.9 23.8 31.3 1667 10.3 17.1 21.4 4383 2nd/92 14.0 23.6 29.7 1680 10.4 17.6 22.0 3982 1st/93 15.4 25.2 31.7 1522 11.7 18.9 23.0 4176 2nd/93 13.6 24.0 30.6 1601 11.2 18.3 23.0 4079 1st/94 13.3 23.0 30.7 1494 12.2 20.6 25.5 4317 2nd/94 13.6 22.6 </th <th></th> <th></th> <th>28.2</th> <th></th> <th>1137</th> <th></th> <th></th> <th></th> <th></th>			28.2		1137				
2nd/90 14.6 24.9 31.6 1475 11.0 17.7 21.9 3856 1st/91 14.6 26.0 32.9 1545 10.4 16.8 21.8 4280 2nd/91 13.7 24.8 33.3 1450 10.5 18.2 22.1 3839 1st/92 13.9 23.8 31.3 1667 10.3 17.1 21.4 4383 2nd/92 14.0 23.6 29.7 1680 10.4 17.6 22.0 3982 1st/93 15.4 25.2 31.7 1522 11.7 18.9 23.0 4176 2nd/93 13.6 24.0 30.6 1601 11.2 18.3 23.0 4079 1st/94 13.3 23.0 30.7 1494 12.2 20.6 25.5 4317 2nd/94 13.6 22.6 28.9 1566 12.2 20.5 25.0 4088 1st/95 14.3 23.9 </th <th></th> <th></th> <th></th> <th></th> <th></th> <th></th> <th></th> <th></th> <th></th>									
1st/91 14.6 26.0 32.9 1545 10.4 16.8 21.8 4280 2nd/91 13.7 24.8 33.3 1450 10.5 18.2 22.1 3839 1st/92 13.9 23.8 31.3 1667 10.3 17.1 21.4 4383 2nd/92 14.0 23.6 29.7 1680 10.4 17.6 22.0 3982 1st/93 15.4 25.2 31.7 1522 11.7 18.9 23.0 4176 2nd/93 13.6 24.0 30.6 1601 11.2 18.3 23.0 4079 1st/94 13.3 23.0 30.7 1494 12.2 20.6 25.5 4317 2nd/94 13.6 22.6 28.9 1566 12.2 20.5 25.0 4088 1st/95 14.3 23.9 30.6 1625 13.9 21.6 26.6 4606 2nd/95 16.0 25.6 </th <th>1st/90</th> <th>19.6</th> <th>30.0</th> <th>36.6</th> <th>1406</th> <th>11.3</th> <th>17.8</th> <th>22.0</th> <th>4501</th>	1st/90	19.6	30.0	36.6	1406	11.3	17.8	22.0	4501
2nd/91 13.7 24.8 33.3 1450 10.5 18.2 22.1 3839 1st/92 13.9 23.8 31.3 1667 10.3 17.1 21.4 4383 2nd/92 14.0 23.6 29.7 1680 10.4 17.6 22.0 3982 1st/93 15.4 25.2 31.7 1522 11.7 18.9 23.0 4176 2nd/93 13.6 24.0 30.6 1601 11.2 18.3 23.0 4079 1st/94 13.3 23.0 30.7 1494 12.2 20.6 25.5 4317 2nd/94 13.6 22.6 28.9 1566 12.2 20.5 25.0 4088 1st/95 14.3 23.9 30.6 1625 13.9 21.6 26.6 4606 2nd/95 16.0 25.6 33.5 1868 12.3 20.1 25.3 4529 1st/96 12.3 25.0 </th <th></th> <th></th> <th>24.9</th> <th></th> <th></th> <th></th> <th></th> <th>21.9</th> <th></th>			24.9					21.9	
1st/92 13.9 23.8 31.3 1667 10.3 17.1 21.4 4383 2nd/92 14.0 23.6 29.7 1680 10.4 17.6 22.0 3982 1st/93 15.4 25.2 31.7 1522 11.7 18.9 23.0 4176 2nd/93 13.6 24.0 30.6 1601 11.2 18.3 23.0 4079 1st/94 13.3 23.0 30.7 1494 12.2 20.6 25.5 4317 2nd/94 13.6 22.6 28.9 1566 12.2 20.5 25.0 4088 1st/95 14.3 23.9 30.6 1625 13.9 21.6 26.6 4606 2nd/95 16.0 25.6 33.5 1868 12.3 20.1 25.3 4529 1st/96 12.3 25.0 31.7 1843 11.1 19.3 24.4 4778 2nd/96 12.5 24.1 </th <th>1st/91</th> <th>14.6</th> <th>26.0</th> <th>32.9</th> <th>1545</th> <th>10.4</th> <th>16.8</th> <th>21.8</th> <th>4280</th>	1st/91	14.6	26.0	32.9	1545	10.4	16.8	21.8	4280
2nd/92 14.0 23.6 29.7 1680 10.4 17.6 22.0 3982 1st/93 15.4 25.2 31.7 1522 11.7 18.9 23.0 4176 2nd/93 13.6 24.0 30.6 1601 11.2 18.3 23.0 4079 1st/94 13.3 23.0 30.7 1494 12.2 20.6 25.5 4317 2nd/94 13.6 22.6 28.9 1566 12.2 20.5 25.0 4088 1st/95 14.3 23.9 30.6 1625 13.9 21.6 26.6 4606 2nd/95 16.0 25.6 33.5 1868 12.3 20.1 25.3 4529 1st/96 12.3 25.0 31.7 1843 11.1 19.3 24.4 4778 2nd/96 12.5 24.1 31.5 1972 11.0 18.6 23.3 4398 1st/97 12.6 23.4 </th <th></th> <th></th> <th></th> <th></th> <th>1450</th> <th></th> <th>18.2</th> <th></th> <th></th>					1450		18.2		
1st/93 15.4 25.2 31.7 1522 11.7 18.9 23.0 4176 2nd/93 13.6 24.0 30.6 1601 11.2 18.3 23.0 4079 1st/94 13.3 23.0 30.7 1494 12.2 20.6 25.5 4317 2nd/94 13.6 22.6 28.9 1566 12.2 20.5 25.0 4088 1st/95 14.3 23.9 30.6 1625 13.9 21.6 26.6 4606 2nd/95 16.0 25.6 33.5 1868 12.3 20.1 25.3 4529 1st/96 12.3 25.0 31.7 1843 11.1 19.3 24.4 4778 2nd/96 12.5 24.1 31.5 1972 11.0 18.6 23.3 4398 1st/97 12.6 23.4 29.6 1933 11.0 19.1 23.9 4629 2nd/97 12.9 23.0 </th <th>1st/92</th> <th>13.9</th> <th>23.8</th> <th>31.3</th> <th>1667</th> <th>10.3</th> <th>17.1</th> <th>21.4</th> <th>4383</th>	1st/92	13.9	23.8	31.3	1667	10.3	17.1	21.4	4383
2nd/93 13.6 24.0 30.6 1601 11.2 18.3 23.0 4079 1st/94 13.3 23.0 30.7 1494 12.2 20.6 25.5 4317 2nd/94 13.6 22.6 28.9 1566 12.2 20.5 25.0 4088 1st/95 14.3 23.9 30.6 1625 13.9 21.6 26.6 4606 2nd/95 16.0 25.6 33.5 1868 12.3 20.1 25.3 4529 1st/96 12.3 25.0 31.7 1843 11.1 19.3 24.4 4778 2nd/96 12.5 24.1 31.5 1972 11.0 18.6 23.3 4398 1st/97 12.6 23.4 29.6 1933 11.0 19.1 23.9 4629 2nd/97 12.9 23.0 29.6 1795 13.9 22.0 26.8 4366 1st/98 12.9 23.2 </th <th>2nd/92</th> <th></th> <th></th> <th>29.7</th> <th>1680</th> <th>10.4</th> <th></th> <th>22.0</th> <th>3982</th>	2nd/92			29.7	1680	10.4		22.0	3982
1st/94 13.3 23.0 30.7 1494 12.2 20.6 25.5 4317 2nd/94 13.6 22.6 28.9 1566 12.2 20.5 25.0 4088 1st/95 14.3 23.9 30.6 1625 13.9 21.6 26.6 4606 2nd/95 16.0 25.6 33.5 1868 12.3 20.1 25.3 4529 1st/96 12.3 25.0 31.7 1843 11.1 19.3 24.4 4778 2nd/96 12.5 24.1 31.5 1972 11.0 18.6 23.3 4398 1st/97 12.6 23.4 29.6 1933 11.0 19.1 23.9 4629 2nd/97 12.9 23.0 29.6 1795 13.9 22.0 26.8 4366 1st/98 12.9 23.2 29.4 1983 13.3 21.2 26.2 4826 2nd/98 13.9 23.5 </th <th></th> <th></th> <th></th> <th></th> <th></th> <th></th> <th></th> <th></th> <th></th>									
2nd/94 13.6 22.6 28.9 1566 12.2 20.5 25.0 4088 1st/95 14.3 23.9 30.6 1625 13.9 21.6 26.6 4606 2nd/95 16.0 25.6 33.5 1868 12.3 20.1 25.3 4529 1st/96 12.3 25.0 31.7 1843 11.1 19.3 24.4 4778 2nd/96 12.5 24.1 31.5 1972 11.0 18.6 23.3 4398 1st/97 12.6 23.4 29.6 1933 11.0 19.1 23.9 4629 2nd/97 12.9 23.0 29.6 1795 13.9 22.0 26.8 4366 1st/98 12.9 23.2 29.4 1983 13.3 21.2 26.2 4826 2nd/98 13.9 23.5 30.4 2271 11.9 19.2 24.1 4840 1st/99 15.3 25.3 </th <th>2nd/93</th> <th>13.6</th> <th>24.0</th> <th>30.6</th> <th>1601</th> <th></th> <th></th> <th>23.0</th> <th></th>	2nd/93	13.6	24.0	30.6	1601			23.0	
1st/95 14.3 23.9 30.6 1625 13.9 21.6 26.6 4606 2nd/95 16.0 25.6 33.5 1868 12.3 20.1 25.3 4529 1st/96 12.3 25.0 31.7 1843 11.1 19.3 24.4 4778 2nd/96 12.5 24.1 31.5 1972 11.0 18.6 23.3 4398 1st/97 12.6 23.4 29.6 1933 11.0 19.1 23.9 4629 2nd/97 12.9 23.0 29.6 1795 13.9 22.0 26.8 4366 1st/98 12.9 23.2 29.4 1983 13.3 21.2 26.2 4826 2nd/98 13.9 23.5 30.4 2271 11.9 19.2 24.1 4840 1st/99 15.3 25.3 32.6 2298 12.0 19.3 23.9 4853 2nd/99 14.5 25.3 </th <th>1st/94</th> <th>13.3</th> <th>23.0</th> <th>30.7</th> <th>1494</th> <th></th> <th>20.6</th> <th>25.5</th> <th>4317</th>	1st/94	13.3	23.0	30.7	1494		20.6	25.5	4317
2nd/95 16.0 25.6 33.5 1868 12.3 20.1 25.3 4529 1st/96 12.3 25.0 31.7 1843 11.1 19.3 24.4 4778 2nd/96 12.5 24.1 31.5 1972 11.0 18.6 23.3 4398 1st/97 12.6 23.4 29.6 1933 11.0 19.1 23.9 4629 2nd/97 12.9 23.0 29.6 1795 13.9 22.0 26.8 4366 1st/98 12.9 23.2 29.4 1983 13.3 21.2 26.2 4826 2nd/98 13.9 23.5 30.4 2271 11.9 19.2 24.1 4840 1st/99 15.3 25.3 32.6 2298 12.0 19.3 23.9 4853 2nd/99 14.5 25.3 32.6 2462 12.6 19.7 24.3 4671 1st/00 12.2 23.2 </th <th></th> <th>13.6</th> <th></th> <th></th> <th></th> <th></th> <th></th> <th></th> <th></th>		13.6							
1st/96 12.3 25.0 31.7 1843 11.1 19.3 24.4 4778 2nd/96 12.5 24.1 31.5 1972 11.0 18.6 23.3 4398 1st/97 12.6 23.4 29.6 1933 11.0 19.1 23.9 4629 2nd/97 12.9 23.0 29.6 1795 13.9 22.0 26.8 4366 1st/98 12.9 23.2 29.4 1983 13.3 21.2 26.2 4826 2nd/98 13.9 23.5 30.4 2271 11.9 19.2 24.1 4840 1st/99 15.3 25.3 32.6 2298 12.0 19.3 23.9 4853 2nd/99 14.5 25.3 32.6 2462 12.6 19.7 24.3 4671 1st/00 12.2 23.2 30.5 2429 11.4 19.8 24.0 4960 2nd/00 13.9 24.2 </th <th></th> <th></th> <th></th> <th></th> <th></th> <th></th> <th></th> <th></th> <th></th>									
2nd/96 12.5 24.1 31.5 1972 11.0 18.6 23.3 4398 1st/97 12.6 23.4 29.6 1933 11.0 19.1 23.9 4629 2nd/97 12.9 23.0 29.6 1795 13.9 22.0 26.8 4366 1st/98 12.9 23.2 29.4 1983 13.3 21.2 26.2 4826 2nd/98 13.9 23.5 30.4 2271 11.9 19.2 24.1 4840 1st/99 15.3 25.3 32.6 2298 12.0 19.3 23.9 4853 2nd/99 14.5 25.3 32.6 2462 12.6 19.7 24.3 4671 1st/00 12.2 23.2 30.5 2429 11.4 19.8 24.0 4960 2nd/00 13.9 24.2 2417 12.0 19.3 4425 1st/01 14.8 24.3 2582 11.4 </th <th>2nd/95</th> <th></th> <th></th> <th></th> <th></th> <th></th> <th></th> <th></th> <th>4529</th>	2nd/95								4529
1st/97 12.6 23.4 29.6 1933 11.0 19.1 23.9 4629 2nd/97 12.9 23.0 29.6 1795 13.9 22.0 26.8 4366 1st/98 12.9 23.2 29.4 1983 13.3 21.2 26.2 4826 2nd/98 13.9 23.5 30.4 2271 11.9 19.2 24.1 4840 1st/99 15.3 25.3 32.6 2298 12.0 19.3 23.9 4853 2nd/99 14.5 25.3 32.6 2462 12.6 19.7 24.3 4671 1st/00 12.2 23.2 30.5 2429 11.4 19.8 24.0 4960 2nd/00 13.9 24.2 2417 12.0 19.3 4425 1st/01 14.8 24.3 2582 11.4 19.0 4861 2nd/01 12.5 2598 12.1 4464	1st/96	12.3	25.0	31.7		11.1	19.3	24.4	4778
2nd/97 12.9 23.0 29.6 1795 13.9 22.0 26.8 4366 1st/98 12.9 23.2 29.4 1983 13.3 21.2 26.2 4826 2nd/98 13.9 23.5 30.4 2271 11.9 19.2 24.1 4840 1st/99 15.3 25.3 32.6 2298 12.0 19.3 23.9 4853 2nd/99 14.5 25.3 32.6 2462 12.6 19.7 24.3 4671 1st/00 12.2 23.2 30.5 2429 11.4 19.8 24.0 4960 2nd/00 13.9 24.2 2417 12.0 19.3 4425 1st/01 14.8 24.3 2582 11.4 19.0 4861 2nd/01 12.5 2598 12.1 4464		12.5	24.1					23.3	
1st/98 12.9 23.2 29.4 1983 13.3 21.2 26.2 4826 2nd/98 13.9 23.5 30.4 2271 11.9 19.2 24.1 4840 1st/99 15.3 25.3 32.6 2298 12.0 19.3 23.9 4853 2nd/99 14.5 25.3 32.6 2462 12.6 19.7 24.3 4671 1st/00 12.2 23.2 30.5 2429 11.4 19.8 24.0 4960 2nd/00 13.9 24.2 2417 12.0 19.3 4425 1st/01 14.8 24.3 2582 11.4 19.0 4861 2nd/01 12.5 2598 12.1 4464									
2nd/98 13.9 23.5 30.4 2271 11.9 19.2 24.1 4840 1st/99 15.3 25.3 32.6 2298 12.0 19.3 23.9 4853 2nd/99 14.5 25.3 32.6 2462 12.6 19.7 24.3 4671 1st/00 12.2 23.2 30.5 2429 11.4 19.8 24.0 4960 2nd/00 13.9 24.2 2417 12.0 19.3 4425 1st/01 14.8 24.3 2582 11.4 19.0 4861 2nd/01 12.5 2598 12.1 4464									
1st/99 15.3 25.3 32.6 2298 12.0 19.3 23.9 4853 2nd/99 14.5 25.3 32.6 2462 12.6 19.7 24.3 4671 1st/00 12.2 23.2 30.5 2429 11.4 19.8 24.0 4960 2nd/00 13.9 24.2 2417 12.0 19.3 4425 1st/01 14.8 24.3 2582 11.4 19.0 4861 2nd/01 12.5 2598 12.1 4464									
2nd/99 14.5 25.3 32.6 2462 12.6 19.7 24.3 4671 1st/00 12.2 23.2 30.5 2429 11.4 19.8 24.0 4960 2nd/00 13.9 24.2 2417 12.0 19.3 4425 1st/01 14.8 24.3 2582 11.4 19.0 4861 2nd/01 12.5 2598 12.1 4464									
1st/00 12.2 23.2 30.5 2429 11.4 19.8 24.0 4960 2nd/00 13.9 24.2 2417 12.0 19.3 4425 1st/01 14.8 24.3 2582 11.4 19.0 4861 2nd/01 12.5 2598 12.1 4464	1st/99				2298			23.9	
2nd/00 13.9 24.2 2417 12.0 19.3 4425 1st/01 14.8 24.3 2582 11.4 19.0 4861 2nd/01 12.5 2598 12.1 4464	2nd/99								
1st/01 14.8 24.3 2582 11.4 19.0 4861 2nd/01 12.5 2598 12.1 4464				30.5				24.0	
2nd/01 12.5 2598 12.1 4464									
			24.3				19.0		
1st/02 11.9 2436 12.0 4817	2nd/01	12.5			2598				4464
	1st/02	11.9			2436	12.0			4817

Parole:

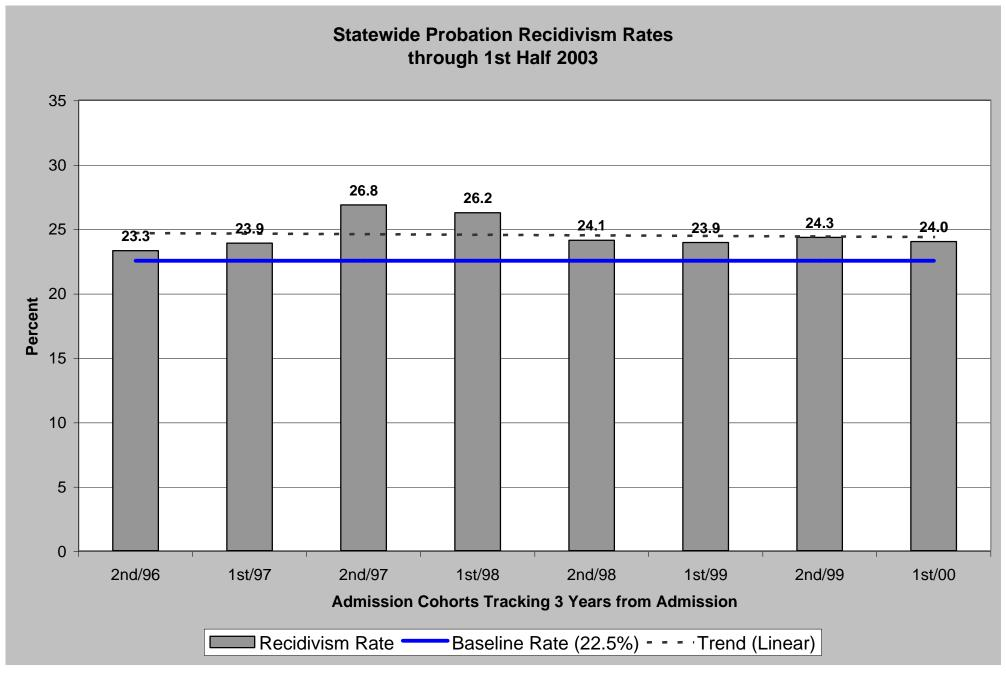
DAROLE/DDC

Recidivism is defined as the total percentage of a release cohort that was convicted of any felony at any time within the specified number of months following release from prison.

A release cohort is defined as comprising all individuals who were released to parole or PPS during a six month period. It excludes those released from prison following a revocation from parole/PPS. Inmates initially released on temporary or transitional leave are also included as of their parole or PPS date.

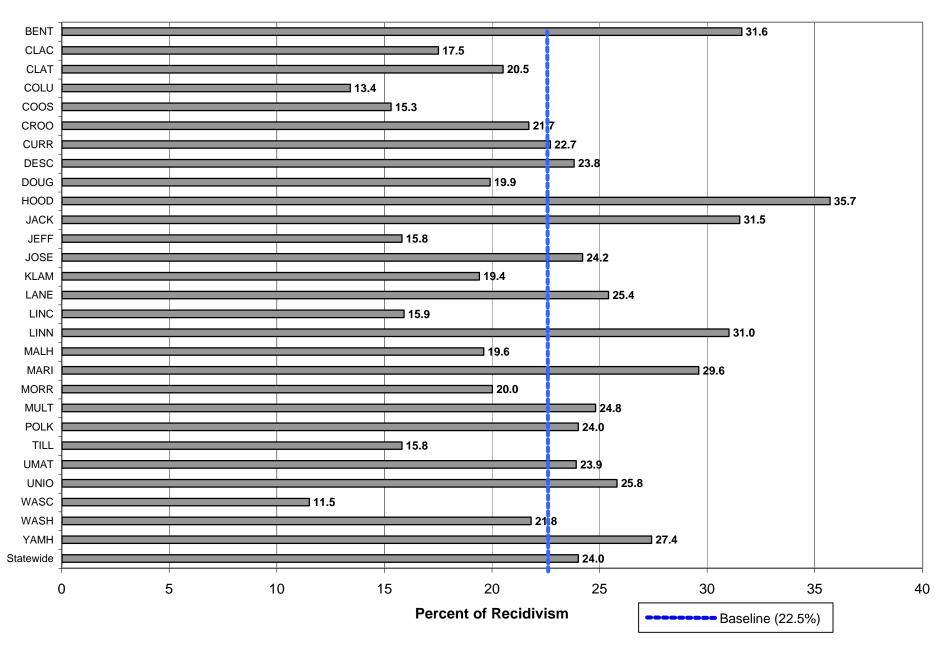
Probation: Recidivism is defined as the total percentage of an admission cohort that was convicted of any felony at any time within the specified number of months after beginning probation.

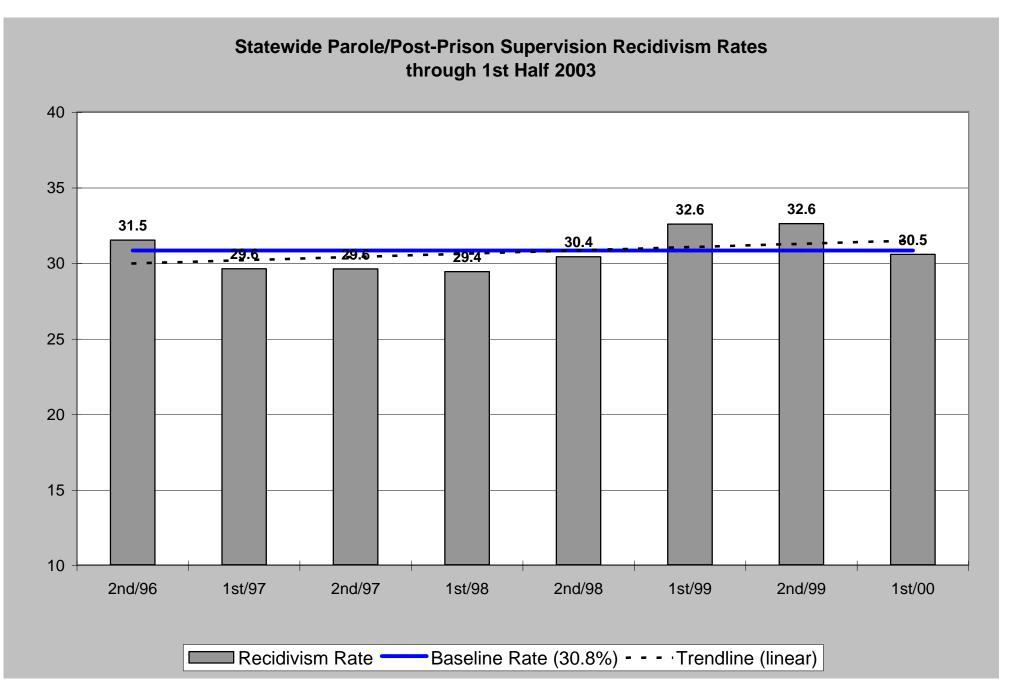
An admission cohort is defined as comprising all individuals who were sentenced for the first time to felony probation during the same six month period. Some offenders have been sentenced to probation more than once. Each new probation admission is considered a separate case.



Probation Recidivism by County for 1st Half 2003

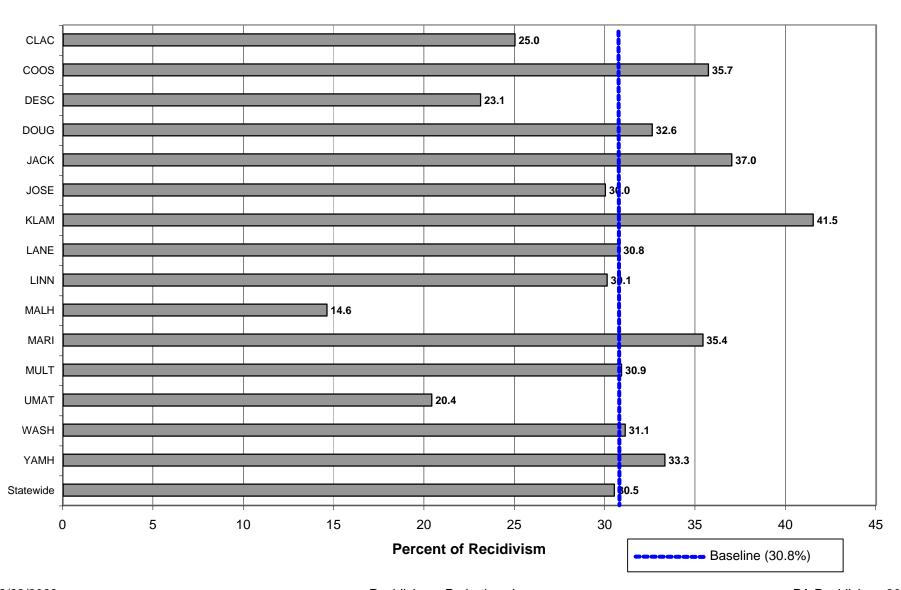
(Number of Closures >30)





Parole/Post-Prison Supervision Recidivism by County for 1st Half 2003

(Number of Closures >30)



Baker

PAROLE/PPS

Cumulative Percent Convicted of Any Felony
After First Release to Parole/PPS

Release	Percent convicted in months			
Cohort	12	24	36	
2nd/94	0.0	0.0	33.3	
1st/95	0.0	0.0	25.0	
2nd/95	33.3	33.3	100.0	
1st/96	33.3	33.3	40.0	
2nd/96	33.3	40.0	45.5	
1st/97	0.0	0.0	12.5	
2nd/97	0.0	66.7	66.7	
1st/98	33.3	33.3	50.0	
2nd/98	30.0	30.0	36.4	
1st/99	0.0	28.6	22.2	
2nd/99	0.0	0.0	0.0	
1st/00	0.0	16.7	25.0	
2nd/00	0.0	0.0		
1st/01	25.0	25.0		
2nd/01	22.2			
1st/02	0.0			

PROBATION

Cumulative Percent *Convicted of Any Felony*After First Sentence to Felony Probation

Percent conv	ricted in r	nonths
12	24	36
0.0	10.0	10.0
18.8	22.2	23.5
20.0	29.0	29.0
21.4	30.8	30.8
15.4	13.3	28.6
22.2	22.2	20.0
5.0	15.8	15.8
26.3	41.2	44.4
0.0	0.0	0.0
15.4	21.4	33.3
12.5	17.6	17.6
13.3	13.3	13.3
7.4	14.8	
16.7	18.8	
11.8		
22.6		

Note: Slight changes from previous reports may occur due to data updating/editing.

Parole: Recidivism is defined as the total percentage of a release cohort that was *convicted of any felony* at *any time* within the specified number of months following release from prison.

A release cohort is defined as comprising all individuals who were released to parole or PPS during a six month period. It excludes those released from prison following a revocation from parole/PPS. Inmates initially released on temporary or transitional leave are also included as of their parole or PPS date.

A county's release cohorts are defined as offenders under the county's supervision at the end of the specified number of months following release from incarceration, plus offenders who committed new felonies within that period.

Probation: Recidivism is defined as the total percentage of an admission cohort that was *convicted of any felony* at *any time* within the specified number of months after beginning probation. New convictions within 60 days of the original sentence are not counted, as they are assumed to be due to later court hearings for crimes committed prior or current to the subject probation.

An admission cohort is defined as comprising all individuals who were sentenced for the first time to *felony* probation during the same six month period. Some offenders have been sentenced to probation more than once. Each new probation admission is considered a separate case.

A county's admission cohorts are defined as offenders under the county's supervision at the end of the specified number of months following admission to probation, plus offenders who committed new felonies within that period.

Benton

PAROLE/PPS

Cumulative Percent Convicted of Any Felony
After First Release to Parole/PPS

	Percent convicted in months			
Cohort	12	24	36	
2nd/94	23.1	53.8	53.8	
1st/95	23.1	53.8	53.8	
2nd/95	27.3	45.5	45.5	
1st/96	18.8	26.7	40.0	
2nd/96	22.2	27.8	27.8	
1st/97	6.7	6.3	18.8	
2nd/97	16.7	27.3	50.0	
1st/98	7.7	15.4	15.4	
2nd/98	9.5	19.0	19.0	
1st/99	21.1	33.3	38.1	
2nd/99	7.1	47.1	52.9	
1st/00	9.1	10.0	40.0	
2nd/00	7.1	10.5		
1st/01	9.5	22.7		
2nd/01	3.8			
1st/02	9.5	•		

PROBATION

Cumulative Percent Convicted of Any Felony
After First Sentence to Felony Probation

Percent conv	ricted in r	nonths
12	24	36
11.4	14.3	18.2
18.2	26.5	27.5
9.1	24.6	24.1
16.1	23.7	25.4
16.3	17.0	23.9
4.6	20.0	22.2
15.2	22.2	25.0
17.0	23.5	33.3
7.0	17.9	24.5
10.7	14.3	19.0
15.6	22.2	25.0
13.6	25.0	31.6
24.4	32.5	
11.1	18.3	-
11.9		
7.0		-

Note: Slight changes from previous reports may occur due to data updating/editing.

Parole: Recidivism is defined as the total percentage of a release cohort that was *convicted of any felony* at *any time* within the specified number of months following release from prison.

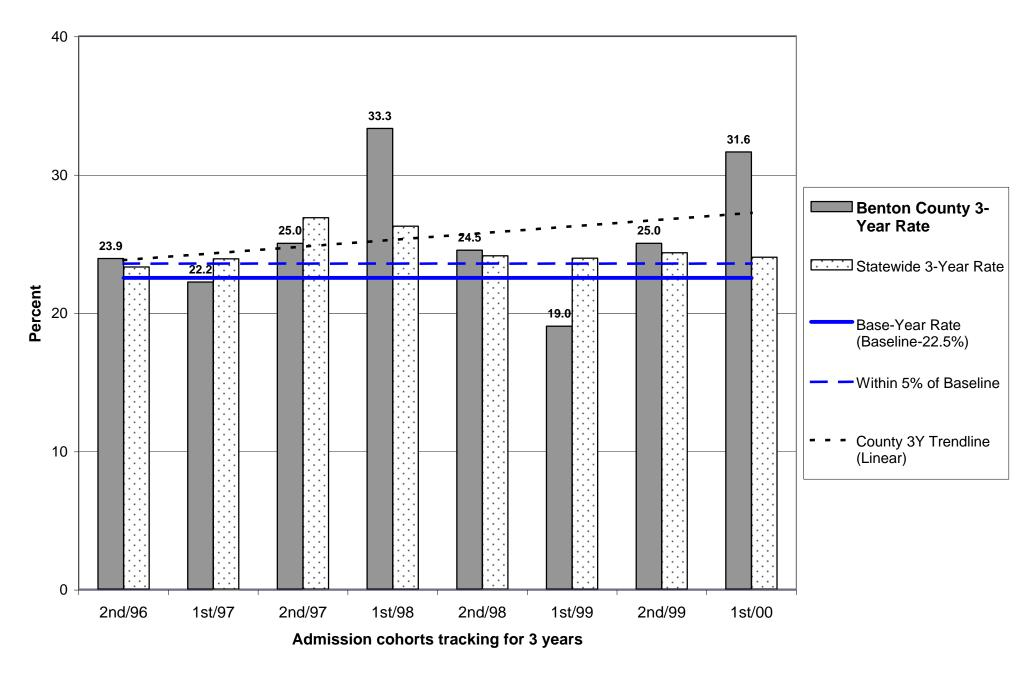
A release cohort is defined as comprising all individuals who were released to parole or PPS during a six month period. It excludes those released from prison following a revocation from parole/PPS. Inmates initially released on temporary or transitional leave are also included as of their parole or PPS date.

A county's release cohorts are defined as offenders under the county's supervision at the end of the specified number of months following release from incarceration, plus offenders who committed new felonies within that period.

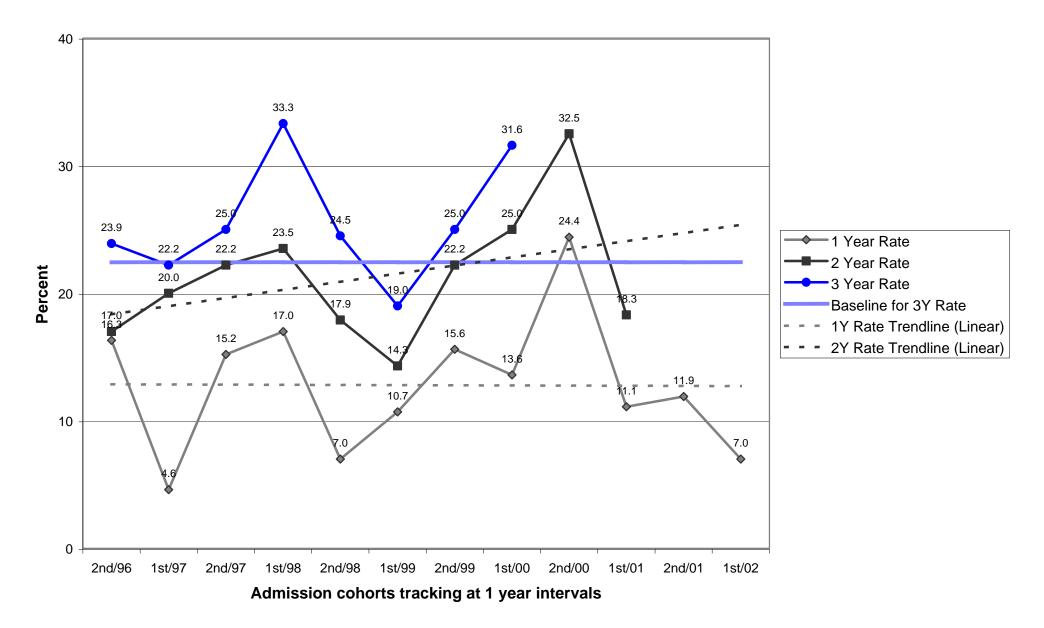
Probation: Recidivism is defined as the total percentage of an admission cohort that was *convicted of any felony* at *any time* within the specified number of months after beginning probation. New convictions within 60 days of the original sentence are not counted, as they are assumed to be due to later court hearings for crimes committed prior or current to the subject probation.

An admission cohort is defined as comprising all individuals who were sentenced for the first time to *felony* probation during the same six month period. Some offenders have been sentenced to probation more than once. Each new probation admission is considered a separate case.

A county's admission cohorts are defined as offenders under the county's supervision at the end of the specified number of months following admission to probation, plus offenders who committed new felonies within that period.



Benton County



Clackamas

PAROLE/PPS

Cumulative Percent Convicted of Any Felony
After First Release to Parole/PPS

	Percent convicted in months			
Cohort	12	24	36	
2nd/94	15.1	16.4	31.5	
1st/95	13.6	23.2	28.4	
2nd/95	13.3	23.8	34.9	
1st/96	11.3	21.6	29.2	
2nd/96	14.7	29.0	41.4	
1st/97	7.9	17.5	23.7	
2nd/97	13.6	24.8	32.3	
1st/98	11.8	22.4	31.5	
2nd/98	18.9	26.7	32.0	
1st/99	10.6	16.3	21.3	
2nd/99	12.3	25.5	30.6	
1st/00	15.8	19.4	25.0	
2nd/00	12.1	17.9		
1st/01	11.9	21.2		
2nd/01	13.4			
1st/02	9.9			

PROBATION

Cumulative Percent Convicted of Any Felony
After First Sentence to Felony Probation

Percent conv	ricted in r	nonths
12	24	36
11.8	18.1	23.0
16.6	22.3	24.9
12.2	21.5	24.5
10.6	20.8	25.0
8.6	15.1	18.6
9.0	14.3	20.0
12.6	17.9	21.6
10.3	16.8	21.9
10.7	15.2	18.1
12.7	18.5	20.6
10.2	17.1	20.2
8.6	14.7	17.5
8.1	15.4	
8.8	14.8	
8.9		
9.7		

Note: Slight changes from previous reports may occur due to data updating/editing.

Parole: Recidivism is defined as the total percentage of a release cohort that was *convicted of any felony* at *any time* within the specified number of months following release from prison.

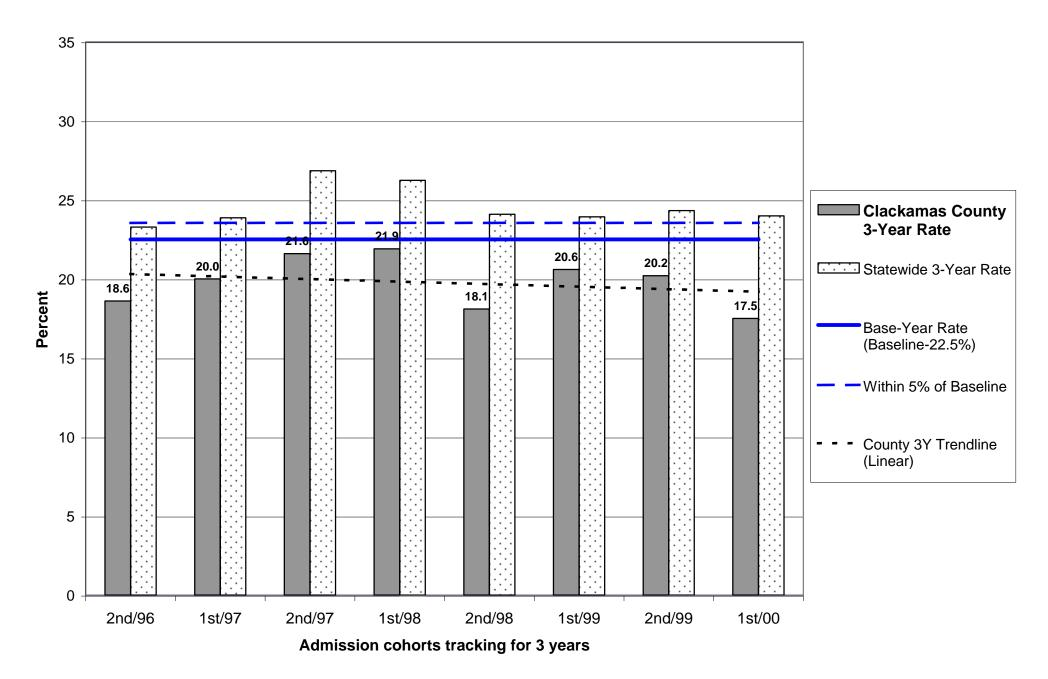
A release cohort is defined as comprising all individuals who were released to parole or PPS during a six month period. It excludes those released from prison following a revocation from parole/PPS. Inmates initially released on temporary or transitional leave are also included as of their parole or PPS date.

A county's release cohorts are defined as offenders under the county's supervision at the end of the specified number of months following release from incarceration, plus offenders who committed new felonies within that period.

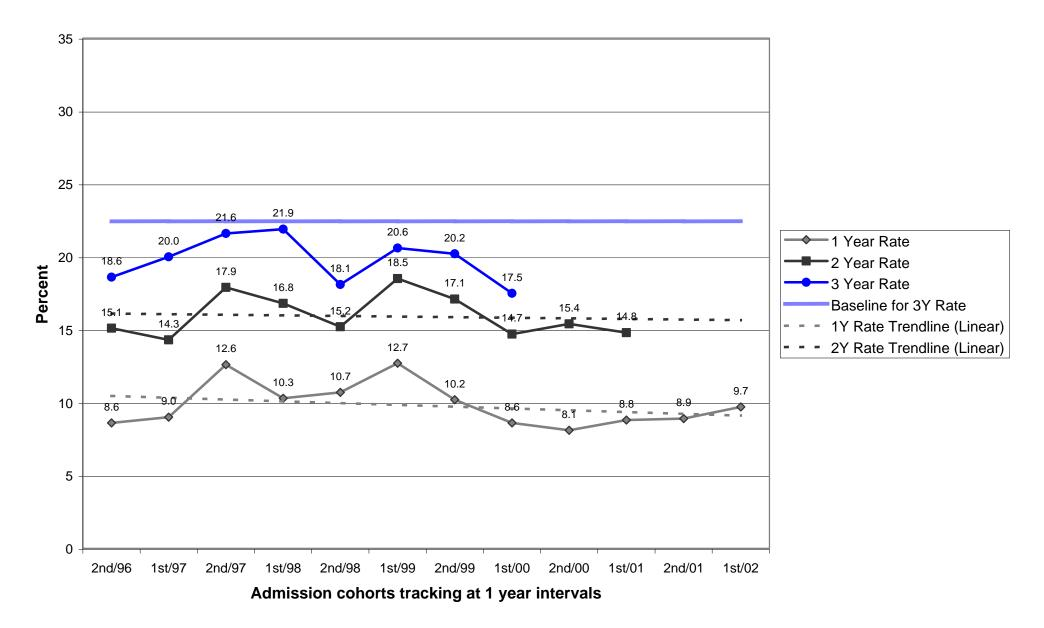
Probation: Recidivism is defined as the total percentage of an admission cohort that was *convicted of any felony* at *any time* within the specified number of months after beginning probation. New convictions within 60 days of the original sentence are not counted, as they are assumed to be due to later court hearings for crimes committed prior or current to the subject probation.

An admission cohort is defined as comprising all individuals who were sentenced for the first time to *felony* probation during the same six month period. Some offenders have been sentenced to probation more than once. Each new probation admission is considered a separate case.

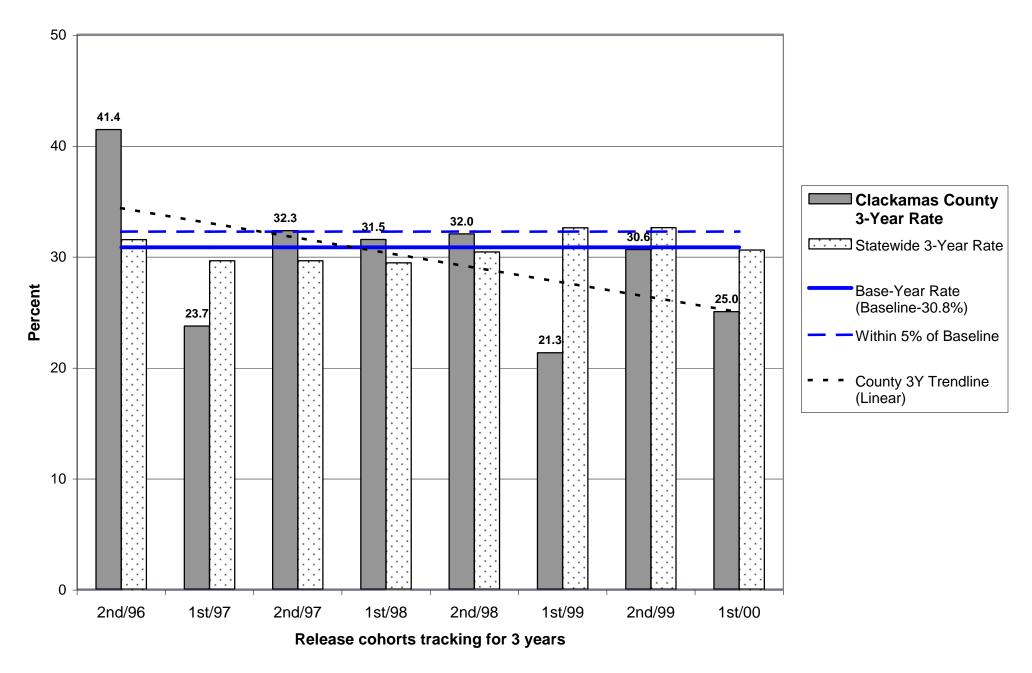
A county's admission cohorts are defined as offenders under the county's supervision at the end of the specified number of months following admission to probation, plus offenders who committed new felonies within that period.



Clackamas County

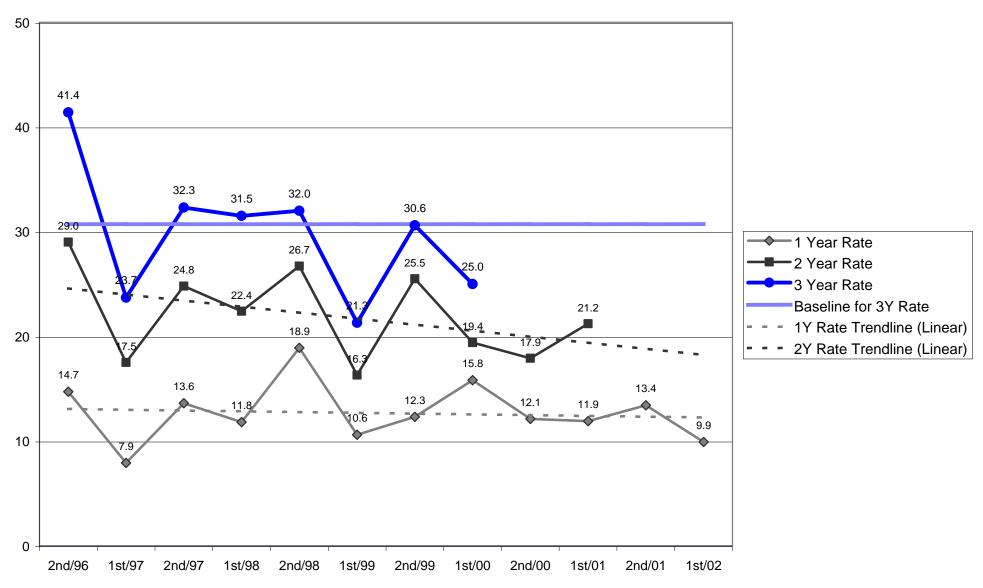


Parole/Post-Prison Supervision Recidivism Rates - 1st Half 2003



Parole/Post-Prison Supervision Recidivism Rates - 1st Half 2003

Clackamas County



Clatsop

PAROLE/PPS

Cumulative Percent Convicted of Any Felony
After First Release to Parole/PPS

	Percent convicted in months			
Cohort	12	24	36	
2nd/94	6.7	21.4	26.7	
1st/95	12.5	33.3	44.4	
2nd/95	23.5	26.3	33.3	
1st/96	12.5	37.5	30.0	
2nd/96	14.3	19.0	23.8	
1st/97	8.7	12.5	12.5	
2nd/97	13.6	28.6	27.3	
1st/98	12.5	12.5	25.0	
2nd/98	16.7	26.9	34.6	
1st/99	14.3	40.0	55.0	
2nd/99	14.8	29.6	33.3	
1st/00	21.1	31.6	47.4	
2nd/00	6.7	20.0		
1st/01	9.7	22.6		
2nd/01	10.3			
1st/02	0.0			

PROBATION

Cumulative Percent Convicted of Any Felony
After First Sentence to Felony Probation

Percent convicted in months			
12	24	36	
10.3	21.6	25.6	
0.0	12.9	16.7	
21.6	23.7	27.5	
8.7	12.8	19.1	
14.9	20.8	29.8	
8.7	22.2	24.4	
17.0	23.9	28.3	
4.0	20.0	24.0	
4.4	13.3	22.2	
5.7	17.3	18.9	
6.3	19.6	25.5	
8.9	17.4	20.5	
7.4	13.5		
6.6	17.6		
11.9			
10.1			

Note: Slight changes from previous reports may occur due to data updating/editing.

Parole: Recidivism is defined as the total percentage of a release cohort that was *convicted of any felony* at *any time* within the specified number of months following release from prison.

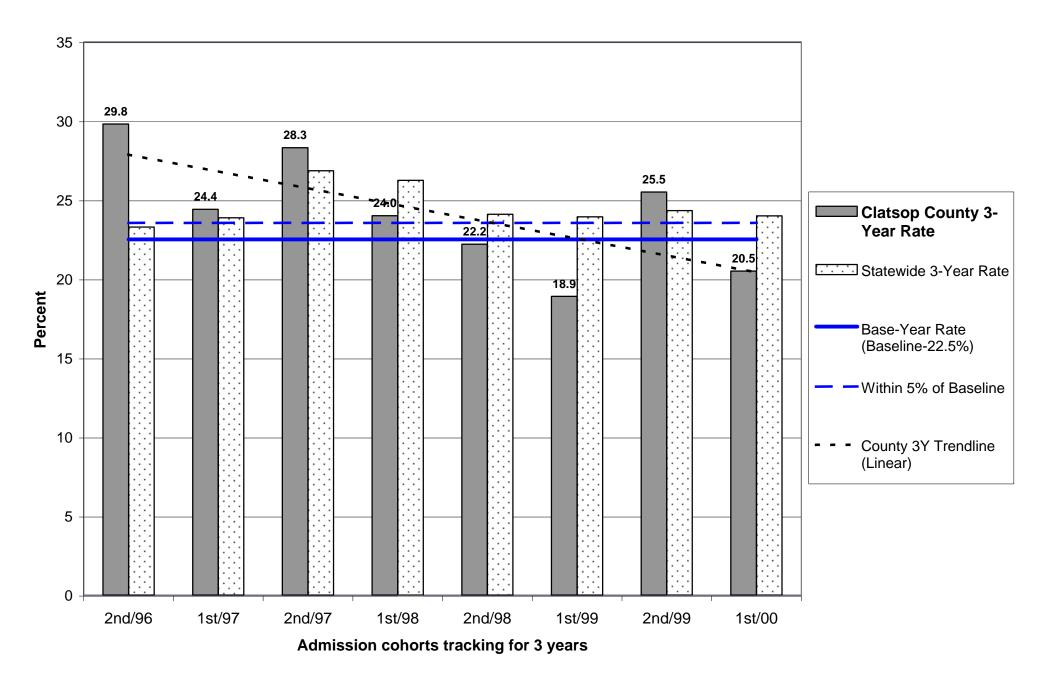
A release cohort is defined as comprising all individuals who were released to parole or PPS during a six month period. It excludes those released from prison following a revocation from parole/PPS. Inmates initially released on temporary or transitional leave are also included as of their parole or PPS date.

A county's release cohorts are defined as offenders under the county's supervision at the end of the specified number of months following release from incarceration, plus offenders who committed new felonies within that period.

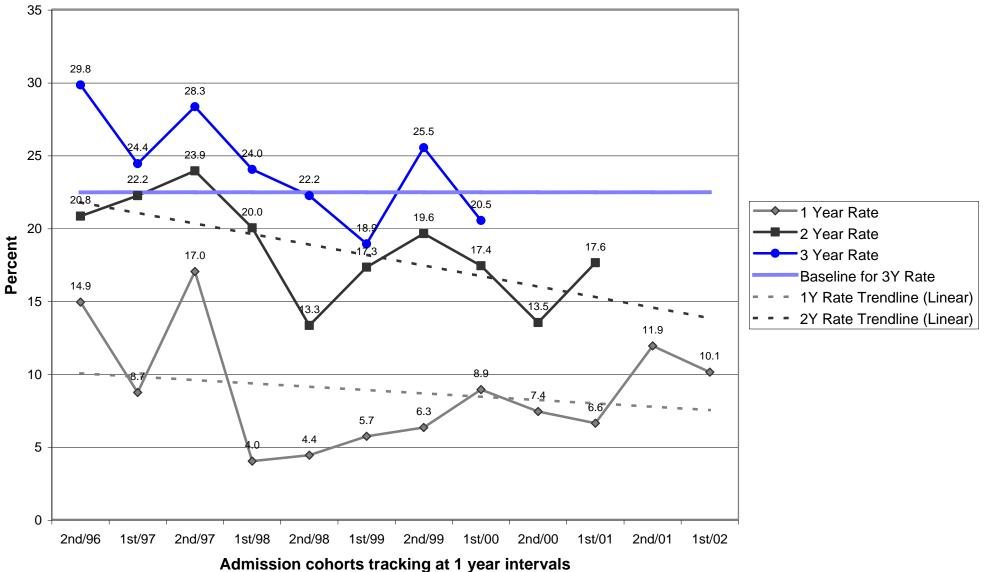
Probation: Recidivism is defined as the total percentage of an admission cohort that was *convicted of any felony* at *any time* within the specified number of months after beginning probation. New convictions within 60 days of the original sentence are not counted, as they are assumed to be due to later court hearings for crimes committed prior or current to the subject probation.

An admission cohort is defined as comprising all individuals who were sentenced for the first time to *felony* probation during the same six month period. Some offenders have been sentenced to probation more than once. Each new probation admission is considered a separate case.

A county's admission cohorts are defined as offenders under the county's supervision at the end of the specified number of months following admission to probation, plus offenders who committed new felonies within that period.



Clatsop County



Columbia

PAROLE/PPS

Cumulative Percent Convicted of Any Felony
After First Release to Parole/PPS

	Percent convicted in months		
Cohort	12	24	36
2nd/94	0.0	25.0	23.1
1st/95	0.0	30.0	27.3
2nd/95	19.0	38.1	38.1
1st/96	23.1	23.1	30.8
2nd/96	12.5	13.3	26.7
1st/97	9.1	9.1	18.2
2nd/97	13.3	18.8	29.4
1st/98	4.0	7.7	11.5
2nd/98	8.3	16.0	29.2
1st/99	27.3	41.7	45.5
2nd/99	12.5	18.2	21.9
1st/00	13.6	16.7	26.1
2nd/00	13.6	21.7	
1st/01	11.5	19.2	
2nd/01	7.1		
1st/02	12.5		

PROBATION

Cumulative Percent Convicted of Any Felony
After First Sentence to Felony Probation

Percent conv	victed in r 24	nonths 36
15.8	25.0	26.8
15.2	23.9	25.5
5.3	5.7	8.8
3.8	7.4	9.1
3.3	10.2	15.0
3.2	16.1	23.3
3.8	17.0	16.7
7.3	14.3	26.2
13.3	21.7	21.3
13.4	15.7	21.4
2.4	5.1	7.5
1.5	11.9	13.4
6.3	12.5	
13.2	17.0	•
10.0		
3.4		•

Note: Slight changes from previous reports may occur due to data updating/editing.

Parole: Recidivism is defined as the total percentage of a release cohort that was *convicted of any felony* at *any time* within the specified number of months following release from prison.

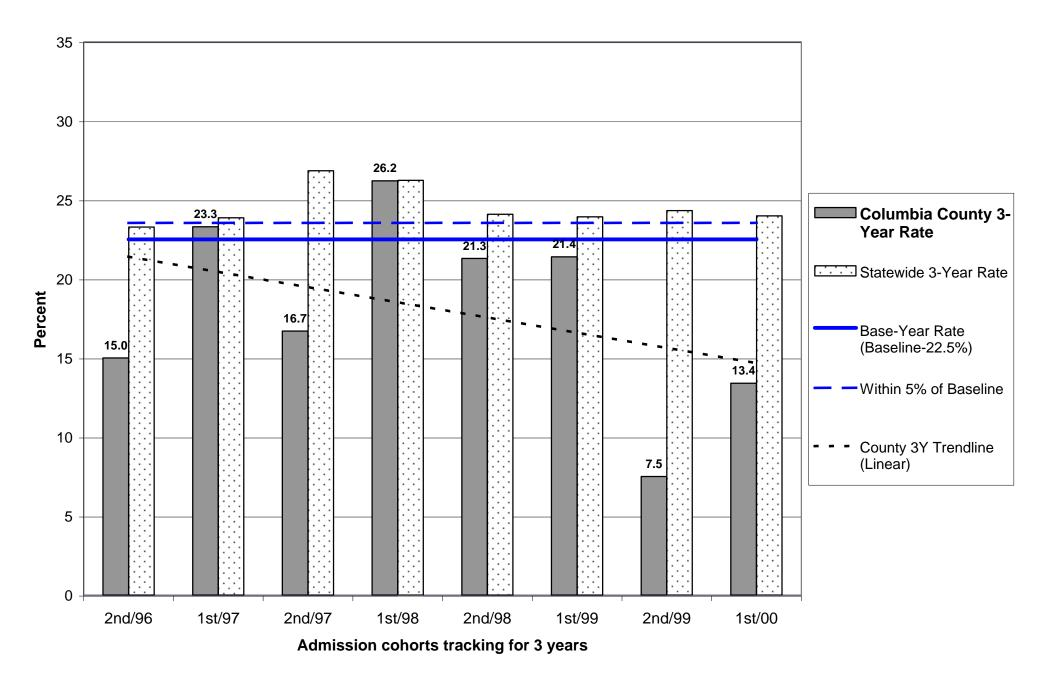
A release cohort is defined as comprising all individuals who were released to parole or PPS during a six month period. It excludes those released from prison following a revocation from parole/PPS. Inmates initially released on temporary or transitional leave are also included as of their parole or PPS date.

A county's release cohorts are defined as offenders under the county's supervision at the end of the specified number of months following release from incarceration, plus offenders who committed new felonies within that period.

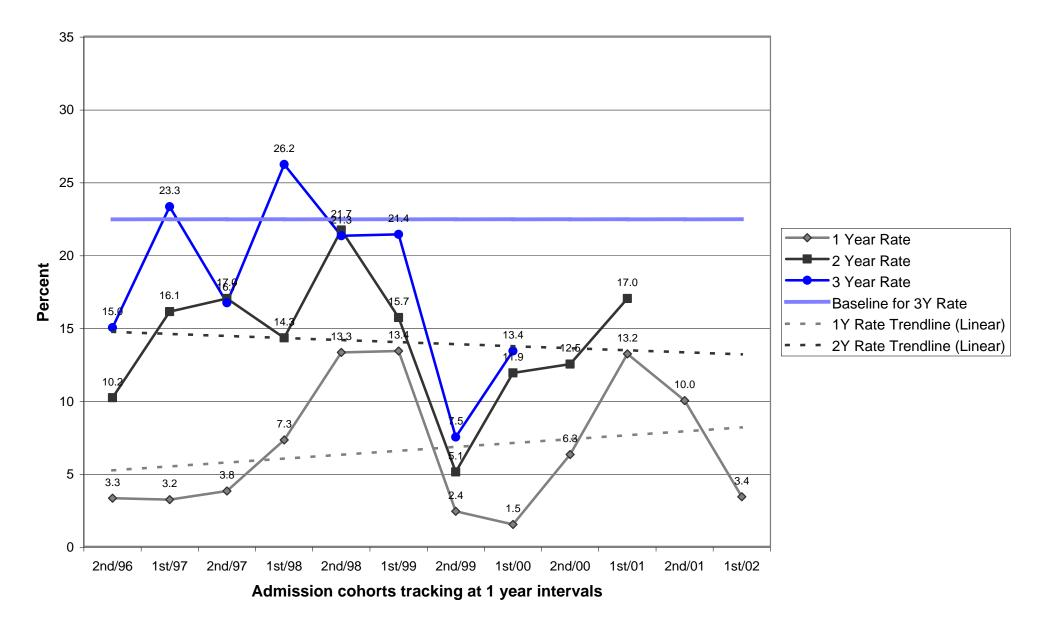
Probation: Recidivism is defined as the total percentage of an admission cohort that was *convicted of any felony* at *any time* within the specified number of months after beginning probation. New convictions within 60 days of the original sentence are not counted, as they are assumed to be due to later court hearings for crimes committed prior or current to the subject probation.

An admission cohort is defined as comprising all individuals who were sentenced for the first time to *felony* probation during the same six month period. Some offenders have been sentenced to probation more than once. Each new probation admission is considered a separate case.

A county's admission cohorts are defined as offenders under the county's supervision at the end of the specified number of months following admission to probation, plus offenders who committed new felonies within that period.



Columbia County



Coos

PAROLE/PPS

Cumulative Percent Convicted of Any Felony
After First Release to Parole/PPS

	Percent convicted in months		
Cohort	12	24	36
2nd/94	11.4	14.3	34.3
1st/95	17.8	22.7	25.6
2nd/95	6.1	18.2	37.5
1st/96	20.0	40.0	45.7
2nd/96	19.5	27.9	32.6
1st/97	7.3	17.5	31.6
2nd/97	7.1	9.3	14.6
1st/98	9.8	16.7	21.4
2nd/98	9.4	27.5	31.4
1st/99	6.5	16.7	23.3
2nd/99	4.8	12.2	22.0
1st/00	11.4	26.7	35.7
2nd/00	4.3	10.6	
1st/01	9.3	15.9	
2nd/01	10.0		
1st/02	1.8	•	

PROBATION

Cumulative Percent Convicted of Any Felony
After First Sentence to Felony Probation

Percent convicted in months			
12	24	36	
10.0	18.1	20.8	
12.6	20.5	25.2	
11.2	16.7	22.9	
8.1	16.0	18.6	
11.9	18.1	28.0	
14.1	20.5	23.2	
8.8	15.3	22.9	
13.2	22.3	25.6	
8.8	12.1	18.1	
8.3	13.7	19.1	
9.7	12.8	16.1	
7.9	12.0	15.3	
11.4	19.8		
9.5	15.1		
14.3			
7.3			

Note: Slight changes from previous reports may occur due to data updating/editing.

Parole: Recidivism is defined as the total percentage of a release cohort that was *convicted of any felony* at *any time* within the specified number of months following release from prison.

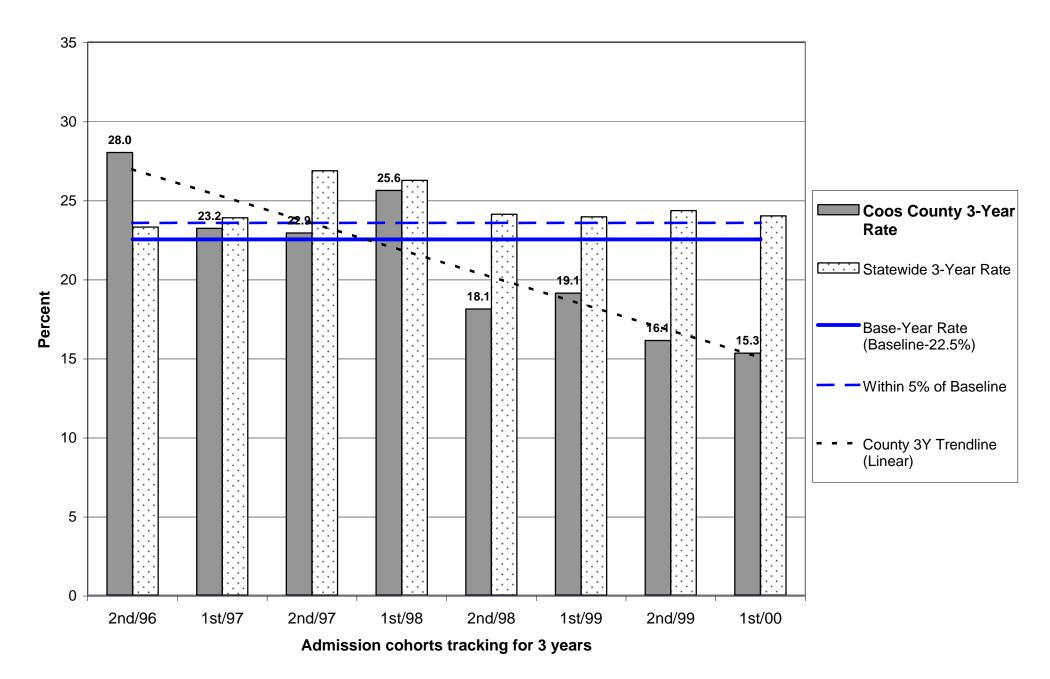
A release cohort is defined as comprising all individuals who were released to parole or PPS during a six month period. It excludes those released from prison following a revocation from parole/PPS. Inmates initially released on temporary or transitional leave are also included as of their parole or PPS date.

A county's release cohorts are defined as offenders under the county's supervision at the end of the specified number of months following release from incarceration, plus offenders who committed new felonies within that period.

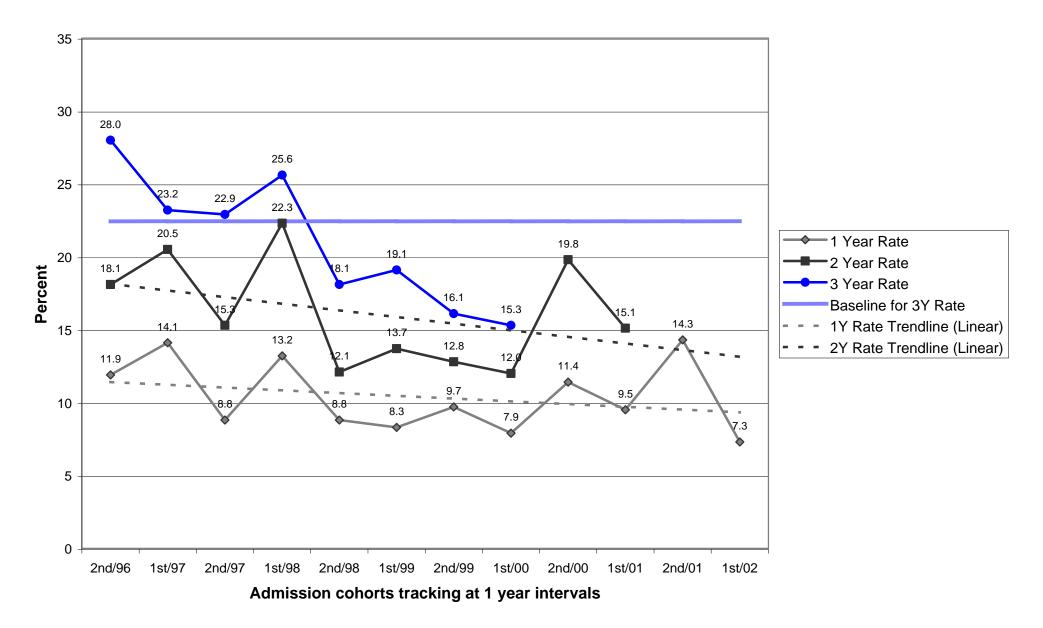
Probation: Recidivism is defined as the total percentage of an admission cohort that was *convicted of any felony* at *any time* within the specified number of months after beginning probation. New convictions within 60 days of the original sentence are not counted, as they are assumed to be due to later court hearings for crimes committed prior or current to the subject probation.

An admission cohort is defined as comprising all individuals who were sentenced for the first time to *felony* probation during the same six month period. Some offenders have been sentenced to probation more than once. Each new probation admission is considered a separate case.

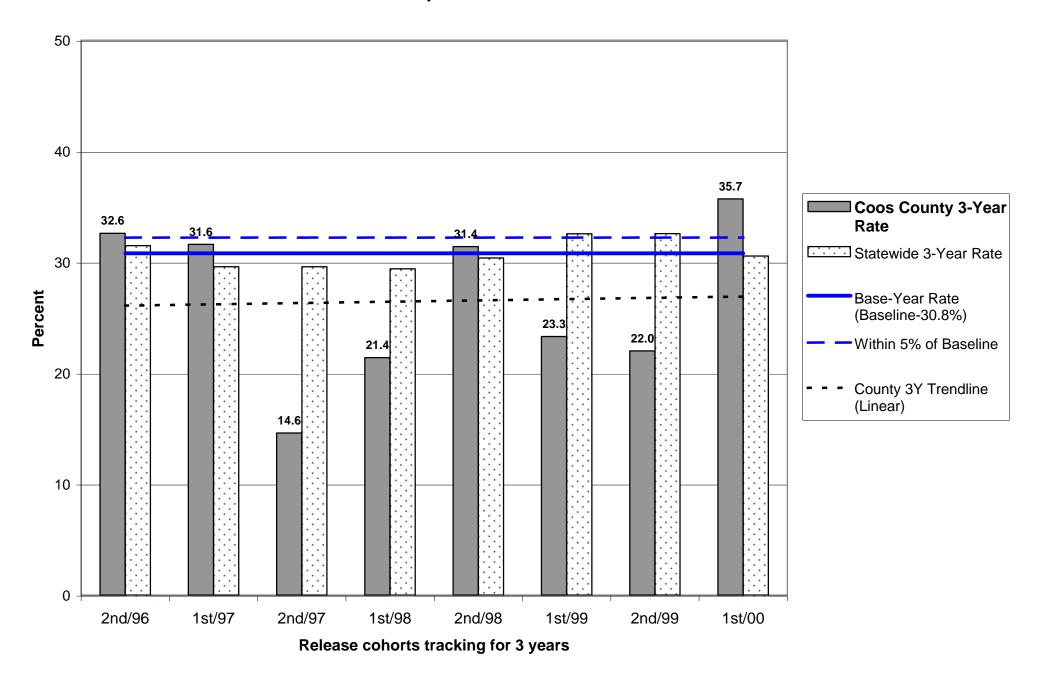
A county's admission cohorts are defined as offenders under the county's supervision at the end of the specified number of months following admission to probation, plus offenders who committed new felonies within that period.



Coos County

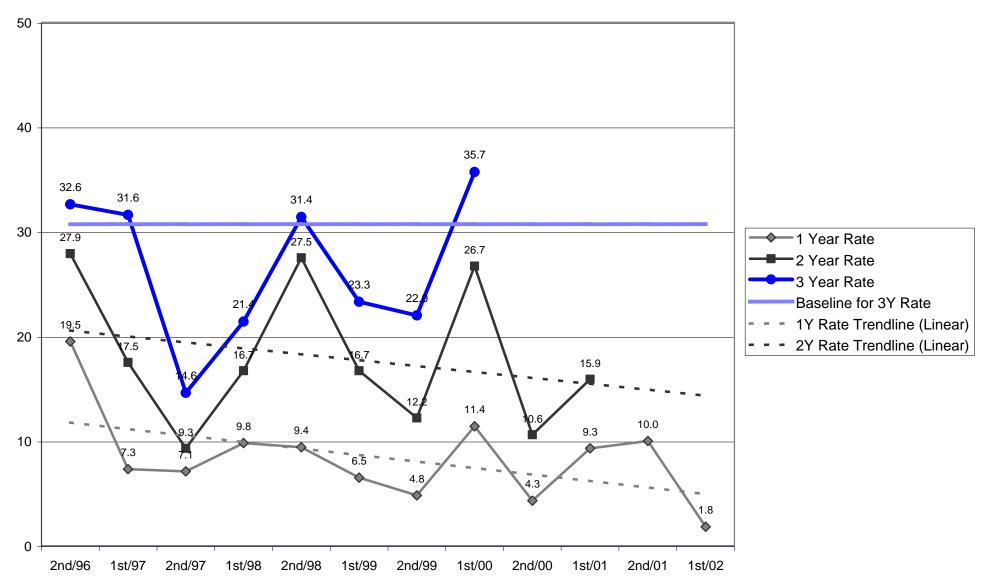


Parole/Post-Prison Supervision Recidivism Rates - 1st Half 2003



Parole/Post-Prison Supervision Recidivism Rates - 1st Half 2003

Coos County



Crook

PAROLE/PPS

Cumulative Percent Convicted of Any Felony After First Release to Parole/PPS

	Percent convicted in months		
Cohort	12	24	36
2nd/94	100.0	50.0	50.0
1st/95	0.0	0.0	14.3
2nd/95	8.3	36.4	60.0
1st/96	11.1	12.5	25.0
2nd/96	21.4	35.7	53.3
1st/97	20.0	33.3	33.3
2nd/97	18.2	27.3	45.5
1st/98	16.7	40.0	45.5
2nd/98	14.3	14.3	14.3
1st/99	0.0	0.0	0.0
2nd/99	0.0	36.4	40.0
1st/00	6.7	33.3	50.0
2nd/00	0.0	16.7	
1st/01	6.3	6.7	
2nd/01	0.0		
1st/02	14.3		

PROBATION

Cumulative Percent Convicted of Any Felony After First Sentence to Felony Probation

Percent convicted in months			
12	24	36	
19.4	32.3	33.3	
22.2	36.0	34.6	
20.0	28.6	33.3	
16.1	25.0	30.0	
5.0	19.0	33.3	
18.8	23.1	28.6	
20.0	27.8	26.3	
7.7	16.0	15.4	
37.0	38.7	46.9	
2.9	11.4	18.9	
14.7	24.2	29.4	
10.0	13.0	21.7	
6.3	6.7		
10.8	12.8		
13.0			
8.3			

Note: Slight changes from previous reports may occur due to data updating/editing.

Parole:

Recidivism is defined as the total percentage of a release cohort that was convicted of any felony at any time within the specified number of months following release from prison.

A release cohort is defined as comprising all individuals who were released to parole or PPS during a six month period. It excludes those released from prison following a revocation from parole/PPS. Inmates initially released on temporary or transitional leave are also included as of their parole or PPS date.

A county's release cohorts are defined as offenders under the county's supervision at the end of the specified number of months following release from incarceration, plus offenders who committed new felonies within that period.

Probation: Recidivism is defined as the total percentage of an admission cohort that was convicted of any felony at any time within the specified number of months after beginning probation. New convictions within 60 days of the original sentence are not counted, as they are assumed to be due to later court hearings for crimes committed prior or current to the subject probation.

> An admission cohort is defined as comprising all individuals who were sentenced for the first time to felony probation during the same six month period. Some offenders have been sentenced to probation more than once. Each new probation admission is considered a separate case.

A county's admission cohorts are defined as offenders under the county's supervision at the end of the specified number of months following admission to probation, plus offenders who committed new felonies within that period.

Curry

PAROLE/PPS

Cumulative Percent Convicted of Any Felony After First Release to Parole/PPS

	Percent convicted in months		
Cohort	12	24	36
2nd/94	0.0	0.0	33.3
1st/95	14.3	42.9	42.9
2nd/95	0.0	33.3	25.0
1st/96	0.0	16.7	16.7
2nd/96	0.0	0.0	0.0
1st/97	0.0	28.6	28.6
2nd/97	12.5	25.0	25.0
1st/98	0.0	0.0	0.0
2nd/98	0.0	0.0	16.7
1st/99	10.0	20.0	22.2
2nd/99	7.1	14.3	14.3
1st/00	0.0	6.7	6.7
2nd/00	0.0	0.0	
1st/01	26.7	28.6	
2nd/01	6.7		
1st/02	14.3	•	

PROBATION

Cumulative Percent Convicted of Any Felony After First Sentence to Felony Probation

Percent convicted in months			
12	24	36	
13.3	16.7	24.1	
12.5	16.7	22.9	
11.1	15.2	17.6	
11.9	21.4	25.0	
18.8	27.3	30.3	
10.2	16.7	18.8	
11.1	17.2	20.7	
11.1	16.7	19.7	
13.0	17.8	22.2	
6.9	20.7	24.1	
11.1	16.0	18.5	
11.9	12.2	22.7	
7.7	14.8		
15.8	20.0		
7.1			
12.3	_		

Note: Slight changes from previous reports may occur due to data updating/editing.

Parole:

Recidivism is defined as the total percentage of a release cohort that was convicted of any felony at any time within the specified number of months following release from prison.

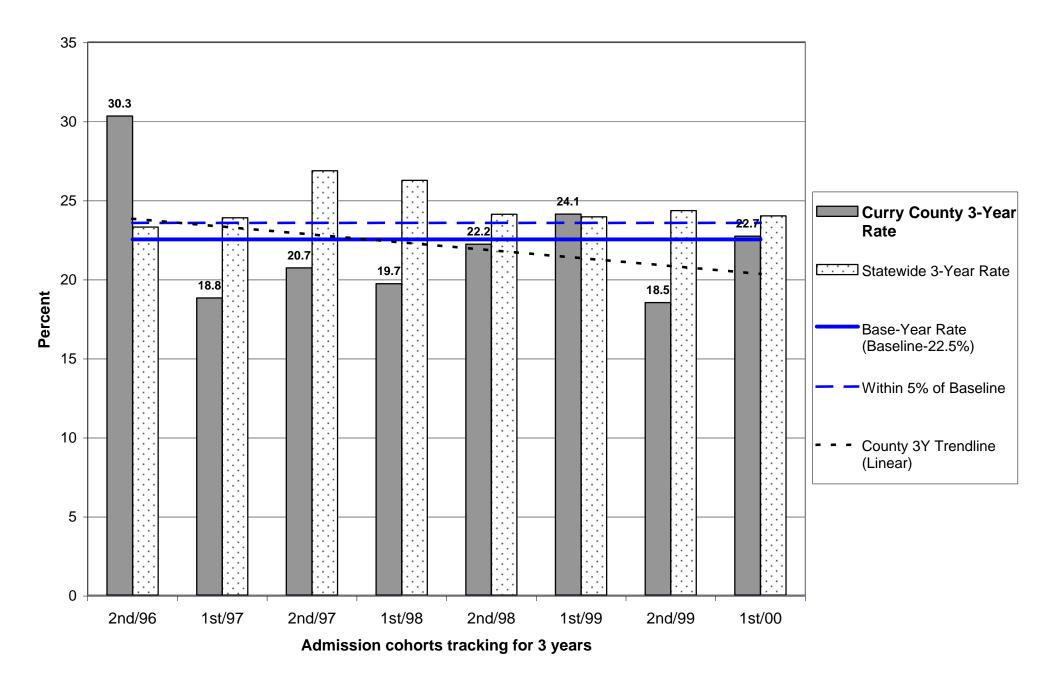
A release cohort is defined as comprising all individuals who were released to parole or PPS during a six month period. It excludes those released from prison following a revocation from parole/PPS. Inmates initially released on temporary or transitional leave are also included as of their parole or PPS date.

A county's release cohorts are defined as offenders under the county's supervision at the end of the specified number of months following release from incarceration, plus offenders who committed new felonies within that period.

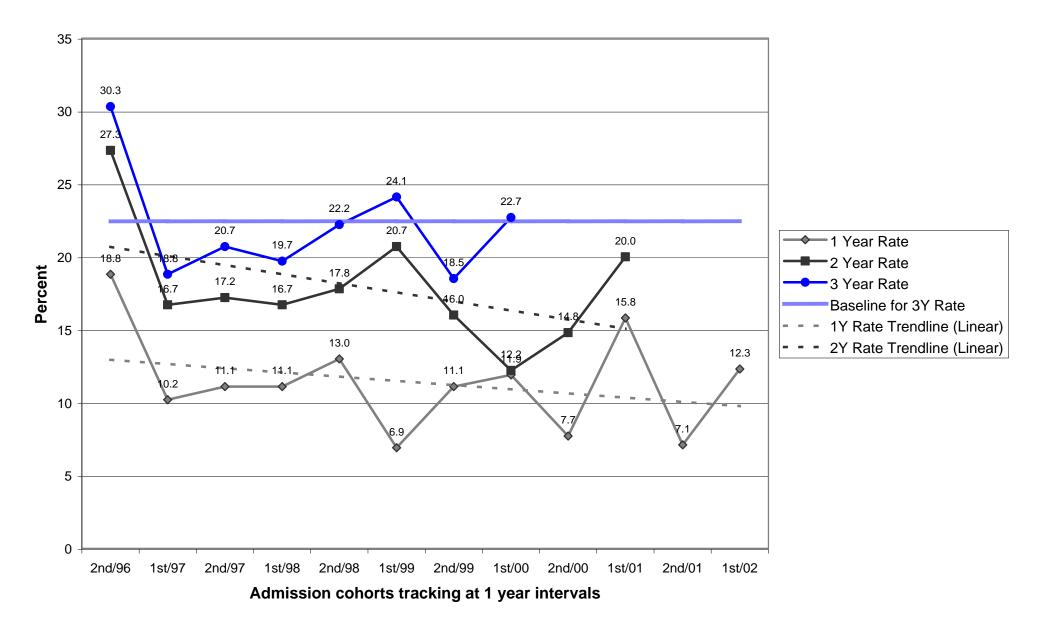
Probation: Recidivism is defined as the total percentage of an admission cohort that was convicted of any felony at any time within the specified number of months after beginning probation. New convictions within 60 days of the original sentence are not counted, as they are assumed to be due to later court hearings for crimes committed prior or current to the subject probation.

> An admission cohort is defined as comprising all individuals who were sentenced for the first time to felony probation during the same six month period. Some offenders have been sentenced to probation more than once. Each new probation admission is considered a separate case.

A county's admission cohorts are defined as offenders under the county's supervision at the end of the specified number of months following admission to probation, plus offenders who committed new felonies within that period.



Curry County



Deschutes

PAROLE/PPS

Cumulative Percent Convicted of Any Felony
After First Release to Parole/PPS

	Percent convicted in months		
Cohort	12	24	36
2nd/94	8.8	20.0	25.0
1st/95	7.0	19.1	25.0
2nd/95	23.1	28.9	31.6
1st/96	8.0	21.2	25.9
2nd/96	12.2	34.1	35.7
1st/97	11.9	30.4	36.6
2nd/97	15.9	28.9	37.0
1st/98	23.2	34.2	43.8
2nd/98	23.0	26.7	38.3
1st/99	12.0	24.7	31.6
2nd/99	15.6	25.6	32.2
1st/00	7.7	20.5	23.1
2nd/00	18.1	27.2	
1st/01	15.7	29.2	
2nd/01	10.1		
1st/02	19.1		

PROBATION

Cumulative Percent Convicted of Any Felony
After First Sentence to Felony Probation

Percent conv	ricted in r 24	nonths 36
11.2	23.6	28.2
19.5	24.3	28.4
14.8	22.0	30.6
8.2	14.9	24.8
14.5	22.7	27.7
10.1	14.8	22.9
15.4	24.2	25.3
9.3	18.4	24.1
14.8	23.8	27.0
11.9	18.2	22.7
11.7	22.1	28.4
8.5	19.9	23.8
12.8	19.0	
14.1	23.7	
15.2		
14.4		

Note: Slight changes from previous reports may occur due to data updating/editing.

Parole: Recidivism is defined as the total percentage of a release cohort that was *convicted of any felony* at *any time* within the specified number of months following release from prison.

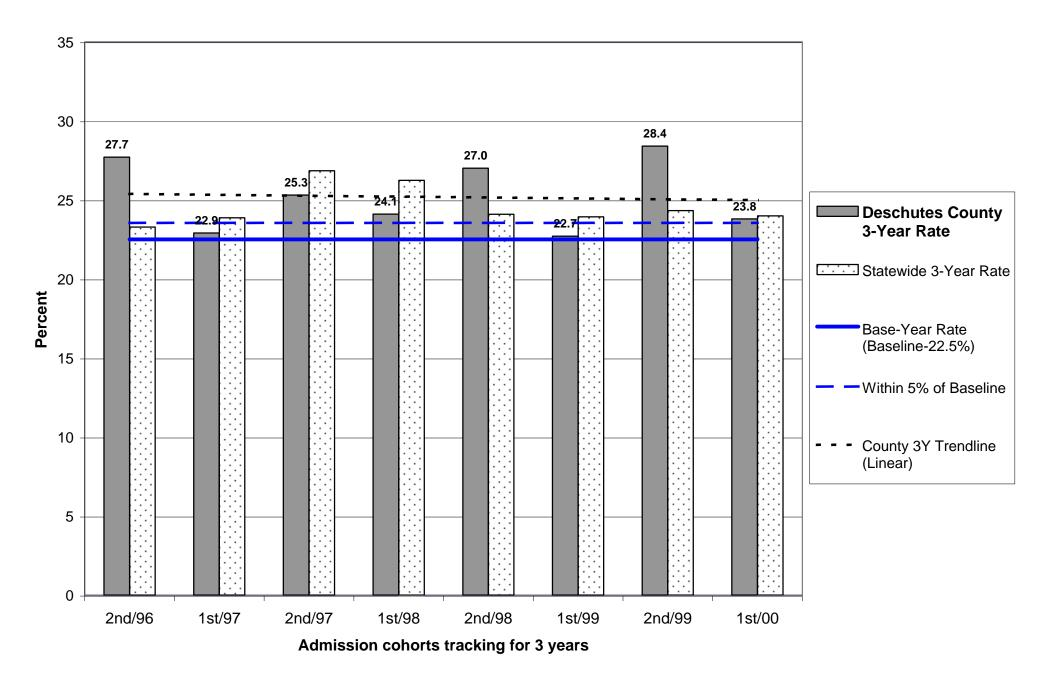
A release cohort is defined as comprising all individuals who were released to parole or PPS during a six month period. It excludes those released from prison following a revocation from parole/PPS. Inmates initially released on temporary or transitional leave are also included as of their parole or PPS date.

A county's release cohorts are defined as offenders under the county's supervision at the end of the specified number of months following release from incarceration, plus offenders who committed new felonies within that period.

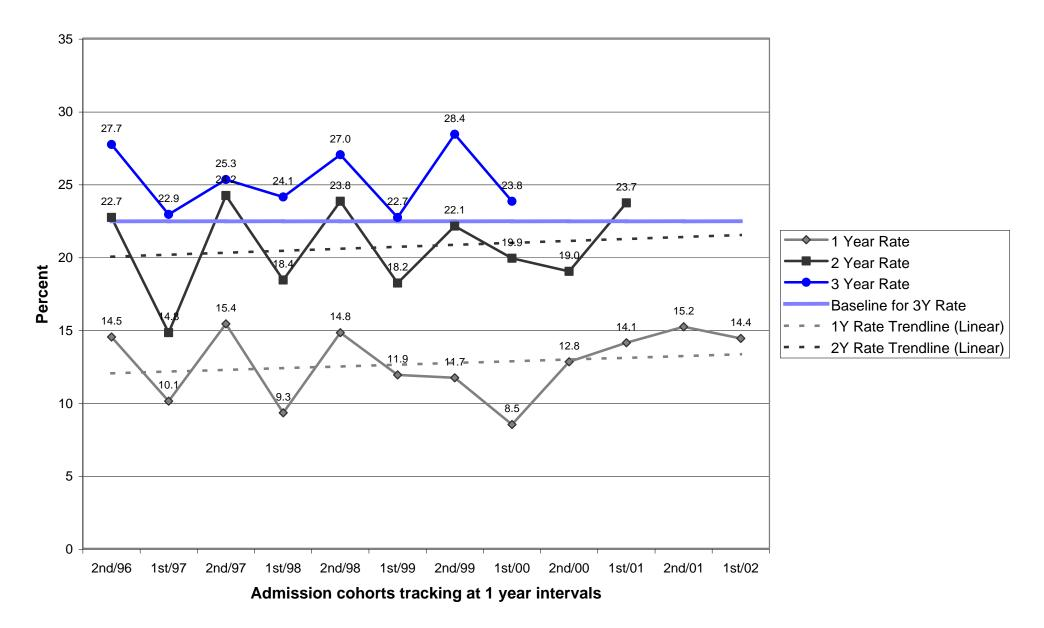
Probation: Recidivism is defined as the total percentage of an admission cohort that was *convicted of any felony* at *any time* within the specified number of months after beginning probation. New convictions within 60 days of the original sentence are not counted, as they are assumed to be due to later court hearings for crimes committed prior or current to the subject probation.

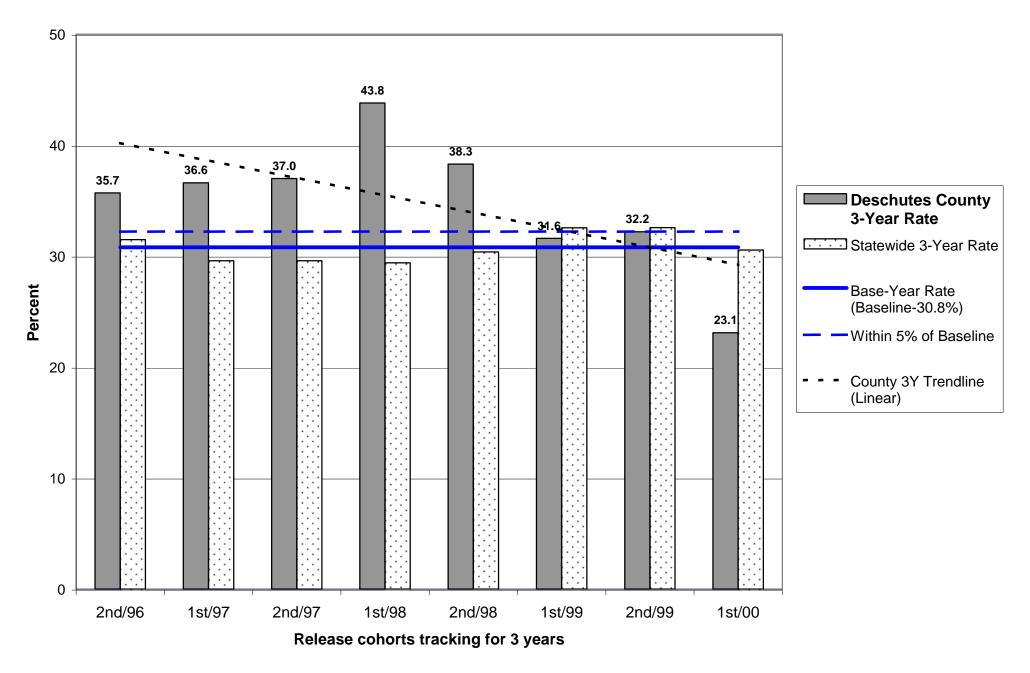
An admission cohort is defined as comprising all individuals who were sentenced for the first time to *felony* probation during the same six month period. Some offenders have been sentenced to probation more than once. Each new probation admission is considered a separate case.

A county's admission cohorts are defined as offenders under the county's supervision at the end of the specified number of months following admission to probation, plus offenders who committed new felonies within that period.

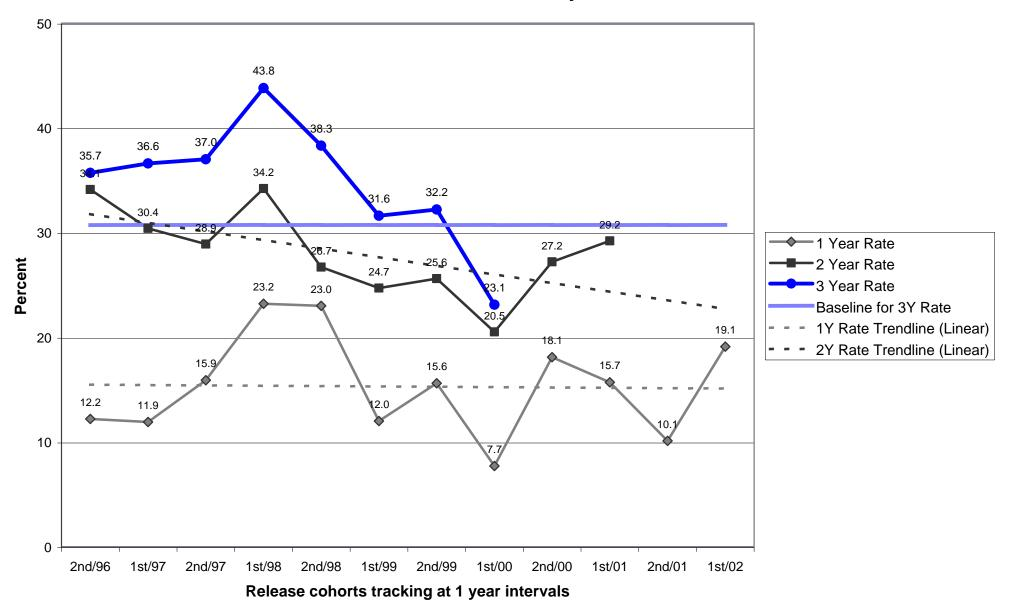


Deschutes County





Deschutes County



Douglas

PAROLE/PPS

Cumulative Percent Convicted of Any Felony
After First Release to Parole/PPS

	Percent convicted in months		
Cohort	12	24	36
_			
2nd/94	11.8	21.2	26.5
1st/95	12.8	31.4	38.9
2nd/95	19.4	31.3	34.4
1st/96	11.1	25.0	28.9
2nd/96	20.5	27.5	35.9
1st/97	11.1	23.0	31.7
2nd/97	5.0	10.2	20.3
1st/98	12.5	23.6	28.1
2nd/98	7.2	18.4	26.5
1st/99	9.2	18.7	25.3
2nd/99	4.4	14.7	23.5
1st/00	9.1	23.9	32.6
2nd/00	13.3	24.4	
1st/01	12.5	22.5	
2nd/01	6.2		
1st/02	15.7		

PROBATION

Cumulative Percent Convicted of Any Felony
After First Sentence to Felony Probation

Percent convicted in months			
12	24	36	
10.3	16.7	22.4	
13.6	21.1	25.2	
11.7	20.0	26.9	
12.1	19.9	25.0	
10.8	14.4	18.6	
8.5	16.7	23.1	
12.2	21.3	28.3	
12.6	18.7	22.1	
13.1	16.0	22.3	
8.2	12.2	17.6	
8.3	13.7	16.8	
6.6	14.4	19.9	
9.5	12.5		
12.6	20.1		
9.1			
12.6			

Note: Slight changes from previous reports may occur due to data updating/editing.

Parole: Recidivism is defined as the total percentage of a release cohort that was *convicted of any felony* at *any time* within the specified number of months following release from prison.

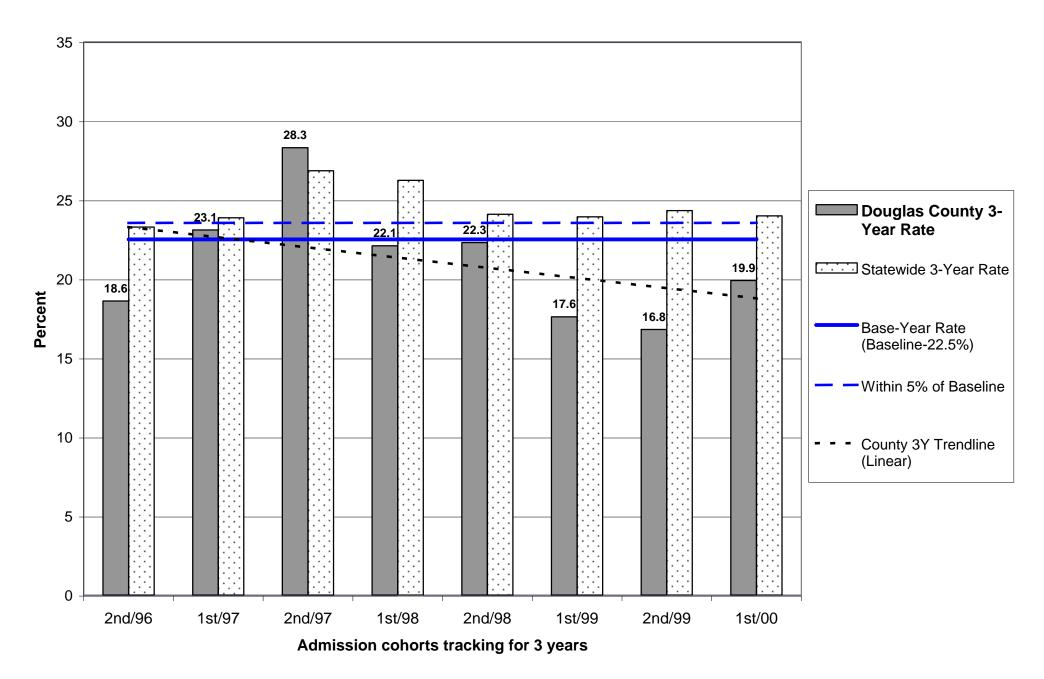
A release cohort is defined as comprising all individuals who were released to parole or PPS during a six month period. It excludes those released from prison following a revocation from parole/PPS. Inmates initially released on temporary or transitional leave are also included as of their parole or PPS date.

A county's release cohorts are defined as offenders under the county's supervision at the end of the specified number of months following release from incarceration, plus offenders who committed new felonies within that period.

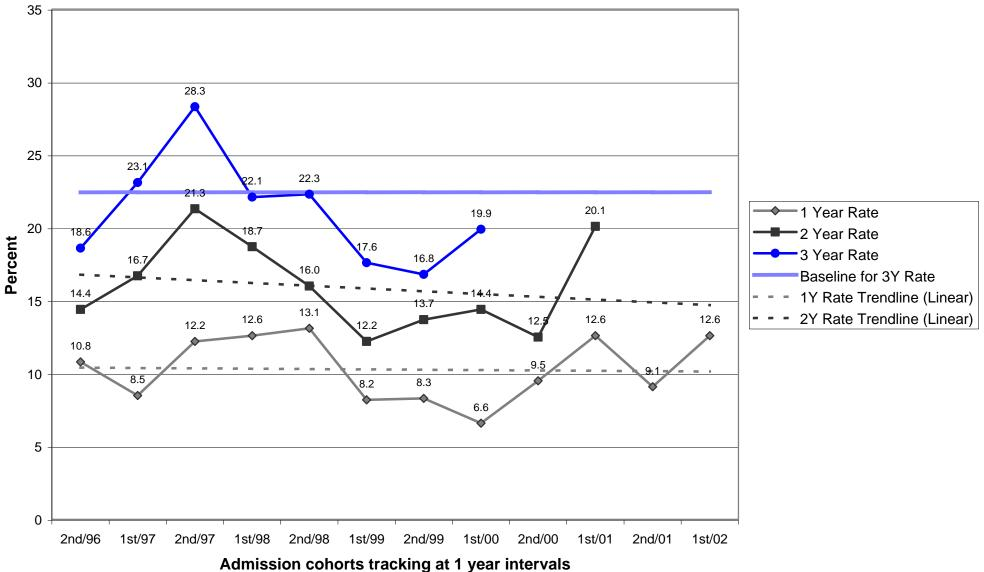
Probation: Recidivism is defined as the total percentage of an admission cohort that was *convicted of any felony* at *any time* within the specified number of months after beginning probation. New convictions within 60 days of the original sentence are not counted, as they are assumed to be due to later court hearings for crimes committed prior or current to the subject probation.

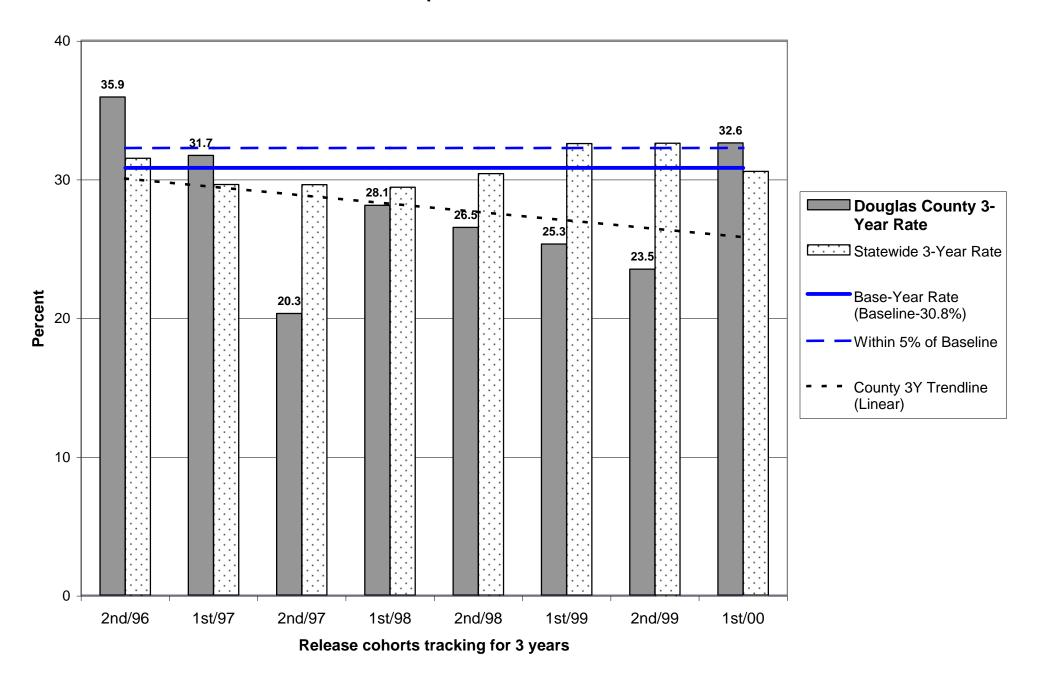
An admission cohort is defined as comprising all individuals who were sentenced for the first time to *felony* probation during the same six month period. Some offenders have been sentenced to probation more than once. Each new probation admission is considered a separate case.

A county's admission cohorts are defined as offenders under the county's supervision at the end of the specified number of months following admission to probation, plus offenders who committed new felonies within that period.

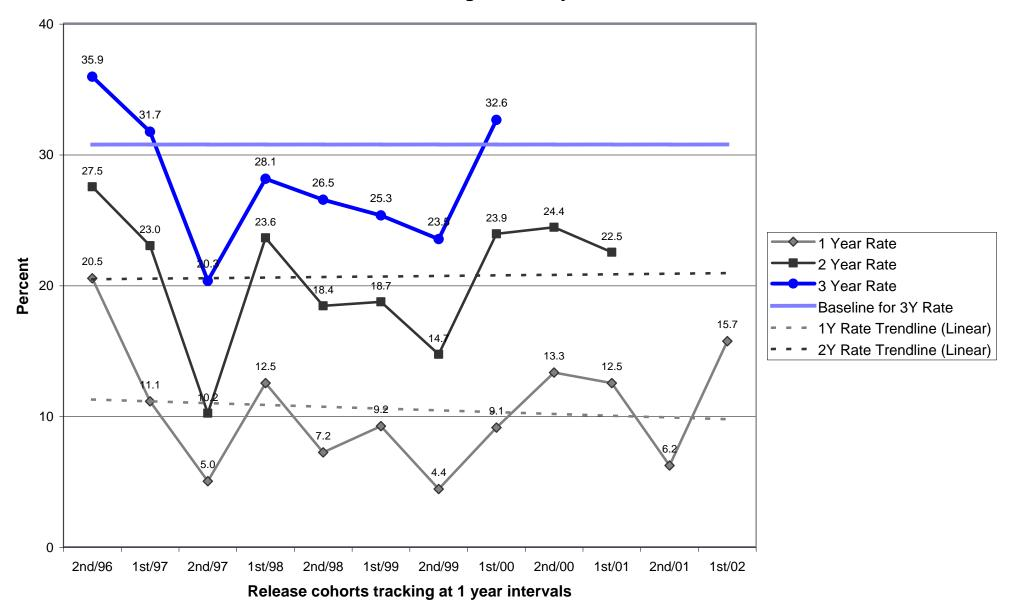


Douglas County





Douglas County



Grant

PAROLE/PPS

Cumulative Percent Convicted of Any Felony
After First Release to Parole/PPS

	Percent convicted in months		
Cohort	12	24	36
2nd/94	0.0	0.0	0.0
1st/95	0.0	0.0	0.0
2nd/95	0.0	0.0	0.0
1st/96	0.0	50.0	50.0
2nd/96	0.0	0.0	0.0
1st/97	0.0	0.0	0.0
2nd/97	0.0	0.0	0.0
1st/98	0.0	0.0	100.0
2nd/98	0.0	33.3	33.3
1st/99	50.0	50.0	50.0
2nd/99	0.0	0.0	0.0
1st/00	0.0	0.0	0.0
2nd/00	0.0	0.0	
1st/01	0.0	0.0	
2nd/01	0.0		
1st/02	0.0	•	

PROBATION

Cumulative Percent Convicted of Any Felony
After First Sentence to Felony Probation

Percent convicted in months			
12	24	36	
0.0	0.0	0.0	
0.0	0.0	0.0	
0.0	0.0	25.0	
0.0	0.0	0.0	
0.0	0.0	0.0	
16.7	20.0	20.0	
0.0	0.0	0.0	
0.0	0.0	0.0	
0.0	0.0	0.0	
0.0	0.0	0.0	
16.7	33.3	33.3	
0.0	0.0	0.0	
20.0	20.0		
0.0	0.0		
14.3			
10.0			

Note: Slight changes from previous reports may occur due to data updating/editing.

within the specified number of months following release from prison.

Parole: Recidivism is defined as the total percentage of a release cohort that was convicted of any felony at any time

A release cohort is defined as comprising all individuals who were released to parole or PPS during a six month period. It excludes those released from prison following a revocation from parole/PPS.

Inmates initially released on temporary or transitional leave are also included as of their parole or PPS date.

A county's release cohorts are defined as offenders under the county's supervision at the end of the specified number of months following release from incarceration, plus offenders who committed new felonies within that period.

Probation: Recidivism is defined as the total percentage of an admission cohort that was *convicted of any felony* at *any time* within the specified number of months after beginning probation. New convictions within 60 days of the original sentence are not counted, as they are assumed to be due to later court hearings for crimes committed prior or current to the subject probation.

An admission cohort is defined as comprising all individuals who were sentenced for the first time to *felony* probation during the same six month period. Some offenders have been sentenced to probation more than once. Each new probation admission is considered a separate case.

A county's admission cohorts are defined as offenders under the county's supervision at the end of the specified number of months following admission to probation, plus offenders who committed new felonies within that period.

Harney

PAROLE/PPS

Cumulative Percent Convicted of Any Felony
After First Release to Parole/PPS

	Percent convicted in months		
Cohort	12	24	36
2nd/94	0.0	33.3	33.3
1st/95	0.0	25.0	25.0
2nd/95	20.0	12.5	12.5
1st/96	0.0	0.0	0.0
2nd/96	0.0	50.0	50.0
1st/97	0.0	33.3	33.3
2nd/97	0.0	0.0	0.0
1st/98	0.0	0.0	16.7
2nd/98	0.0	0.0	0.0
1st/99	0.0	0.0	0.0
2nd/99	33.3	33.3	33.3
1st/00	42.9	50.0	71.4
2nd/00	0.0	0.0	
1st/01	28.6	37.5	
2nd/01	0.0		
1st/02	33.3	•	

PROBATION

Cumulative Percent Convicted of Any Felony
After First Sentence to Felony Probation

Percent convicted in months			
12	24	36	
7.1	6.7	7.7	
8.3	8.3	30.8	
5.6	11.8	20.0	
7.1	10.0	30.0	
0.0	25.0	25.0	
0.0	0.0	0.0	
33.3	33.3	33.3	
0.0	0.0	16.7	
0.0	11.1	25.0	
10.0	27.3	27.3	
10.0	18.2	18.2	
20.0	16.7	16.7	
22.2	27.3		
12.5	12.5	-	
5.6			
7.1			

Note: Slight changes from previous reports may occur due to data updating/editing.

Parole: Recidivism is defined as the total percentage of a release cohort that was *convicted of any felony* at *any time* within the specified number of months following release from prison.

A release cohort is defined as comprising all individuals who were released to parole or PPS during a six month period. It excludes those released from prison following a revocation from parole/PPS. Inmates initially released on temporary or transitional leave are also included as of their parole or PPS date.

A county's release cohorts are defined as offenders under the county's supervision at the end of the specified number of months following release from incarceration, plus offenders who committed new felonies within that period.

Probation: Recidivism is defined as the total percentage of an admission cohort that was *convicted of any felony* at *any time* within the specified number of months after beginning probation. New convictions within 60 days of the original sentence are not counted, as they are assumed to be due to later court hearings for crimes committed prior or current to the subject probation.

An admission cohort is defined as comprising all individuals who were sentenced for the first time to *felony* probation during the same six month period. Some offenders have been sentenced to probation more than once. Each new probation admission is considered a separate case.

A county's admission cohorts are defined as offenders under the county's supervision at the end of the specified number of months following admission to probation, plus offenders who committed new felonies within that period.

Hood River

PAROLE/PPS

Cumulative Percent Convicted of Any Felony
After First Release to Parole/PPS

	Percent convicted in months		
Cohort	12	24	36
2nd/94	0.0	33.3	33.3
1st/95	20.0	25.0	25.0
2nd/95	14.3	14.3	28.6
1st/96	0.0	14.3	16.7
2nd/96	0.0	0.0	0.0
1st/97	12.5	11.1	12.5
2nd/97	0.0	0.0	0.0
1st/98	16.7	16.7	18.2
2nd/98	0.0	0.0	0.0
1st/99	7.7	7.7	7.7
2nd/99	12.5	12.5	14.3
1st/00	12.5	22.2	22.2
2nd/00	0.0	33.3	
1st/01	12.5	25.0	
2nd/01	12.5		
1st/02	0.0	•	

PROBATION

Cumulative Percent Convicted of Any Felony
After First Sentence to Felony Probation

Percent conv		
12	24	36
5.9	17.6	25.0
10.0	25.0	28.6
5.0	5.3	10.0
8.8	11.1	13.5
7.1	17.2	25.0
16.7	25.9	25.9
13.0	13.6	25.0
17.2	23.3	26.7
20.8	21.7	31.8
0.0	7.7	8.3
7.9	10.5	10.5
6.3	13.3	35.7
13.8	16.7	
0.0	7.7	
0.0		
12.5		

Note: Slight changes from previous reports may occur due to data updating/editing.

Parole: Recidivism is defined as the total percentage of a release cohort that was *convicted of any felony* at *any time* within the specified number of months following release from prison.

A release cohort is defined as comprising all individuals who were released to parole or PPS during a six month period. It excludes those released from prison following a revocation from parole/PPS. Inmates initially released on temporary or transitional leave are also included as of their parole or PPS date.

A county's release cohorts are defined as offenders under the county's supervision at the end of the specified number of months following release from incarceration, plus offenders who committed new felonies within that period.

Probation: Recidivism is defined as the total percentage of an admission cohort that was *convicted of any felony* at *any time* within the specified number of months after beginning probation. New convictions within 60 days of the original sentence are not counted, as they are assumed to be due to later court hearings for crimes committed prior or current to the subject probation.

An admission cohort is defined as comprising all individuals who were sentenced for the first time to *felony* probation during the same six month period. Some offenders have been sentenced to probation more than once. Each new probation admission is considered a separate case.

A county's admission cohorts are defined as offenders under the county's supervision at the end of the specified number of months following admission to probation, plus offenders who committed new felonies within that period.

Jackson

PAROLE/PPS

Cumulative Percent Convicted of Any Felony
After First Release to Parole/PPS

	Percent convicted in months		
Cohort	12	24	36
2nd/94	10.9	11.1	21.5
1st/95	20.6	27.4	43.8
2nd/95	12.5	21.6	28.8
1st/96	9.6	25.0	30.9
2nd/96	10.6	24.0	28.2
1st/97	18.4	28.6	30.0
2nd/97	16.5	24.2	33.7
1st/98	7.6	18.8	25.3
2nd/98	11.5	23.8	33.8
1st/99	15.1	24.3	30.8
2nd/99	15.6	26.9	36.4
1st/00	16.3	27.2	37.0
2nd/00	15.7	24.3	
1st/01	18.7	32.1	
2nd/01	12.2		
1st/02	14.7		

PROBATION

Cumulative Percent Convicted of Any Felony
After First Sentence to Felony Probation

Percent convicted in months			
12	24	36	
20.0	25.6	30.9	
14.2	20.7	25.2	
14.1	20.1	25.6	
12.4	18.5	22.5	
13.8	20.0	23.8	
15.1	21.9	28.3	
13.8	20.2	25.2	
15.6	20.1	25.8	
12.3	18.2	23.7	
10.4	17.9	23.6	
16.3	22.4	24.7	
17.7	26.5	31.5	
13.5	22.1		
10.3	16.9		
11.7			
11.4			

Note: Slight changes from previous reports may occur due to data updating/editing.

Parole: Recidivism is defined as the total percentage of a release cohort that was *convicted of any felony* at *any time* within the specified number of months following release from prison.

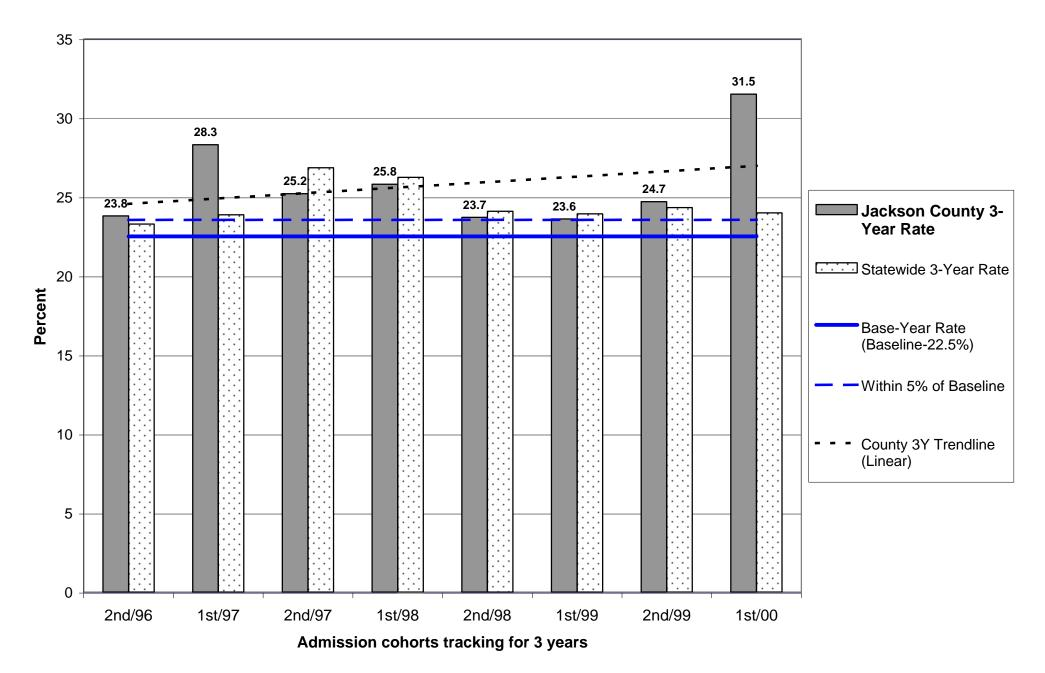
A release cohort is defined as comprising all individuals who were released to parole or PPS during a six month period. It excludes those released from prison following a revocation from parole/PPS. Inmates initially released on temporary or transitional leave are also included as of their parole or PPS date.

A county's release cohorts are defined as offenders under the county's supervision at the end of the specified number of months following release from incarceration, plus offenders who committed new felonies within that period.

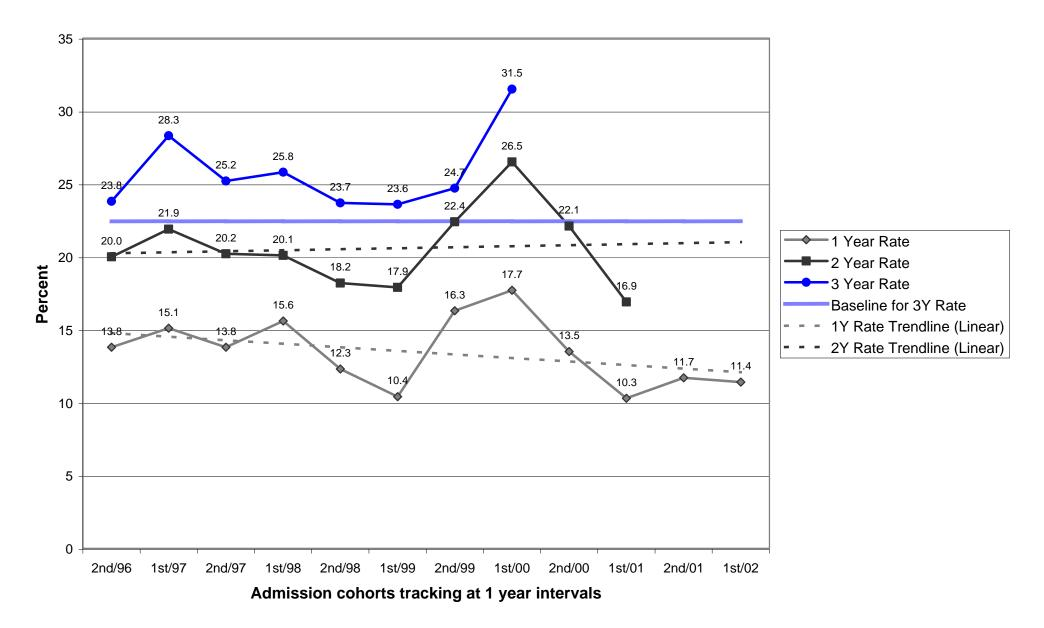
Probation: Recidivism is defined as the total percentage of an admission cohort that was *convicted of any felony* at *any time* within the specified number of months after beginning probation. New convictions within 60 days of the original sentence are not counted, as they are assumed to be due to later court hearings for crimes committed prior or current to the subject probation.

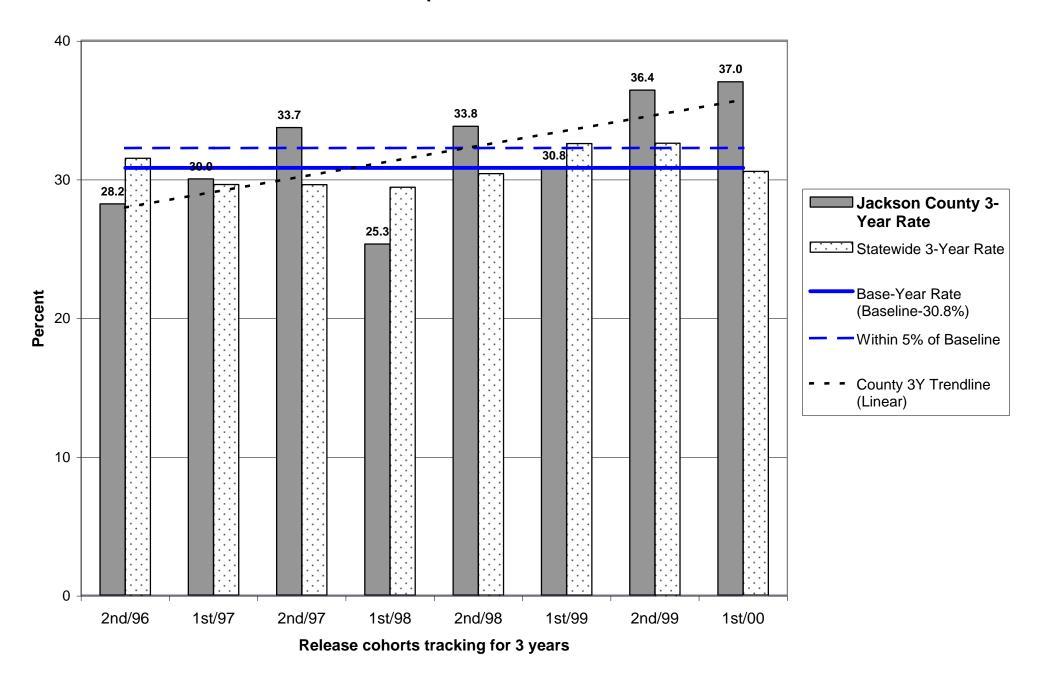
An admission cohort is defined as comprising all individuals who were sentenced for the first time to *felony* probation during the same six month period. Some offenders have been sentenced to probation more than once. Each new probation admission is considered a separate case.

A county's admission cohorts are defined as offenders under the county's supervision at the end of the specified number of months following admission to probation, plus offenders who committed new felonies within that period.

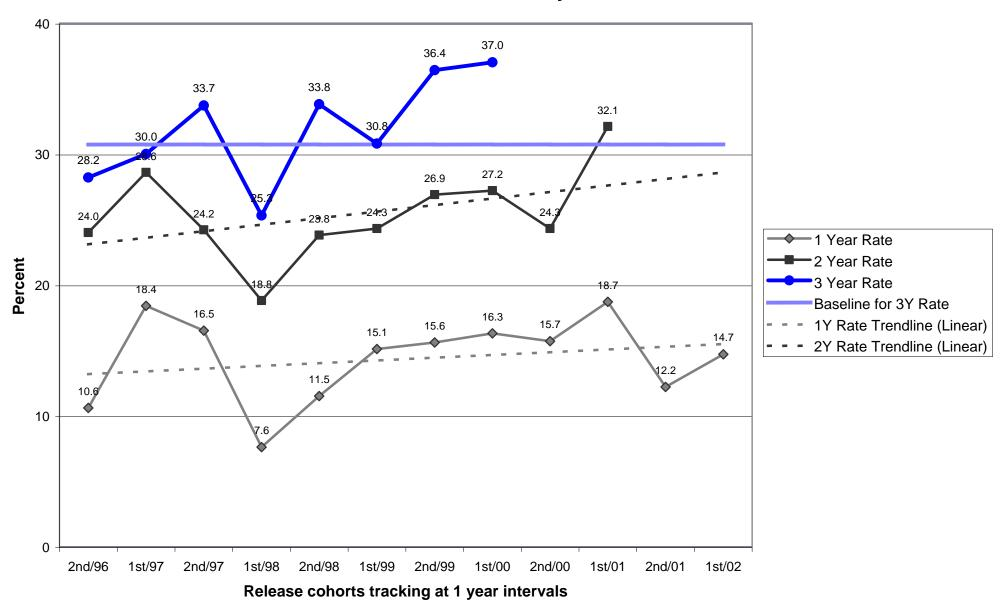


Jackson County





Jackson County



Jefferson

PAROLE/PPS

Cumulative Percent Convicted of Any Felony After First Release to Parole/PPS

	Percent convicted in months		
Cohort	12	24	36
2nd/94	0.0	22.2	22.2
1st/95	66.7	40.0	40.0
2nd/95	14.3	28.6	42.9
1st/96	7.7	30.8	30.8
2nd/96	50.0	60.0	60.0
1st/97	20.0	21.4	21.4
2nd/97	18.2	18.2	27.3
1st/98	19.0	20.0	21.1
2nd/98	13.3	21.4	26.7
1st/99	0.0	13.6	18.2
2nd/99	0.0	9.1	23.1
1st/00	0.0	4.5	4.5
2nd/00	18.2	26.1	
1st/01	9.1	18.2	
2nd/01	15.8		
1st/02	14.3		

PROBATION

Cumulative Percent Convicted of Any Felony After First Sentence to Felony Probation

Percent convicted in months			
12	24	36	
9.7	14.3	21.2	
8.1	16.2	21.6	
5.6	16.2	20.5	
9.5	31.7	36.6	
16.2	26.3	26.3	
3.4	6.5	10.0	
2.5	7.5	10.5	
14.3	17.9	20.7	
12.9	16.1	22.6	
9.1	13.3	20.0	
8.8	13.9	13.5	
8.8	16.2	15.8	
21.1	27.8		
10.8	16.7	-	
0.0			
8.9			

Note: Slight changes from previous reports may occur due to data updating/editing.

Parole:

Recidivism is defined as the total percentage of a release cohort that was convicted of any felony at any time within the specified number of months following release from prison.

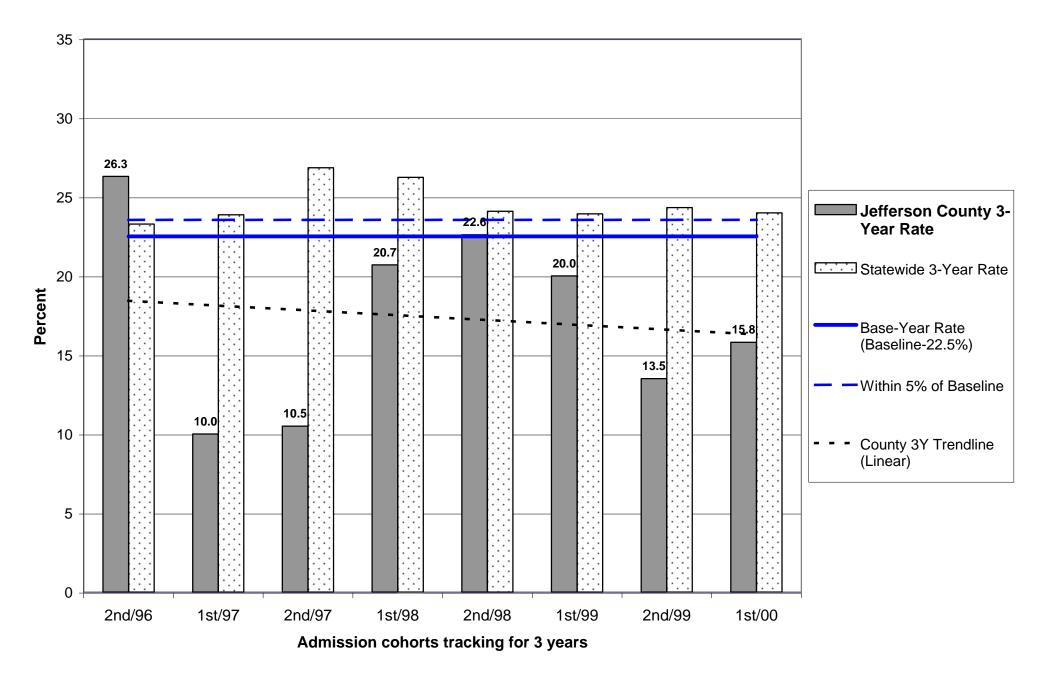
A release cohort is defined as comprising all individuals who were released to parole or PPS during a six month period. It excludes those released from prison following a revocation from parole/PPS. Inmates initially released on temporary or transitional leave are also included as of their parole or PPS date.

A county's release cohorts are defined as offenders under the county's supervision at the end of the specified number of months following release from incarceration, plus offenders who committed new felonies within that period.

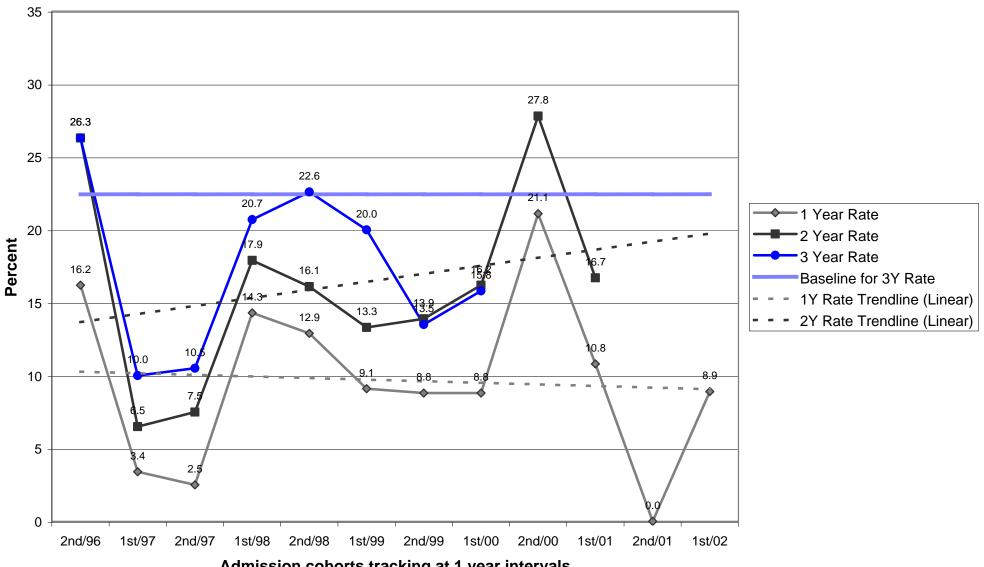
Probation: Recidivism is defined as the total percentage of an admission cohort that was convicted of any felony at any time within the specified number of months after beginning probation. New convictions within 60 days of the original sentence are not counted, as they are assumed to be due to later court hearings for crimes committed prior or current to the subject probation.

> An admission cohort is defined as comprising all individuals who were sentenced for the first time to felony probation during the same six month period. Some offenders have been sentenced to probation more than once. Each new probation admission is considered a separate case.

A county's admission cohorts are defined as offenders under the county's supervision at the end of the specified number of months following admission to probation, plus offenders who committed new felonies within that period.



Jefferson County



Josephine

PAROLE/PPS

Cumulative Percent Convicted of Any Felony After First Release to Parole/PPS

	Percent convicted in months		
Cohort	12	24	36
2nd/94	14.3	33.3	31.0
1st/95	24.1	22.6	26.7
2nd/95	30.2	32.6	39.5
1st/96	17.1	25.0	24.3
2nd/96	12.2	22.9	24.5
1st/97	11.9	22.0	31.6
2nd/97	13.0	17.8	24.4
1st/98	17.0	21.7	21.7
2nd/98	7.1	25.6	29.3
1st/99	13.0	20.4	29.1
2nd/99	7.7	13.8	21.2
1st/00	18.0	24.5	30.0
2nd/00	8.1	19.0	
1st/01	16.1	19.6	
2nd/01	17.6		
1st/02	8.2		

PROBATION

Cumulative Percent Convicted of Any Felony After First Sentence to Felony Probation

Percent convicted in months			
12	24	36	
20.5	28.2	34.9	
15.6	22.3	27.4	
15.7	24.3	28.3	
11.4	23.5	27.3	
12.2	19.8	26.1	
10.9	25.8	29.3	
14.8	27.3	34.1	
9.8	15.8	19.6	
11.5	18.8	24.6	
12.6	19.7	20.3	
18.9	23.9	33.3	
7.9	19.0	24.2	
12.8	23.7		
20.2	25.6		
13.0			
13.6			

Note: Slight changes from previous reports may occur due to data updating/editing.

Parole:

Recidivism is defined as the total percentage of a release cohort that was convicted of any felony at any time within the specified number of months following release from prison.

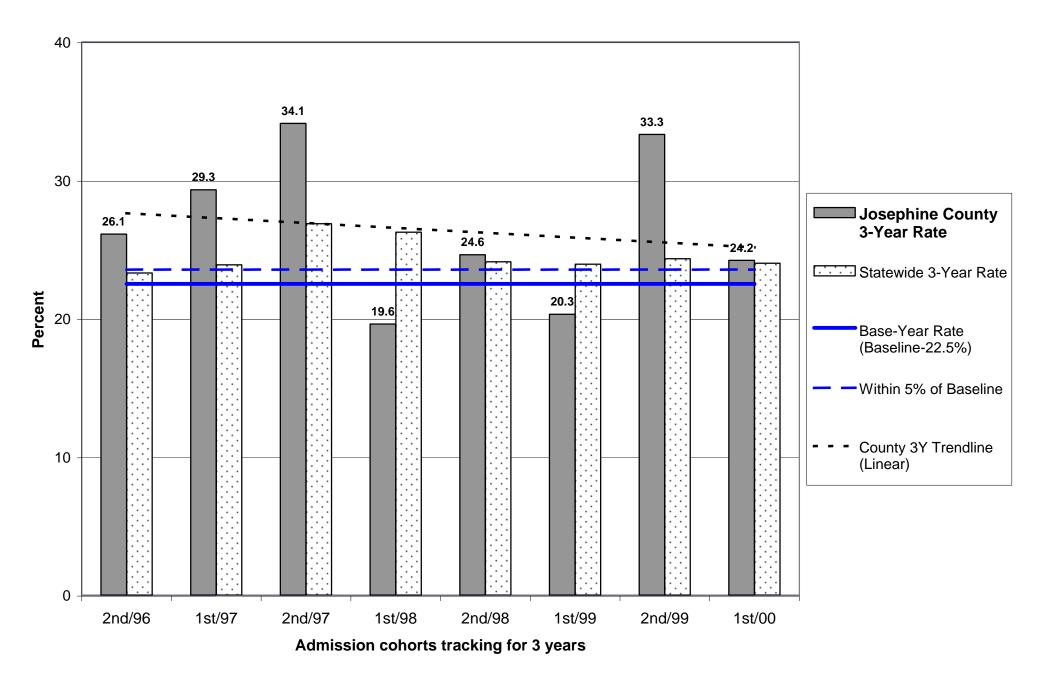
A release cohort is defined as comprising all individuals who were released to parole or PPS during a six month period. It excludes those released from prison following a revocation from parole/PPS. Inmates initially released on temporary or transitional leave are also included as of their parole or PPS date.

A county's release cohorts are defined as offenders under the county's supervision at the end of the specified number of months following release from incarceration, plus offenders who committed new felonies within that period.

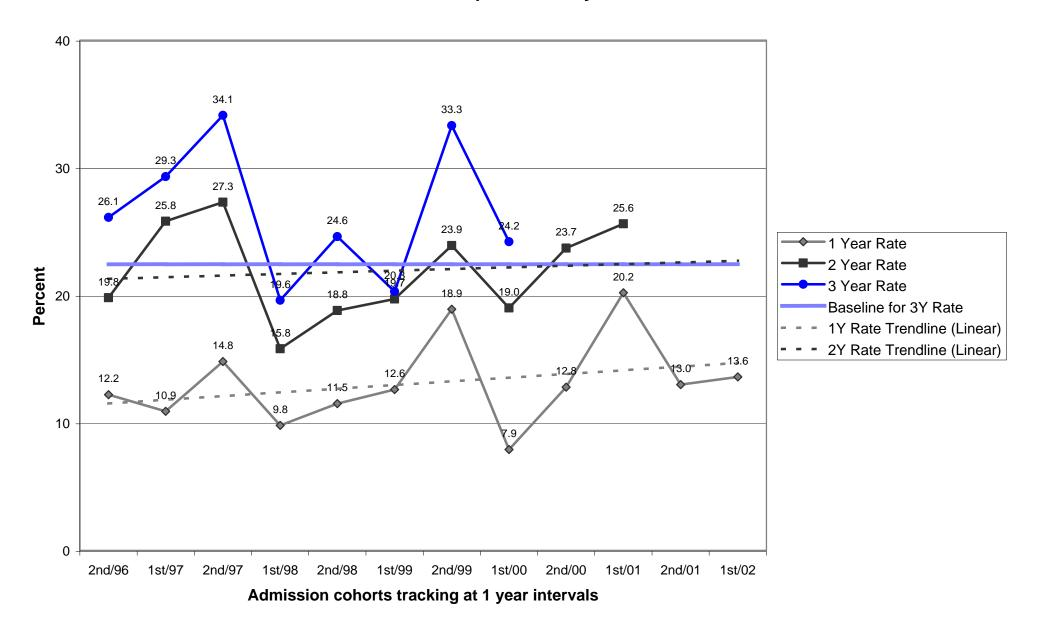
Probation: Recidivism is defined as the total percentage of an admission cohort that was convicted of any felony at any time within the specified number of months after beginning probation. New convictions within 60 days of the original sentence are not counted, as they are assumed to be due to later court hearings for crimes committed prior or current to the subject probation.

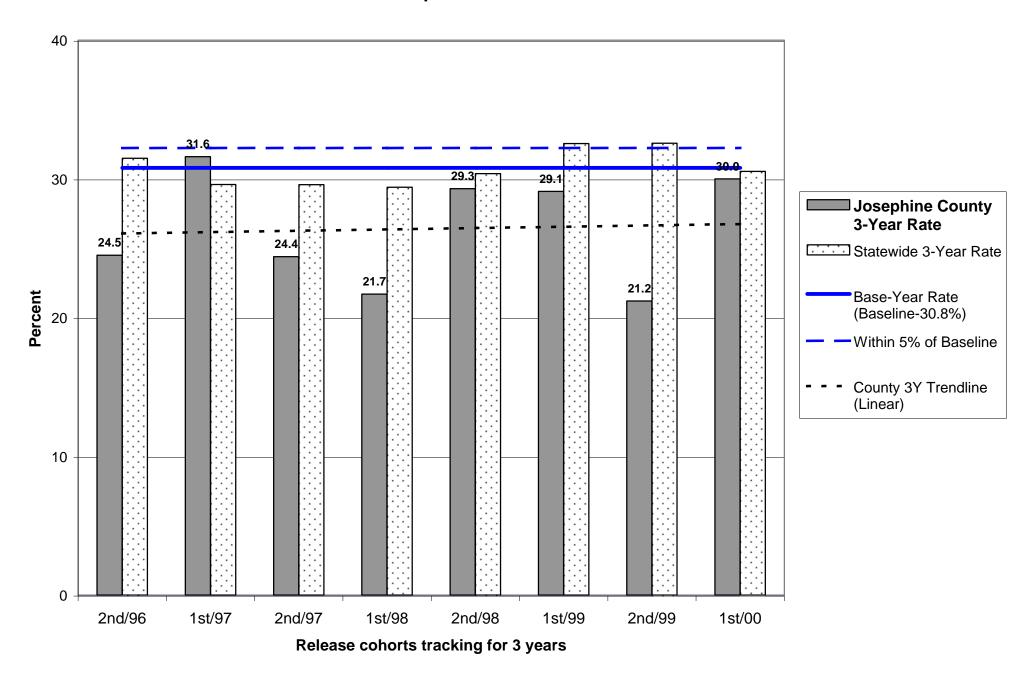
> An admission cohort is defined as comprising all individuals who were sentenced for the first time to felony probation during the same six month period. Some offenders have been sentenced to probation more than once. Each new probation admission is considered a separate case.

A county's admission cohorts are defined as offenders under the county's supervision at the end of the specified number of months following admission to probation, plus offenders who committed new felonies within that period.

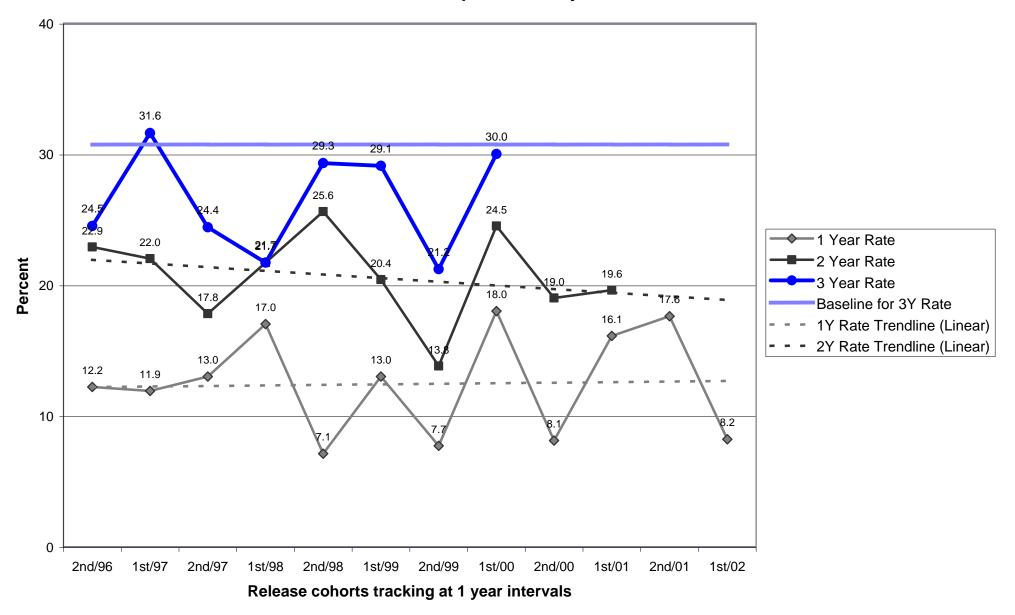


Josephine County





Josephine County



Klamath

PAROLE/PPS

Cumulative Percent Convicted of Any Felony
After First Release to Parole/PPS

	Percent convicted in months		
Cohort	12	24	36
2nd/94	14.3	38.5	38.5
1st/95	0.0	0.0	0.0
2nd/95	14.7	26.5	51.4
1st/96	17.4	30.4	34.8
2nd/96	23.5	29.4	37.1
1st/97	0.0	22.2	22.2
2nd/97	11.1	22.2	27.8
1st/98	14.3	27.6	42.9
2nd/98	13.3	15.6	20.0
1st/99	18.2	20.0	27.8
2nd/99	27.5	35.0	48.7
1st/00	7.1	29.3	41.5
2nd/00	14.0	25.6	
1st/01	15.2	33.3	
2nd/01	22.5		
1st/02	11.4	•	

PROBATION

Cumulative Percent Convicted of Any Felony
After First Sentence to Felony Probation

Percent convicted in months			
12	24	36	
15.4	24.7	27.5	
10.1	24.1	31.8	
16.8	27.5	34.1	
10.1	19.7	27.9	
12.2	19.2	25.0	
11.0	19.3	21.3	
14.6	22.5	26.1	
12.3	20.9	26.1	
7.6	13.2	16.9	
13.5	17.1	20.2	
8.3	17.4	24.4	
10.4	18.1	19.4	
11.1	22.7		
10.0	21.0	-	
9.1			
6.2			

Note: Slight changes from previous reports may occur due to data updating/editing.

Parole: Recidivism is defined as the total percentage of a release cohort that was *convicted of any felony* at *any time* within the specified number of months following release from prison.

A release cohort is defined as comprising all individuals who were released to parole or PPS during a six month period. It excludes those released from prison following a revocation from parole/PPS. Inmates initially released on temporary or transitional leave are also included as of their parole or PPS date.

A county's release cohorts are defined as offenders under the county's supervision at the end of the specified number of months following release from incarceration, plus offenders who committed new felonies within that period.

Probation: Recidivism is defined as the total percentage of an admission cohort that was *convicted of any felony* at *any time* within the specified number of months after beginning probation. New convictions within 60 days of the original sentence are not counted, as they are assumed to be due to later court hearings for crimes committed prior or current to the subject probation.

An admission cohort is defined as comprising all individuals who were sentenced for the first time to *felony* probation during the same six month period. Some offenders have been sentenced to probation more than once. Each new probation admission is considered a separate case.

A county's admission cohorts are defined as offenders under the county's supervision at the end of the specified number of months following admission to probation, plus offenders who committed new felonies within that period.

Lake

PAROLE/PPS

Cumulative Percent Convicted of Any Felony After First Release to Parole/PPS

	Percent convicted in months		
Cohort	12	24	36
2nd/94	50.0	50.0	100.0
1st/95	100.0	100.0	100.0
2nd/95	50.0	50.0	50.0
1st/96	50.0	60.0	60.0
2nd/96	0.0	33.3	33.3
1st/97	0.0	0.0	0.0
2nd/97	0.0	0.0	0.0
1st/98	0.0	0.0	20.0
2nd/98	0.0	20.0	20.0
1st/99	0.0	0.0	0.0
2nd/99	0.0	33.3	33.3
1st/00	0.0	25.0	25.0
2nd/00	0.0	0.0	
1st/01	0.0	0.0	
2nd/01	0.0		
1st/02	0.0		

PROBATION

Cumulative Percent Convicted of Any Felony After First Sentence to Felony Probation

Percent convicted in months			
12	24	36	
22.2	31.3	35.3	
16.7	16.7	27.3	
23.1	21.4	23.1	
20.0	20.0	22.2	
0.0	11.1	20.0	
25.0	37.5	50.0	
20.0	20.0	40.0	
9.1	22.2	33.3	
25.0	25.0	25.0	
6.3	26.7	33.3	
16.7	16.7	20.0	
20.0	12.5	33.3	
0.0	0.0		
12.5	26.7		
16.7			
28.6			

Note: Slight changes from previous reports may occur due to data updating/editing.

Parole:

Recidivism is defined as the total percentage of a release cohort that was convicted of any felony at any time within the specified number of months following release from prison.

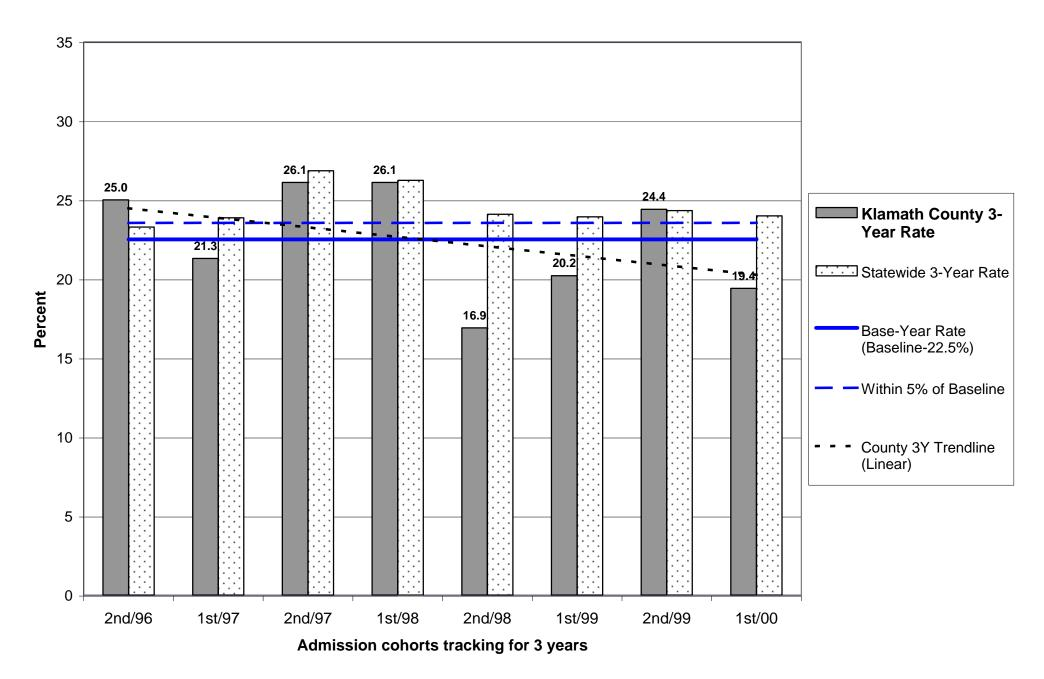
A release cohort is defined as comprising all individuals who were released to parole or PPS during a six month period. It excludes those released from prison following a revocation from parole/PPS. Inmates initially released on temporary or transitional leave are also included as of their parole or PPS date.

A county's release cohorts are defined as offenders under the county's supervision at the end of the specified number of months following release from incarceration, plus offenders who committed new felonies within that period.

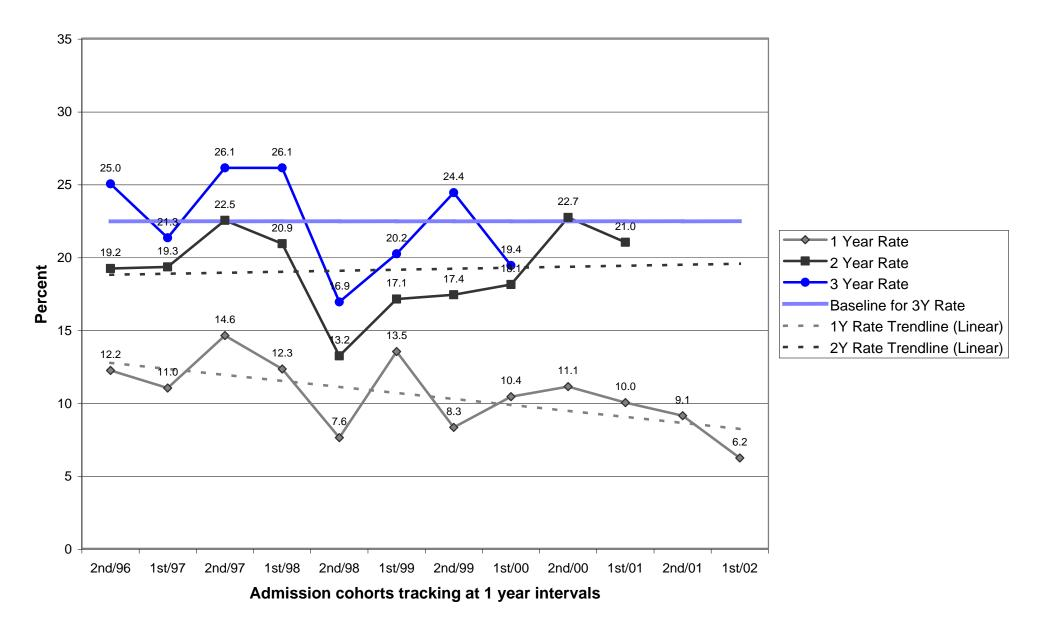
Probation: Recidivism is defined as the total percentage of an admission cohort that was convicted of any felony at any time within the specified number of months after beginning probation. New convictions within 60 days of the original sentence are not counted, as they are assumed to be due to later court hearings for crimes committed prior or current to the subject probation.

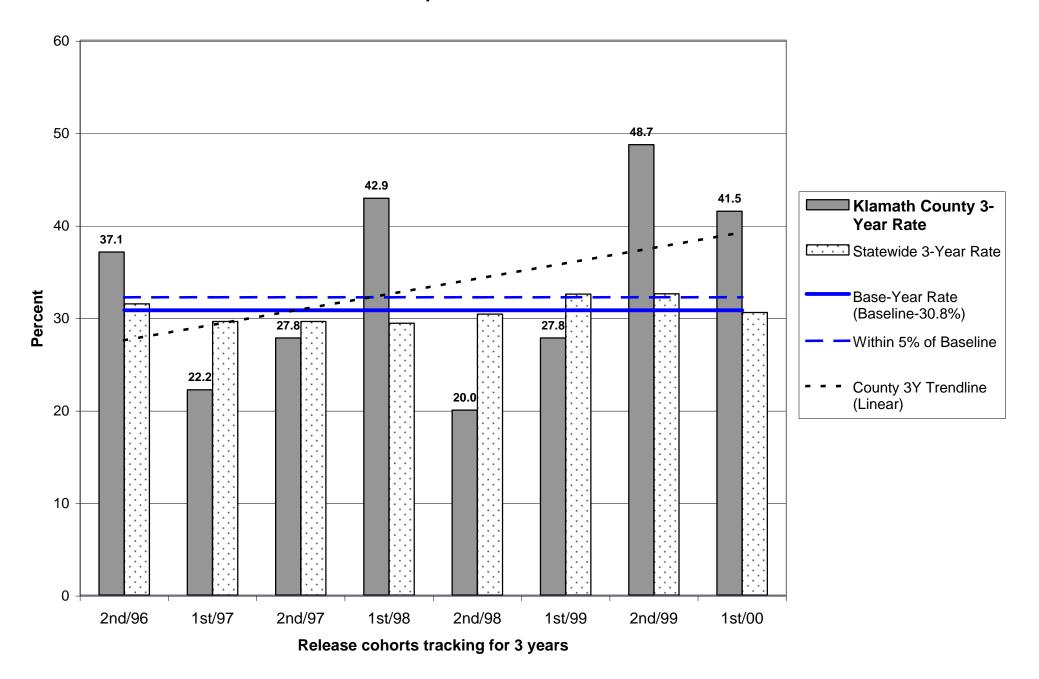
> An admission cohort is defined as comprising all individuals who were sentenced for the first time to felony probation during the same six month period. Some offenders have been sentenced to probation more than once. Each new probation admission is considered a separate case.

A county's admission cohorts are defined as offenders under the county's supervision at the end of the specified number of months following admission to probation, plus offenders who committed new felonies within that period.

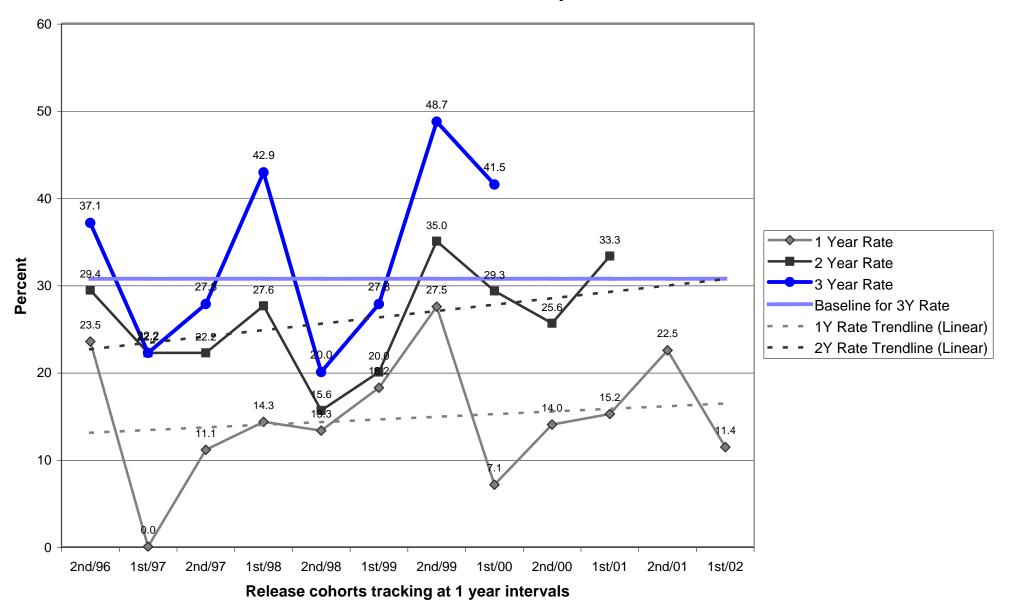


Klamath County





Klamath County



Lane

PAROLE/PPS

Cumulative Percent Convicted of Any Felony After First Release to Parole/PPS

	Percent convicted in months		
Cohort	12	24	36
2nd/94	12.1	23.7	27.9
1st/95	17.9	29.6	34.5
2nd/95	14.1	24.2	30.0
1st/96	8.8	25.5	30.7
2nd/96	12.4	23.0	35.8
1st/97	9.3	20.3	29.4
2nd/97	8.0	18.8	29.0
1st/98	9.8	22.0	28.0
2nd/98	9.5	22.9	34.0
1st/99	15.6	26.8	37.0
2nd/99	13.0	25.6	35.7
1st/00	13.7	24.2	30.8
2nd/00	14.5	30.7	
1st/01	15.8	28.6	
2nd/01	16.4		
1st/02	8.4	•	

PROBATION

Cumulative Percent Convicted of Any Felony After First Sentence to Felony Probation

Percent convicted in months			
12	24	36	
10.7	19.9	24.5	
13.7	21.9	25.9	
14.7	20.9	25.9	
10.4	17.9	23.2	
10.6	19.0	23.8	
6.8	15.9	23.5	
7.7	14.6	22.1	
9.7	19.4	25.8	
10.3	18.6	25.0	
13.0	22.8	27.8	
15.3	25.4	30.6	
12.2	21.8	25.4	
14.5	22.8		
13.0	24.0		
12.6			
13.7			

Note: Slight changes from previous reports may occur due to data updating/editing.

Parole:

Recidivism is defined as the total percentage of a release cohort that was convicted of any felony at any time within the specified number of months following release from prison.

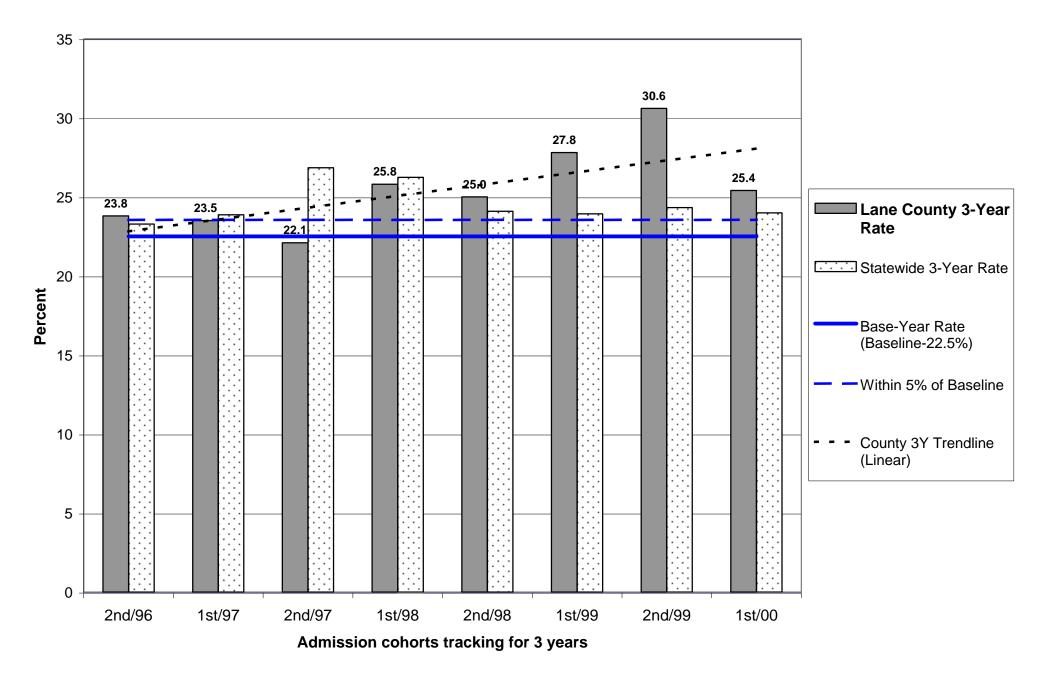
A release cohort is defined as comprising all individuals who were released to parole or PPS during a six month period. It excludes those released from prison following a revocation from parole/PPS. Inmates initially released on temporary or transitional leave are also included as of their parole or PPS date.

A county's release cohorts are defined as offenders under the county's supervision at the end of the specified number of months following release from incarceration, plus offenders who committed new felonies within that period.

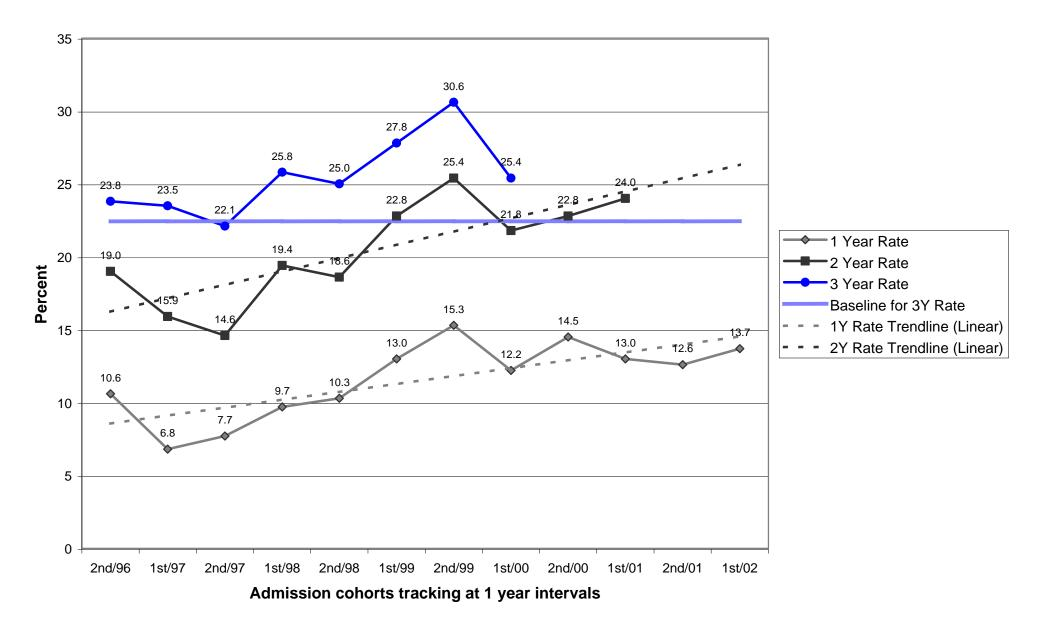
Probation: Recidivism is defined as the total percentage of an admission cohort that was convicted of any felony at any time within the specified number of months after beginning probation. New convictions within 60 days of the original sentence are not counted, as they are assumed to be due to later court hearings for crimes committed prior or current to the subject probation.

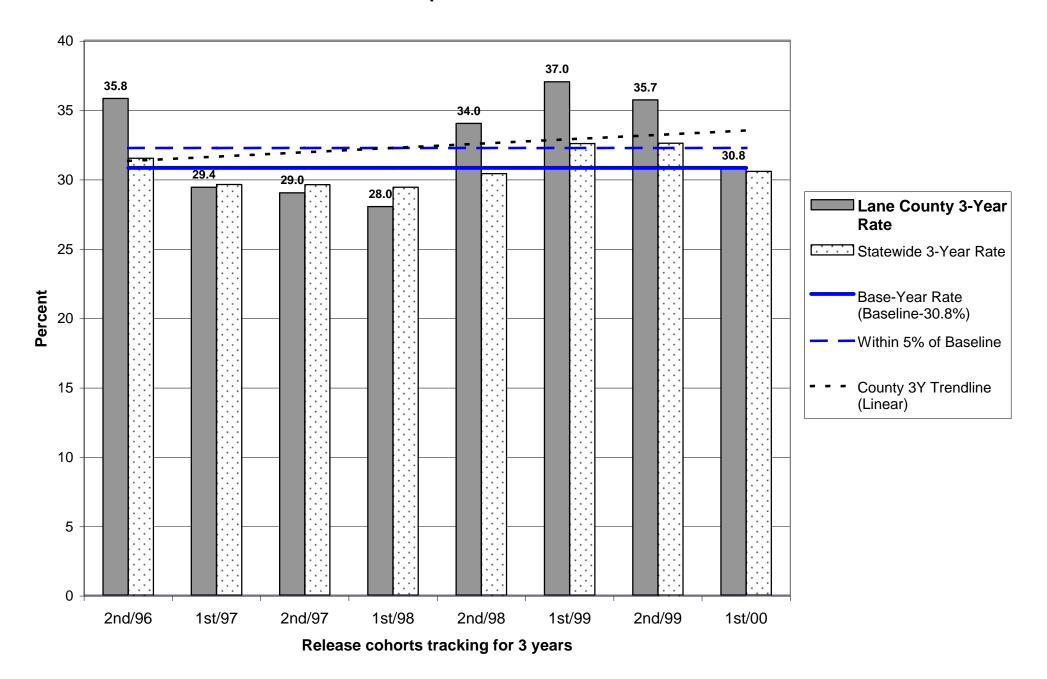
> An admission cohort is defined as comprising all individuals who were sentenced for the first time to felony probation during the same six month period. Some offenders have been sentenced to probation more than once. Each new probation admission is considered a separate case.

A county's admission cohorts are defined as offenders under the county's supervision at the end of the specified number of months following admission to probation, plus offenders who committed new felonies within that period.

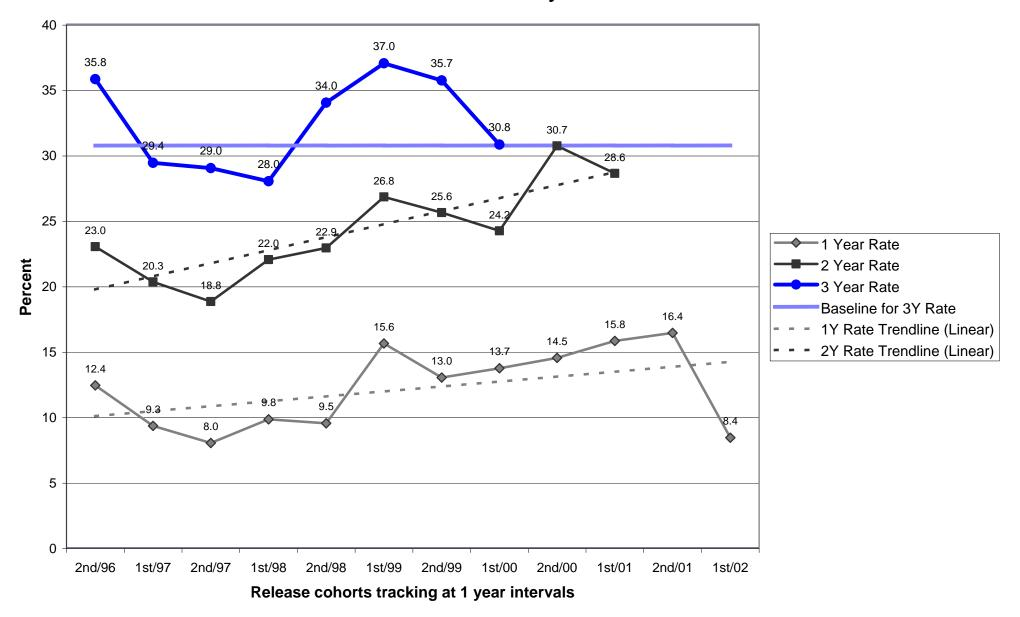


Lane County





Lane County



Lincoln

PAROLE/PPS

Cumulative Percent Convicted of Any Felony After First Release to Parole/PPS

	Percent convicted in months		
Cohort	12	24	36
2nd/94	13.8	16.7	37.0
1st/95	5.7	8.1	8.1
2nd/95	7.7	20.8	28.0
1st/96	9.5	20.8	32.0
2nd/96	7.1	13.3	15.4
1st/97	11.5	20.8	22.7
2nd/97	18.2	25.0	33.3
1st/98	13.8	16.1	22.2
2nd/98	5.0	5.6	27.8
1st/99	13.3	13.3	18.2
2nd/99	5.3	10.0	20.0
1st/00	5.9	20.0	34.5
2nd/00	4.2	13.6	
1st/01	6.5	13.8	
2nd/01	9.1		
1st/02	15.9		

PROBATION

Cumulative Percent Convicted of Any Felony After First Sentence to Felony Probation

Percent convicted in months			
12	24	36	
14.8	25.0	29.5	
13.6	18.2	25.8	
11.3	13.7	22.9	
12.7	15.3	20.0	
16.4	26.6	31.1	
11.0	19.2	22.5	
14.8	31.9	30.6	
9.5	16.9	23.0	
11.5	13.8	20.7	
9.0	12.3	17.2	
7.1	16.4	20.8	
10.6	15.4	15.9	
5.3	12.5		
9.3	12.3		
14.3			
11.1			

Note: Slight changes from previous reports may occur due to data updating/editing.

Parole:

Recidivism is defined as the total percentage of a release cohort that was convicted of any felony at any time within the specified number of months following release from prison.

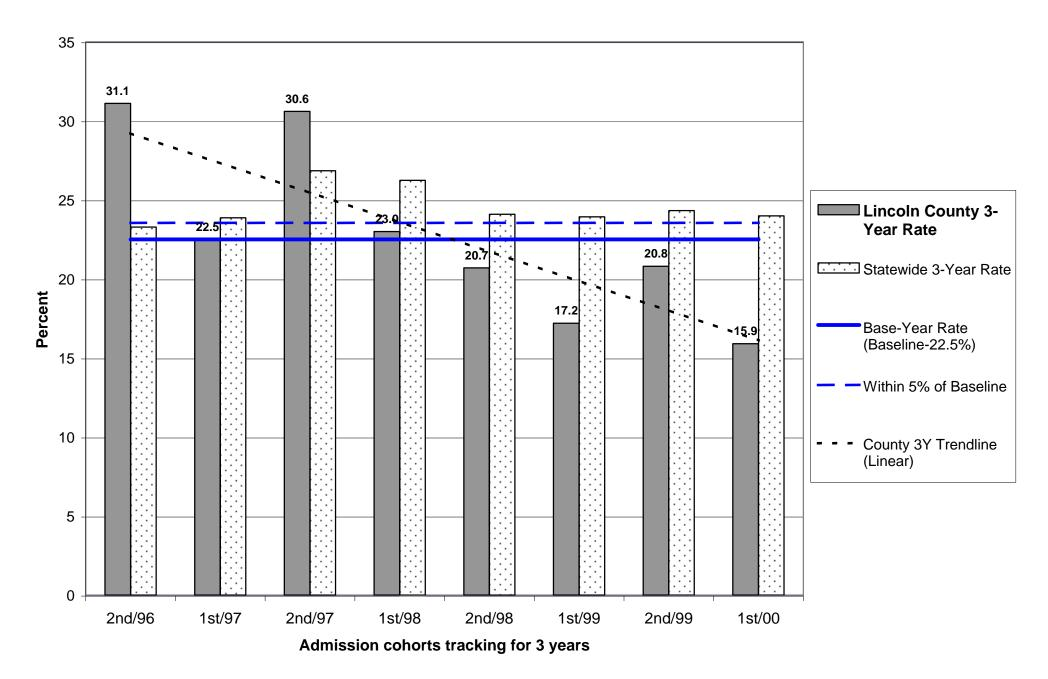
A release cohort is defined as comprising all individuals who were released to parole or PPS during a six month period. It excludes those released from prison following a revocation from parole/PPS. Inmates initially released on temporary or transitional leave are also included as of their parole or PPS date.

A county's release cohorts are defined as offenders under the county's supervision at the end of the specified number of months following release from incarceration, plus offenders who committed new felonies within that period.

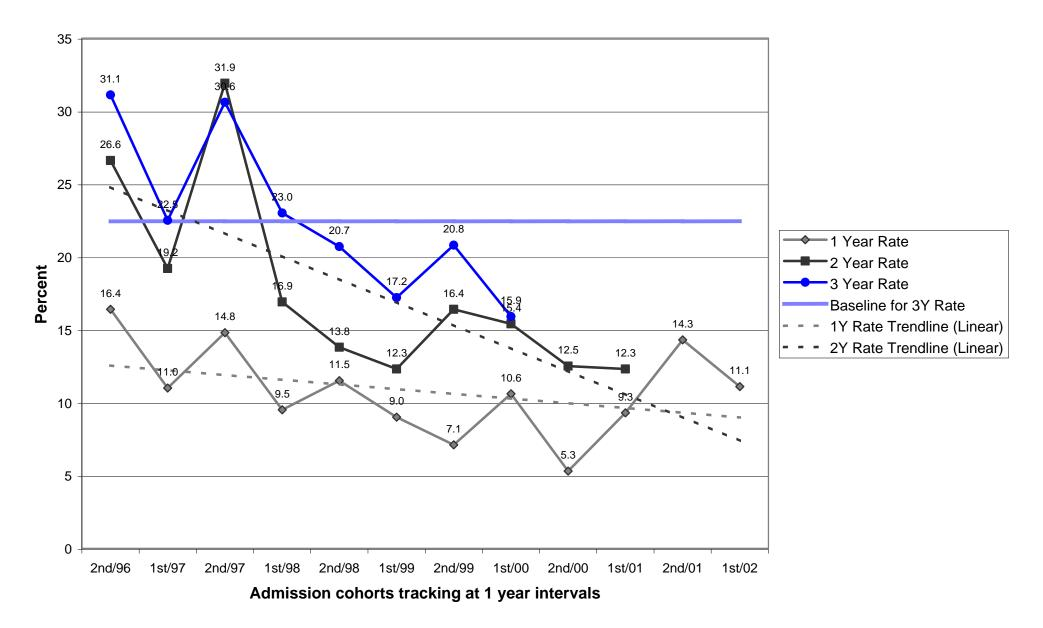
Probation: Recidivism is defined as the total percentage of an admission cohort that was convicted of any felony at any time within the specified number of months after beginning probation. New convictions within 60 days of the original sentence are not counted, as they are assumed to be due to later court hearings for crimes committed prior or current to the subject probation.

> An admission cohort is defined as comprising all individuals who were sentenced for the first time to felony probation during the same six month period. Some offenders have been sentenced to probation more than once. Each new probation admission is considered a separate case.

A county's admission cohorts are defined as offenders under the county's supervision at the end of the specified number of months following admission to probation, plus offenders who committed new felonies within that period.



Lincoln County



Linn

PAROLE/PPS

Cumulative Percent Convicted of Any Felony
After First Release to Parole/PPS

	Percent convicted in months		
Cohort	12	24	36
2nd/94	23.4	28.6	34.7
1st/95	24.3	33.3	37.5
2nd/95	23.5	32.4	39.7
1st/96	12.7	27.2	31.6
2nd/96	12.3	24.6	30.9
1st/97	14.9	31.1	36.4
2nd/97	19.3	28.4	33.7
1st/98	12.3	25.4	30.6
2nd/98	14.3	25.6	33.7
1st/99	18.1	29.6	38.9
2nd/99	13.3	23.5	28.0
1st/00	12.2	20.2	30.1
2nd/00	12.8	21.4	
1st/01	14.4	27.8	
2nd/01	8.4		
1st/02	6.4	·	

PROBATION

Cumulative Percent Convicted of Any Felony
After First Sentence to Felony Probation

Percent conv	ricted in r 24	nonths 36
12	24	30
21.1	30.0	35.9
16.0	28.3	34.1
12.8	20.8	29.4
10.8	19.3	23.0
12.2	19.4	24.7
9.1	22.6	32.1
15.5	26.9	34.5
18.0	26.7	31.1
11.7	20.5	25.5
12.5	21.8	28.1
9.3	14.7	17.2
15.6	27.0	31.0
17.0	28.2	
15.1	21.5	
19.2		
22.0		

Note: Slight changes from previous reports may occur due to data updating/editing.

Parole: Recidivism is defined as the total percentage of a release cohort that was *convicted of any felony* at *any time* within the specified number of months following release from prison.

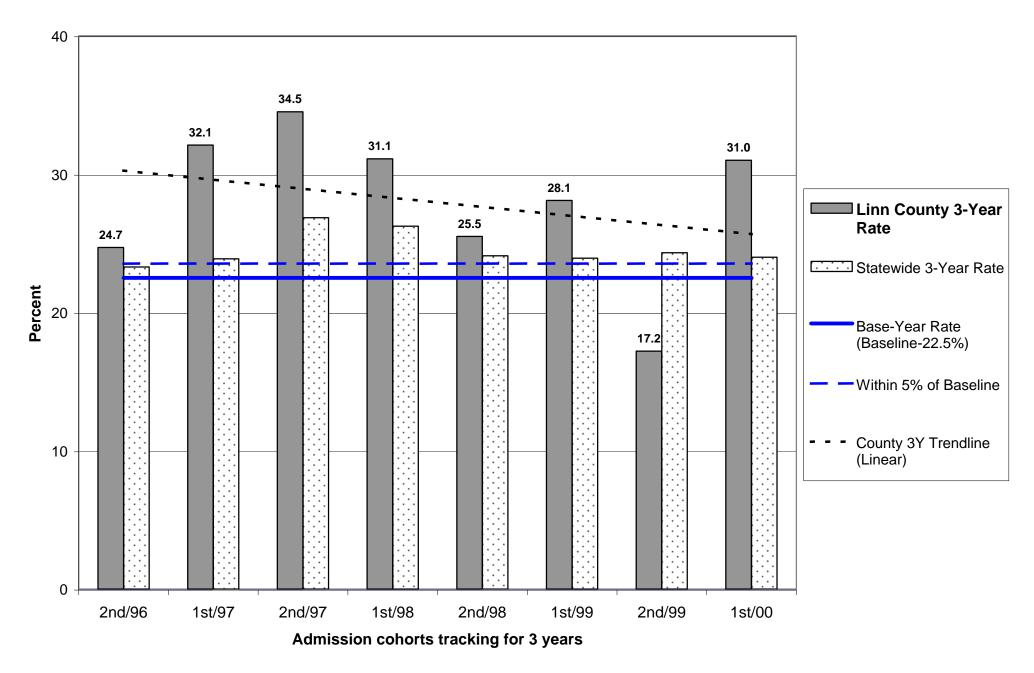
A release cohort is defined as comprising all individuals who were released to parole or PPS during a six month period. It excludes those released from prison following a revocation from parole/PPS. Inmates initially released on temporary or transitional leave are also included as of their parole or PPS date.

A county's release cohorts are defined as offenders under the county's supervision at the end of the specified number of months following release from incarceration, plus offenders who committed new felonies within that period.

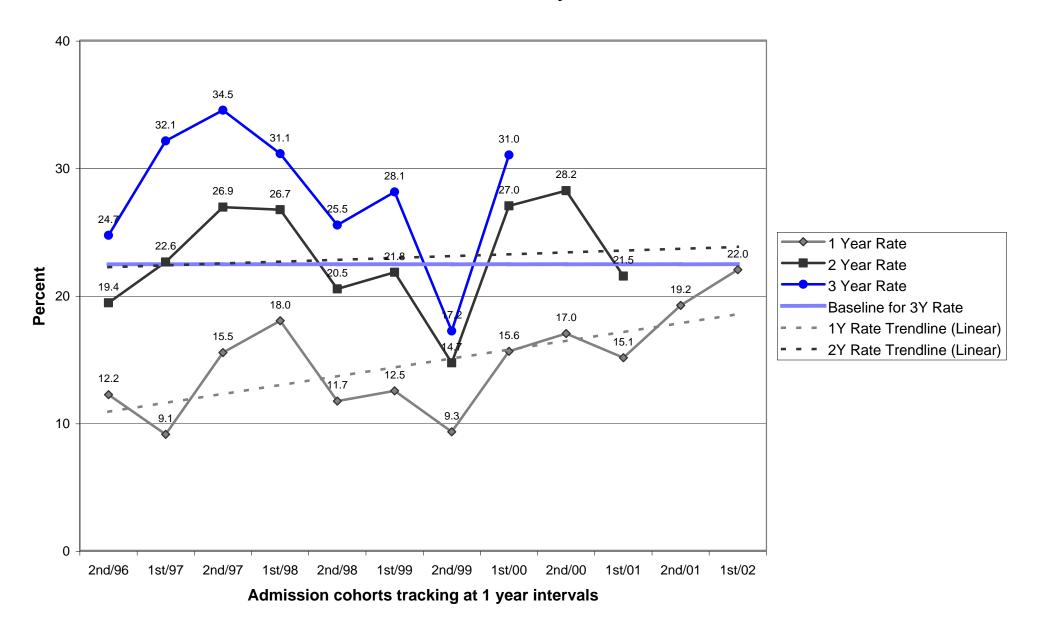
Probation: Recidivism is defined as the total percentage of an admission cohort that was *convicted of any felony* at *any time* within the specified number of months after beginning probation. New convictions within 60 days of the original sentence are not counted, as they are assumed to be due to later court hearings for crimes committed prior or current to the subject probation.

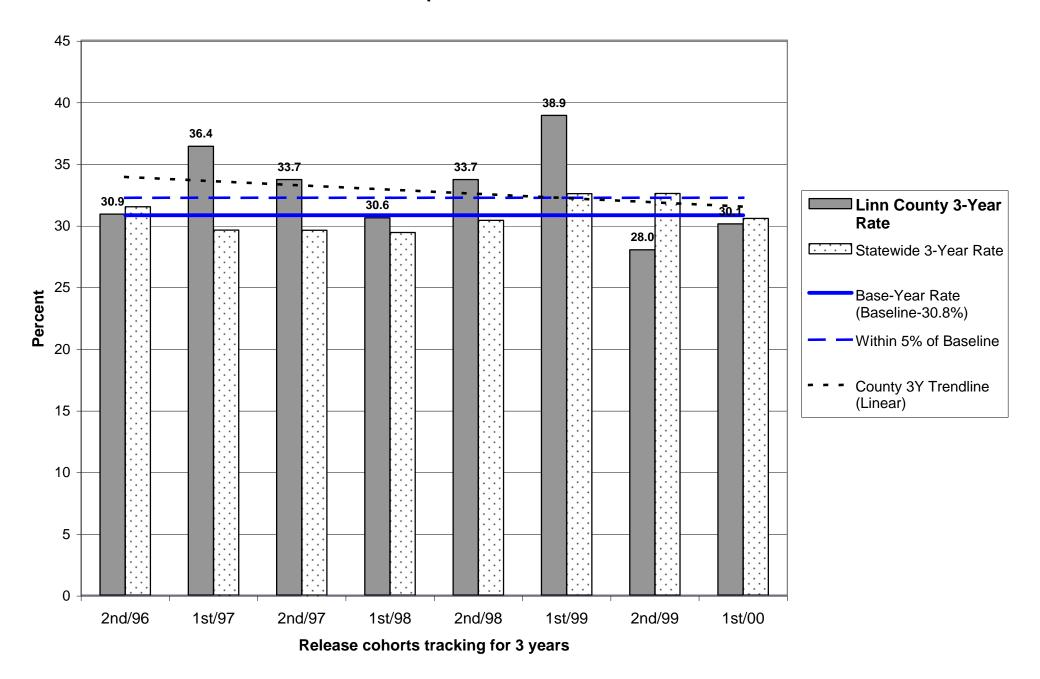
An admission cohort is defined as comprising all individuals who were sentenced for the first time to *felony* probation during the same six month period. Some offenders have been sentenced to probation more than once. Each new probation admission is considered a separate case.

A county's admission cohorts are defined as offenders under the county's supervision at the end of the specified number of months following admission to probation, plus offenders who committed new felonies within that period.

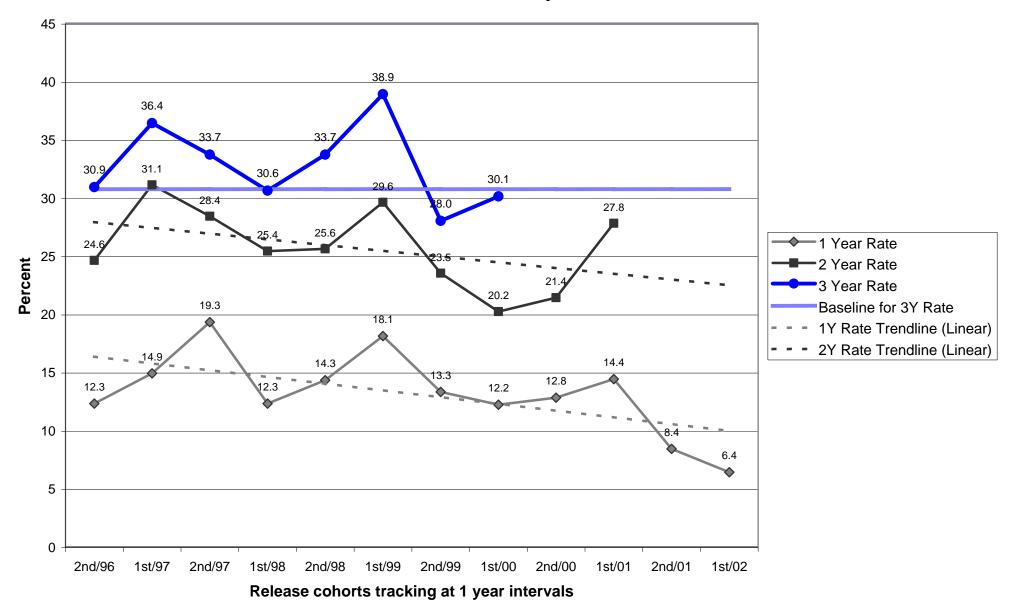


Linn County





Linn County



Malheur

PAROLE/PPS

Cumulative Percent Convicted of Any Felony
After First Release to Parole/PPS

	Percent convicted in months		
Cohort	12	24	36
_			
2nd/94	5.6	15.0	14.3
1st/95	8.3	8.0	28.0
2nd/95	16.7	26.1	34.8
1st/96	0.0	10.0	10.0
2nd/96	7.1	17.2	26.7
1st/97	12.5	21.9	25.8
2nd/97	4.2	13.0	21.7
1st/98	4.0	12.0	15.4
2nd/98	13.2	17.9	20.5
1st/99	13.8	21.4	26.9
2nd/99	0.0	16.2	21.6
1st/00	2.6	10.0	14.6
2nd/00	8.1	12.8	
1st/01	8.9	13.3	
2nd/01	4.0		
1st/02	0.0	•	

PROBATION

Cumulative Percent Convicted of Any Felony
After First Sentence to Felony Probation

Percent convicted in months			
12	24	36	
4.2	16.3	22.9	
9.4	15.1	23.2	
6.8	11.6	14.3	
9.8	25.8	32.3	
7.8	22.0	24.0	
11.3	18.5	22.6	
10.0	17.8	23.6	
7.7	14.3	18.6	
6.7	9.8	9.8	
12.0	12.0	14.6	
4.8	12.9	18.0	
7.0	14.3	19.6	
5.3	12.3		
6.9	10.5		
9.1			
8.8			

Note: Slight changes from previous reports may occur due to data updating/editing.

Parole: Recidivism is defined as the total percentage of a release cohort that was *convicted of any felony* at *any time* within the specified number of months following release from prison.

A release cohort is defined as comprising all individuals who were released to parole or PPS during

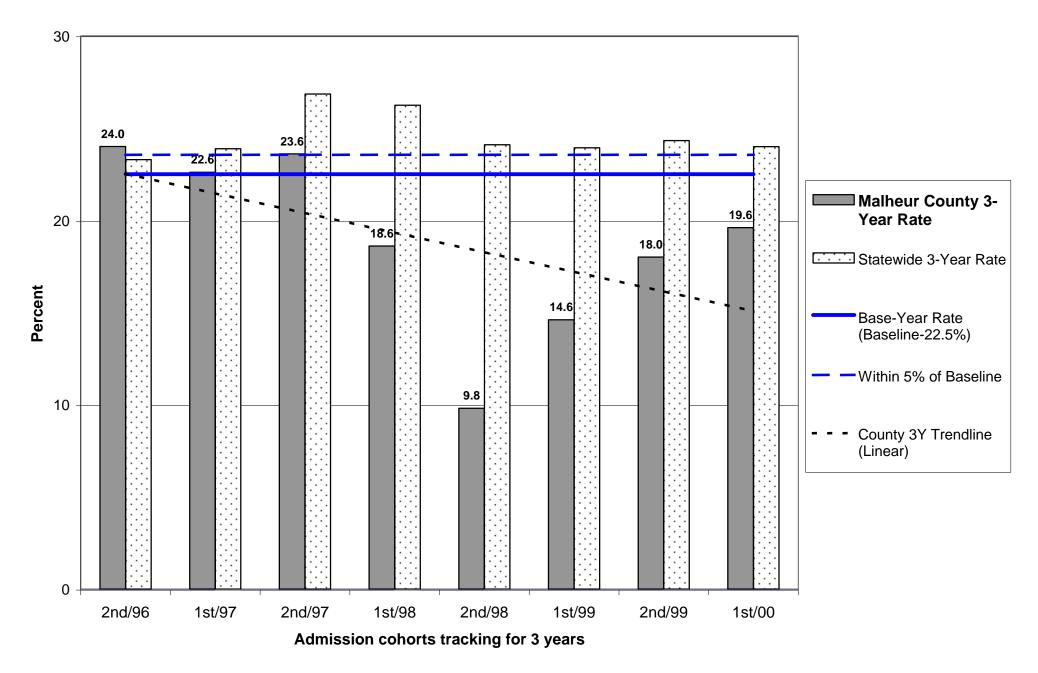
a six month period. It excludes those released from prison following a revocation from parole/PPS. Inmates initially released on temporary or transitional leave are also included as of their parole or PPS date.

A county's release cohorts are defined as offenders under the county's supervision at the end of the specified number of months following release from incarceration, plus offenders who committed new felonies within that period.

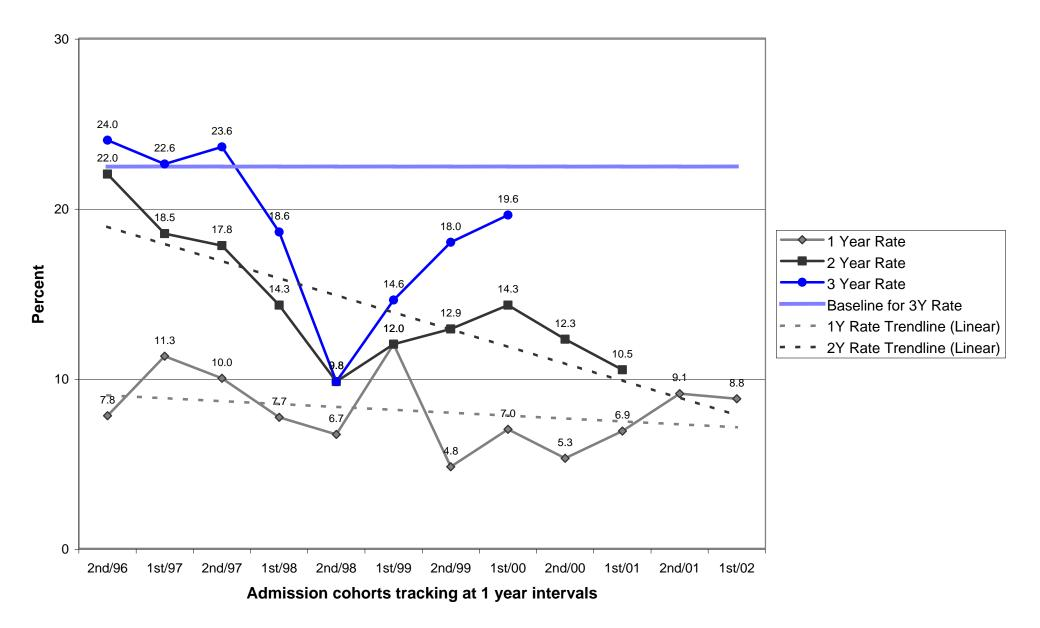
Probation: Recidivism is defined as the total percentage of an admission cohort that was *convicted of any felony* at *any time* within the specified number of months after beginning probation. New convictions within 60 days of the original sentence are not counted, as they are assumed to be due to later court hearings for crimes committed prior or current to the subject probation.

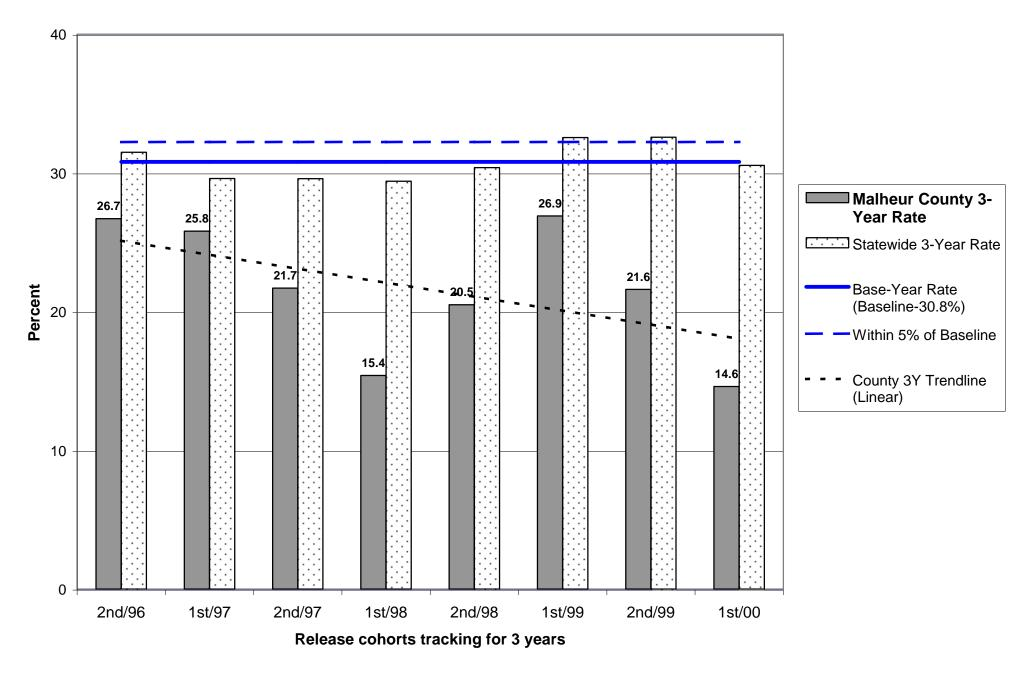
An admission cohort is defined as comprising all individuals who were sentenced for the first time to *felony* probation during the same six month period. Some offenders have been sentenced to probation more than once. Each new probation admission is considered a separate case.

A county's admission cohorts are defined as offenders under the county's supervision at the end of the specified number of months following admission to probation, plus offenders who committed new felonies within that period.

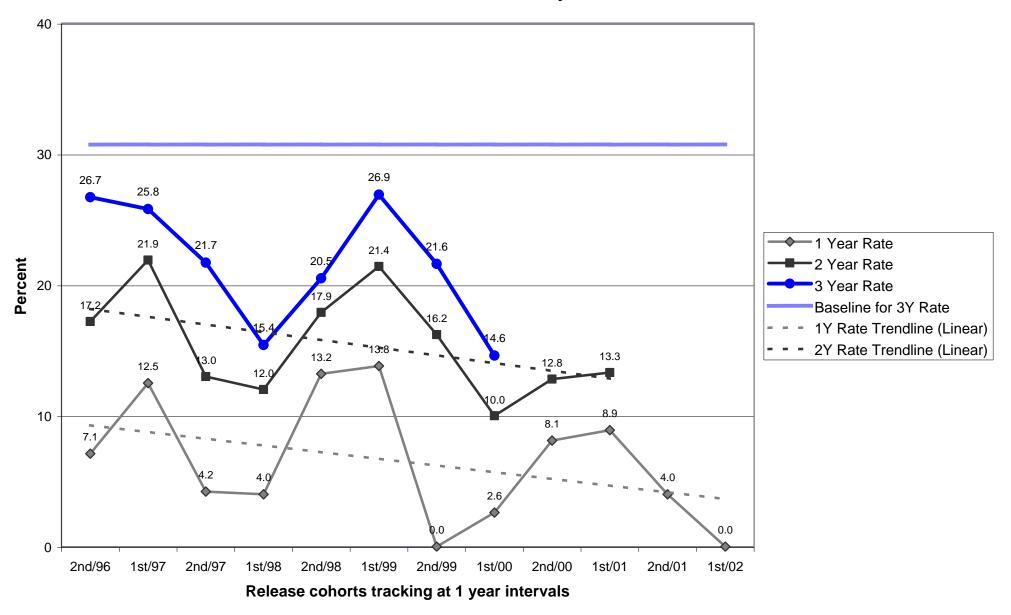


Malheur County





Malheur County



Marion

PAROLE/PPS

Cumulative Percent Convicted of Any Felony After First Release to Parole/PPS

	Percent convicted in months		
Cohort	12	24	36
2nd/94	12.5	16.8	21.5
1st/95	13.5	23.8	32.0
2nd/95	15.6	25.0	31.0
1st/96	14.1	22.2	29.6
2nd/96	8.7	20.7	26.3
1st/97	15.4	23.9	27.7
2nd/97	9.4	23.7	29.8
1st/98	10.2	22.6	29.1
2nd/98	11.6	21.3	29.2
1st/99	14.8	29.3	36.4
2nd/99	15.2	32.0	38.5
1st/00	13.8	26.4	35.4
2nd/00	18.8	28.9	
1st/01	16.6	28.7	
2nd/01	12.8		
1st/02	15.7		

PROBATION

Cumulative Percent Convicted of Any Felony After First Sentence to Felony Probation

Percent convicted in months			
12	24	36	
13.4	20.7	23.5	
14.8	22.3	25.6	
12.6	21.5	27.5	
10.8	18.6	22.9	
10.5	18.6	22.9	
11.6	17.3	22.9	
14.2	23.5	29.6	
11.3	21.9	28.9	
11.0	18.6	25.0	
12.5	23.1	28.1	
11.8	18.5	23.4	
12.5	23.2	29.6	
11.4	20.2		
9.5	19.7		
11.1			
11.3			

Note: Slight changes from previous reports may occur due to data updating/editing.

Parole:

Recidivism is defined as the total percentage of a release cohort that was convicted of any felony at any time within the specified number of months following release from prison.

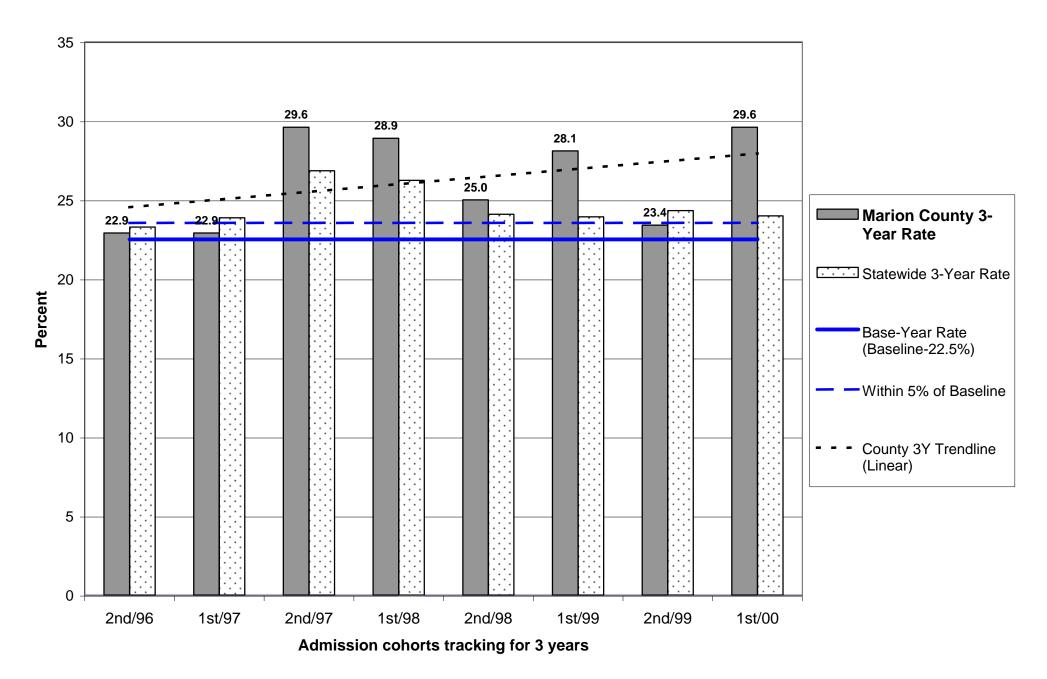
A release cohort is defined as comprising all individuals who were released to parole or PPS during a six month period. It excludes those released from prison following a revocation from parole/PPS. Inmates initially released on temporary or transitional leave are also included as of their parole or PPS date.

A county's release cohorts are defined as offenders under the county's supervision at the end of the specified number of months following release from incarceration, plus offenders who committed new felonies within that period.

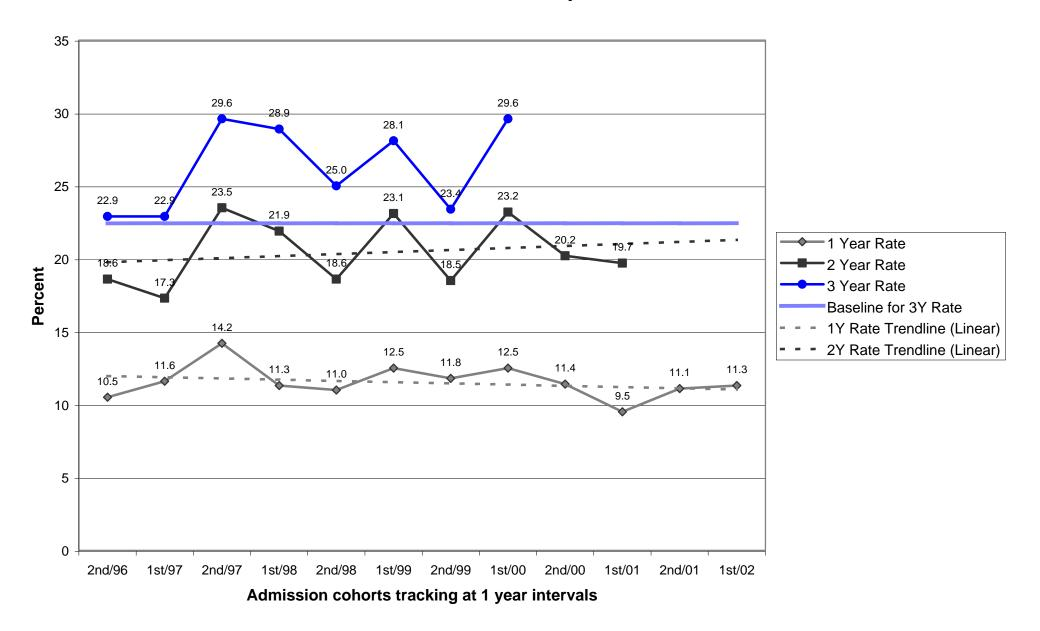
Probation: Recidivism is defined as the total percentage of an admission cohort that was convicted of any felony at any time within the specified number of months after beginning probation. New convictions within 60 days of the original sentence are not counted, as they are assumed to be due to later court hearings for crimes committed prior or current to the subject probation.

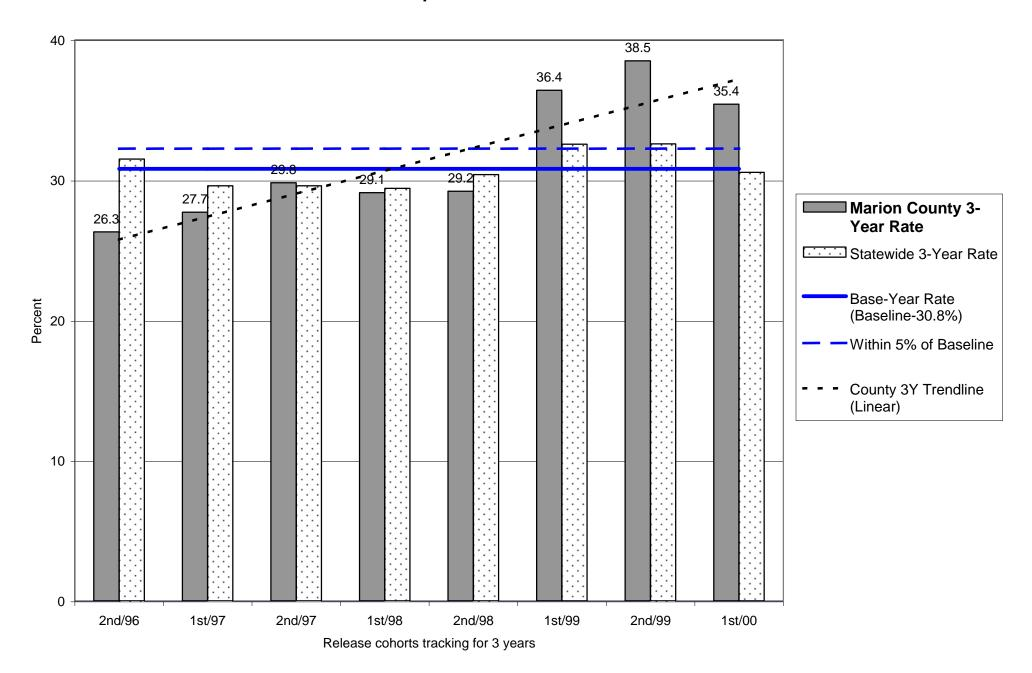
> An admission cohort is defined as comprising all individuals who were sentenced for the first time to felony probation during the same six month period. Some offenders have been sentenced to probation more than once. Each new probation admission is considered a separate case.

A county's admission cohorts are defined as offenders under the county's supervision at the end of the specified number of months following admission to probation, plus offenders who committed new felonies within that period.

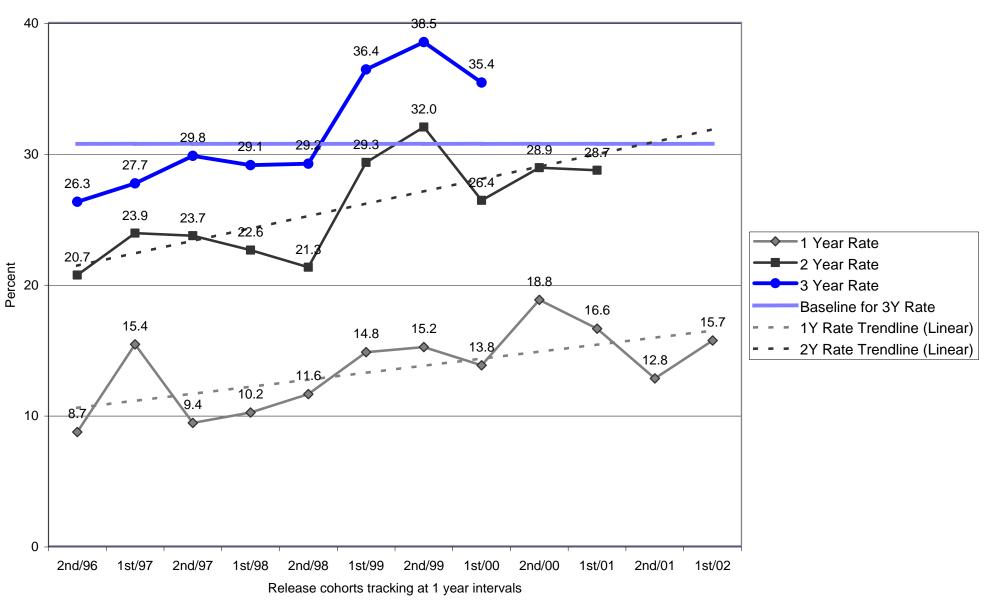


Marion County









Multnomah-Total

PAROLE/PPS

Cumulative Percent Convicted of Any Felony After First Release to Parole/PPS

	Percent convicted in months		
Cohort	12	24	36
2nd/94	19.4	30.4	38.1
1st/95	17.4	29.2	37.9
2nd/95	17.1	27.5	36.9
1st/96	14.4	26.7	36.1
2nd/96	12.5	24.0	32.1
1st/97	13.1	23.7	30.3
2nd/97	15.6	25.3	30.7
1st/98	15.3	25.9	31.1
2nd/98	16.3	24.2	30.0
1st/99	18.1	26.8	33.2
2nd/99	18.0	27.2	34.5
1st/00	13.4	25.2	30.9
2nd/00	15.4	25.5	
1st/01	15.5	21.8	
2nd/01	12.9		
1st/02	14.4	•	

PROBATION

Cumulative Percent Convicted of Any Felony After First Sentence to Felony Probation

Percent convicted in months			
12	24	36	
11.5	19.9	24.1	
13.1	21.6	27.9	
11.5	19.7	24.2	
11.1	18.5	24.2	
10.5	17.3	21.2	
11.1	19.3	23.2	
16.2	23.9	28.1	
15.3	22.6	27.4	
12.9	21.5	26.1	
15.0	23.0	28.1	
14.8	21.7	26.7	
12.5	20.6	24.8	
14.2	21.5		
12.3	19.6	-	
12.6			
12.2	_		

Note: Slight changes from previous reports may occur due to data updating/editing.

Parole:

Recidivism is defined as the total percentage of a release cohort that was convicted of any felony at any time within the specified number of months following release from prison.

A release cohort is defined as comprising all individuals who were released to parole or PPS during a six month period. It excludes those released from prison following a revocation from parole/PPS. Inmates initially released on temporary or transitional leave are also included as of their parole or PPS date.

A county's release cohorts are defined as offenders under the county's supervision at the end of the specified number of months following release from incarceration, plus offenders who committed new felonies within that period.

Probation: Recidivism is defined as the total percentage of an admission cohort that was convicted of any felony at any time within the specified number of months after beginning probation. New convictions within 60 days of the original sentence are not counted, as they are assumed to be due to later court hearings for crimes committed prior or current to the subject probation.

> An admission cohort is defined as comprising all individuals who were sentenced for the first time to felony probation during the same six month period. Some offenders have been sentenced to probation more than once. Each new probation admission is considered a separate case.

A county's admission cohorts are defined as offenders under the county's supervision at the end of the specified number of months following admission to probation, plus offenders who committed new felonies within that period.

MTCB

PAROLE/PPS

Cumulative Percent Convicted of Any Felony
After First Release to Parole/PPS

	Percent convicted in months		
Cohort	12	24	36
2nd/94	0.0	0.0	0.0
1st/95	0.0	0.0	5.6
2nd/95	0.0	0.0	0.0
1st/96	0.0	3.4	24.1
2nd/96	0.0	11.9	18.0
1st/97	4.3	17.9	27.9
2nd/97	6.3	21.2	25.0
1st/98	0.0	8.6	14.3
2nd/98	0.0	0.0	8.0
1st/99	3.7	2.6	12.8
2nd/99	0.0	11.5	13.7
1st/00	2.1	9.7	15.8
2nd/00	6.1	11.1	
1st/01	0.0	2.2	
2nd/01	0.0		
1st/02	2.2		

PROBATION

Cumulative Percent Convicted of Any Felony
After First Sentence to Felony Probation

Percent convicted in months			
12	24	36	
0.0	0.0	3.8	
0.0	2.4	4.3	
1.6	3.6	6.8	
3.0	6.0	9.5	
3.0	7.4	11.7	
7.6	13.3	16.2	
11.6	18.0	22.1	
10.1	15.9	19.6	
4.4	11.7	15.2	
6.0	11.8	17.2	
11.5	17.9	20.9	
9.7	17.8	20.3	
10.9	14.6		
10.1	12.5		
6.5			
6.7			

Note: Slight changes from previous reports may occur due to data updating/editing.

Parole: Recidivism is defined as the total percentage of a release cohort that was *convicted of any felony* at *any time* within the specified number of months following release from prison.

A release cohort is defined as comprising all individuals who were released to parole or PPS during a six month period. It excludes those released from prison following a revocation from parole/PPS. Inmates initially released on temporary or transitional leave are also included as of their parole or PPS date.

A county's release cohorts are defined as offenders under the county's supervision at the end of the specified number of months following release from incarceration, plus offenders who committed new felonies within that period.

Probation: Recidivism is defined as the total percentage of an admission cohort that was *convicted of any felony* at *any time* within the specified number of months after beginning probation. New convictions within 60 days of the original sentence are not counted, as they are assumed to be due to later court hearings for crimes committed prior or current to the subject probation.

An admission cohort is defined as comprising all individuals who were sentenced for the first time to *felony* probation during the same six month period. Some offenders have been sentenced to probation more than once. Each new probation admission is considered a separate case.

A county's admission cohorts are defined as offenders under the county's supervision at the end of the specified number of months following admission to probation, plus offenders who committed new felonies within that period.

MTCE

PAROLE/PPS

Cumulative Percent Convicted of Any Felony After First Release to Parole/PPS

	Percent convicted in months		
Cohort	12	24	36
2nd/94	14.5	25.4	33.8
1st/95	15.8	29.5	33.8
2nd/95	9.6	15.9	31.8
1st/96	9.5	22.8	31.3
2nd/96	8.3	19.6	29.0
1st/97	14.6	23.6	34.7
2nd/97	15.6	24.4	26.7
1st/98	14.6	26.7	30.2
2nd/98	18.5	28.3	40.0
1st/99	9.8	19.4	25.8
2nd/99	19.1	26.4	36.1
1st/00	15.8	25.5	33.6
2nd/00	15.7	27.0	
1st/01	14.3	18.0	
2nd/01	13.0		
1st/02	13.5	•	

PROBATION

Cumulative Percent Convicted of Any Felony After First Sentence to Felony Probation

Percent convicted in months			
12	24	36	
15.0	25.6	26.9	
12.8	19.3	25.2	
8.5	19.5	21.3	
11.3	25.0	28.9	
18.7	27.7	27.7	
14.1	26.8	34.0	
18.2	21.3	21.7	
9.2	19.2	29.4	
17.2	23.7	28.0	
25.8	36.4	41.0	
15.8	21.3	32.8	
14.5	23.3	29.5	
15.6	20.4		
16.4	24.5		
20.9			
17.9			

Note: Slight changes from previous reports may occur due to data updating/editing.

Parole:

Recidivism is defined as the total percentage of a release cohort that was convicted of any felony at any time within the specified number of months following release from prison.

A release cohort is defined as comprising all individuals who were released to parole or PPS during a six month period. It excludes those released from prison following a revocation from parole/PPS. Inmates initially released on temporary or transitional leave are also included as of their parole or PPS date.

A county's release cohorts are defined as offenders under the county's supervision at the end of the specified number of months following release from incarceration, plus offenders who committed new felonies within that period.

Probation: Recidivism is defined as the total percentage of an admission cohort that was convicted of any felony at any time within the specified number of months after beginning probation. New convictions within 60 days of the original sentence are not counted, as they are assumed to be due to later court hearings for crimes committed prior or current to the subject probation.

> An admission cohort is defined as comprising all individuals who were sentenced for the first time to felony probation during the same six month period. Some offenders have been sentenced to probation more than once. Each new probation admission is considered a separate case.

A county's admission cohorts are defined as offenders under the county's supervision at the end of the specified number of months following admission to probation, plus offenders who committed new felonies within that period.

MTEA

PAROLE/PPS

Cumulative Percent Convicted of Any Felony After First Release to Parole/PPS

	Percent convicted in months		
Cohort	12	24	36
2nd/94	8.0	21.2	25.9
1st/95	8.3	11.4	20.9
2nd/95	28.3	43.5	53.3
1st/96	12.7	27.7	35.4
2nd/96	11.1	23.6	30.8
1st/97	19.2	26.5	34.0
2nd/97	13.0	26.8	40.7
1st/98	13.5	22.0	31.3
2nd/98	14.1	18.8	23.0
1st/99	13.9	23.8	32.8
2nd/99	15.5	23.5	32.9
1st/00	16.2	31.6	34.3
2nd/00	12.3	23.0	
1st/01	12.3	20.0	
2nd/01	9.4		
1st/02	12.3	•	

PROBATION

Cumulative Percent Convicted of Any Felony After First Sentence to Felony Probation

Percent convicted in months			
12	24	36	
10.0	15.1	25.8	
10.5	18.2	24.5	
10.3	26.1	28.3	
11.8	19.3	22.9	
14.3	15.9	18.4	
20.3	27.6	36.2	
5.9	10.0	21.4	
12.5	18.2	24.2	
13.3	20.6	26.0	
14.1	25.6	29.0	
13.1	23.1	25.0	
12.4	21.2	27.4	
10.3	21.3		
9.2	27.1		
15.5			
10.6		<u>. </u>	

Note: Slight changes from previous reports may occur due to data updating/editing.

Parole:

Recidivism is defined as the total percentage of a release cohort that was convicted of any felony at any time within the specified number of months following release from prison.

A release cohort is defined as comprising all individuals who were released to parole or PPS during a six month period. It excludes those released from prison following a revocation from parole/PPS. Inmates initially released on temporary or transitional leave are also included as of their parole or PPS date.

A county's release cohorts are defined as offenders under the county's supervision at the end of the specified number of months following release from incarceration, plus offenders who committed new felonies within that period.

Probation: Recidivism is defined as the total percentage of an admission cohort that was convicted of any felony at any time within the specified number of months after beginning probation. New convictions within 60 days of the original sentence are not counted, as they are assumed to be due to later court hearings for crimes committed prior or current to the subject probation.

> An admission cohort is defined as comprising all individuals who were sentenced for the first time to felony probation during the same six month period. Some offenders have been sentenced to probation more than once. Each new probation admission is considered a separate case.

A county's admission cohorts are defined as offenders under the county's supervision at the end of the specified number of months following admission to probation, plus offenders who committed new felonies within that period.

MTGR

PAROLE/PPS

Cumulative Percent Convicted of Any Felony After First Release to Parole/PPS

	Percent convicted in months		
Cohort	12	24	36
2nd/94	22.6	34.5	37.5
1st/95	10.7	21.4	21.9
2nd/95	11.1	10.5	14.6
1st/96	6.7	14.0	18.1
2nd/96	4.5	6.8	9.6
1st/97	4.3	9.9	12.4
2nd/97	8.1	16.2	20.9
1st/98	5.7	7.1	10.7
2nd/98	5.9	10.1	13.7
1st/99	7.4	12.5	16.4
2nd/99	8.8	12.5	20.7
1st/00	8.4	19.6	22.4
2nd/00	8.3	15.1	
1st/01	7.8	10.1	
2nd/01	6.2		
1st/02	10.7	·	

PROBATION

Cumulative Percent Convicted of Any Felony After First Sentence to Felony Probation

Percent convicted in months			
12	24	36	
13.9	23.2	26.3	
15.5	31.3	34.4	
22.0	23.4	27.8	
13.4	13.8	20.3	
3.8	9.4	10.6	
4.0	9.3	10.1	
8.4	11.8	14.3	
5.5	8.0	9.8	
6.7	8.2	10.9	
8.3	15.2	16.1	
7.6	12.1	15.9	
1.9	8.7	9.3	
8.0	12.9		
7.7	15.6		
5.1			
3.6			

Note: Slight changes from previous reports may occur due to data updating/editing.

Parole:

Recidivism is defined as the total percentage of a release cohort that was convicted of any felony at any time within the specified number of months following release from prison.

A release cohort is defined as comprising all individuals who were released to parole or PPS during a six month period. It excludes those released from prison following a revocation from parole/PPS. Inmates initially released on temporary or transitional leave are also included as of their parole or PPS date.

A county's release cohorts are defined as offenders under the county's supervision at the end of the specified number of months following release from incarceration, plus offenders who committed new felonies within that period.

Probation: Recidivism is defined as the total percentage of an admission cohort that was convicted of any felony at any time within the specified number of months after beginning probation. New convictions within 60 days of the original sentence are not counted, as they are assumed to be due to later court hearings for crimes committed prior or current to the subject probation.

> An admission cohort is defined as comprising all individuals who were sentenced for the first time to felony probation during the same six month period. Some offenders have been sentenced to probation more than once. Each new probation admission is considered a separate case.

A county's admission cohorts are defined as offenders under the county's supervision at the end of the specified number of months following admission to probation, plus offenders who committed new felonies within that period.

MTNO

PAROLE/PPS

Cumulative Percent Convicted of Any Felony After First Release to Parole/PPS

	Percent convicted in months		
Cohort	12	24	36
2nd/94	22.9	36.6	44.9
1st/95	17.6	31.5	39.4
2nd/95	18.7	30.8	41.0
1st/96	8.8	21.8	33.8
2nd/96	18.0	35.9	42.5
1st/97	15.0	27.8	37.2
2nd/97	17.7	28.4	32.2
1st/98	13.5	30.7	37.8
2nd/98	13.9	23.7	31.0
1st/99	20.3	34.4	38.6
2nd/99	19.9	28.5	34.4
1st/00	10.1	21.4	30.0
2nd/00	11.5	22.3	
1st/01	12.7	19.2	
2nd/01	10.8		
1st/02	10.1	•	

PROBATION

Cumulative Percent Convicted of Any Felony After First Sentence to Felony Probation

Percent convicted in months			
12	24	36	
15.1	25.0	28.6	
23.4	37.8	48.5	
19.6	29.1	35.3	
12.6	26.6	35.3	
20.8	32.3	35.6	
24.2	31.3	34.2	
22.6	30.6	32.9	
20.5	32.2	37.0	
20.8	30.5	35.1	
11.0	19.1	27.4	
12.7	17.0	26.5	
10.7	16.8	23.3	
18.9	26.3		
14.5	21.0		
14.9			
9.4			

Note: Slight changes from previous reports may occur due to data updating/editing.

Parole:

Recidivism is defined as the total percentage of a release cohort that was convicted of any felony at any time within the specified number of months following release from prison.

A release cohort is defined as comprising all individuals who were released to parole or PPS during a six month period. It excludes those released from prison following a revocation from parole/PPS. Inmates initially released on temporary or transitional leave are also included as of their parole or PPS date.

A county's release cohorts are defined as offenders under the county's supervision at the end of the specified number of months following release from incarceration, plus offenders who committed new felonies within that period.

Probation: Recidivism is defined as the total percentage of an admission cohort that was convicted of any felony at any time within the specified number of months after beginning probation. New convictions within 60 days of the original sentence are not counted, as they are assumed to be due to later court hearings for crimes committed prior or current to the subject probation.

> An admission cohort is defined as comprising all individuals who were sentenced for the first time to felony probation during the same six month period. Some offenders have been sentenced to probation more than once. Each new probation admission is considered a separate case.

A county's admission cohorts are defined as offenders under the county's supervision at the end of the specified number of months following admission to probation, plus offenders who committed new felonies within that period.

MTPN

PAROLE/PPS

Cumulative Percent Convicted of Any Felony After First Release to Parole/PPS

	Percent convicted in months		
Cohort	12	24	36
2nd/94	0.0	0.0	0.0
1st/95	0.0	9.1	13.3
2nd/95	6.7	16.0	34.6
1st/96	14.6	18.4	30.4
2nd/96	10.4	22.6	40.7
1st/97	8.7	33.3	39.1
2nd/97	12.0	25.0	34.6
1st/98	30.4	51.1	55.8
2nd/98	17.5	36.8	39.5
1st/99	20.8	30.6	38.0
2nd/99	13.8	33.3	34.5
1st/00	15.4	34.3	42.9
2nd/00	20.4	26.7	
1st/01	10.8	22.2	
2nd/01	23.1		
1st/02	14.8		

PROBATION

Cumulative Percent Convicted of Any Felony After First Sentence to Felony Probation

Percent convicted in months			
12	24	36	
0.0	0.0	5.3	
0.0	11.1	16.2	
1.9	8.3	17.5	
9.6	20.0	32.3	
11.4	28.6	32.6	
14.3	25.7	30.0	
17.4	47.8	50.0	
10.0	29.6	36.0	
6.7	18.4	35.0	
20.7	25.0	28.2	
26.5	30.0	32.4	
24.4	28.9	33.3	
29.7	43.6		
14.6	22.6		
16.7			
12.5			

Note: Slight changes from previous reports may occur due to data updating/editing.

Parole:

Recidivism is defined as the total percentage of a release cohort that was convicted of any felony at any time within the specified number of months following release from prison.

A release cohort is defined as comprising all individuals who were released to parole or PPS during a six month period. It excludes those released from prison following a revocation from parole/PPS. Inmates initially released on temporary or transitional leave are also included as of their parole or PPS date.

A county's release cohorts are defined as offenders under the county's supervision at the end of the specified number of months following release from incarceration, plus offenders who committed new felonies within that period.

Probation: Recidivism is defined as the total percentage of an admission cohort that was convicted of any felony at any time within the specified number of months after beginning probation. New convictions within 60 days of the original sentence are not counted, as they are assumed to be due to later court hearings for crimes committed prior or current to the subject probation.

> An admission cohort is defined as comprising all individuals who were sentenced for the first time to felony probation during the same six month period. Some offenders have been sentenced to probation more than once. Each new probation admission is considered a separate case.

A county's admission cohorts are defined as offenders under the county's supervision at the end of the specified number of months following admission to probation, plus offenders who committed new felonies within that period.

MTSW

PAROLE/PPS

Cumulative Percent Convicted of Any Felony
After First Release to Parole/PPS

	Percent convicted in months		
Cohort	12	24	36
2nd/94	20.3	28.6	39.1
1st/95	16.3	24.3	39.5
2nd/95	18.8	30.0	41.5
1st/96	17.4	39.2	48.0
2nd/96	16.1	31.9	43.5
1st/97	17.7	29.0	32.8
2nd/97	31.7	36.7	36.5
1st/98	14.1	24.0	28.6
2nd/98	26.1	35.7	39.6
1st/99	21.2	27.8	37.4
2nd/99	15.8	29.6	40.2
1st/00	9.0	21.3	26.2
2nd/00	18.4	32.7	
1st/01	21.4	32.4	
2nd/01	20.5		
1st/02	11.7		

PROBATION

Cumulative Percent Convicted of Any Felony
After First Sentence to Felony Probation

Percent convicted in months			
12	24	36	
8.9	17.0	21.2	
9.6	20.7	26.4	
13.4	30.5	34.0	
21.2	38.2	47.4	
20.9	36.3	42.0	
26.7	32.7	42.3	
28.4	39.4	38.0	
17.7	28.4	31.0	
15.0	28.7	33.6	
41.7	44.0	43.8	
28.2	32.4	47.8	
19.7	25.8	33.8	
19.1	28.2		
14.3	27.8		
16.7			
16.3			

Note: Slight changes from previous reports may occur due to data updating/editing.

Parole: Recidivism is defined as the total percentage of a release cohort that was *convicted of any felony* at *any time* within the specified number of months following release from prison.

A release cohort is defined as comprising all individuals who were released to parole or PPS during a six month period. It excludes those released from prison following a revocation from parole/PPS. Inmates initially released on temporary or transitional leave are also included as of their parole or PPS date.

A county's release cohorts are defined as offenders under the county's supervision at the end of the specified number of months following release from incarceration, plus offenders who committed new felonies within that period.

Probation: Recidivism is defined as the total percentage of an admission cohort that was *convicted of any felony* at *any time* within the specified number of months after beginning probation. New convictions within 60 days of the original sentence are not counted, as they are assumed to be due to later court hearings for crimes committed prior or current to the subject probation.

An admission cohort is defined as comprising all individuals who were sentenced for the first time to *felony* probation during the same six month period. Some offenders have been sentenced to probation more than once. Each new probation admission is considered a separate case.

A county's admission cohorts are defined as offenders under the county's supervision at the end of the specified number of months following admission to probation, plus offenders who committed new felonies within that period.

Multnomah-Other

PAROLE/PPS

Cumulative Percent Convicted of Any Felony
After First Release to Parole/PPS

	Percent convicted in months		
Cohort	12	24	36
2nd/94	21.2	33.3	51.7
1st/95	26.0	50.6	70.8
2nd/95	17.6	42.7	49.4
1st/96	28.7	54.2	65.2
2nd/96	42.1	54.3	61.5
1st/97	55.6	65.6	61.5
2nd/97	31.6	41.5	53.5
1st/98	44.2	64.6	68.6
2nd/98	37.5	49.3	55.4
1st/99	51.3	60.7	64.7
2nd/99	49.3	58.0	62.8
1st/00	36.8	47.5	55.0
2nd/00	34.3	44.9	
1st/01	31.9	48.1	
2nd/01	22.0		
1st/02	33.7		

PROBATION

Cumulative Percent Convicted of Any Felony
After First Sentence to Felony Probation

Percent conv		
12	24	36
10.5	23.7	32.6
11.3	24.3	34.3
13.1	26.5	33.9
17.5	32.2	37.9
22.2	32.8	41.3
24.5	43.3	51.4
30.2	42.7	50.4
27.8	38.1	45.5
23.3	39.3	44.1
25.3	38.5	45.1
20.9	31.9	35.8
18.0	27.2	34.0
17.5	30.0	
14.3	26.9	
17.4		
22.5	_	

Note: Slight changes from previous reports may occur due to data updating/editing.

Parole: Recidivism is defined as the total percentage of a release cohort that was *convicted of any felony* at *any time* within the specified number of months following release from prison.

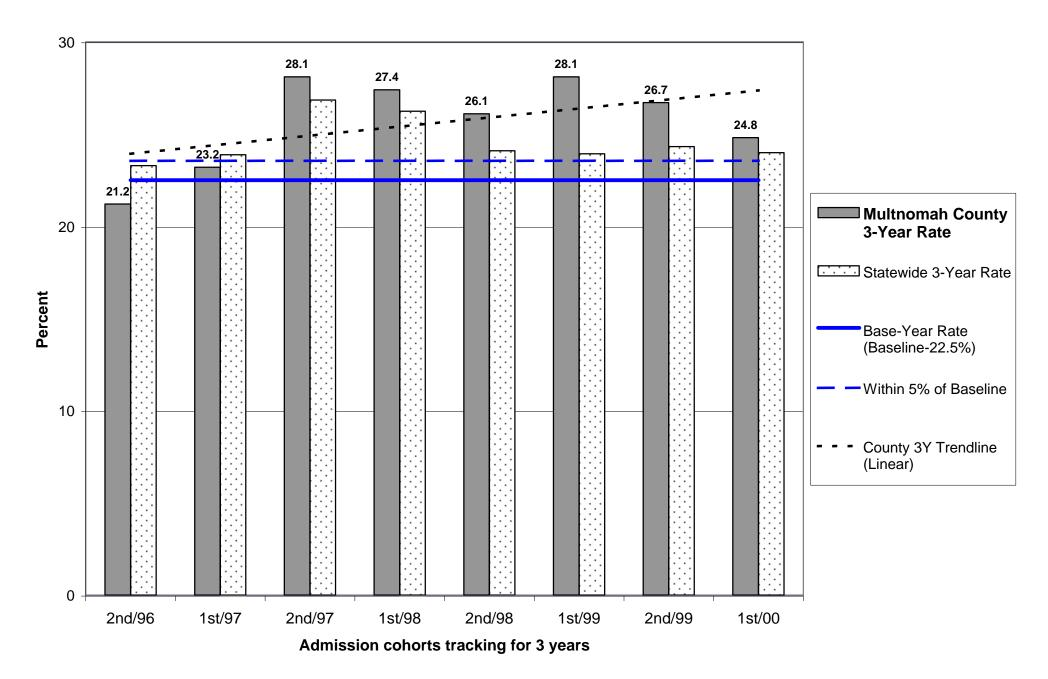
A release cohort is defined as comprising all individuals who were released to parole or PPS during a six month period. It excludes those released from prison following a revocation from parole/PPS. Inmates initially released on temporary or transitional leave are also included as of their parole or PPS date.

A county's release cohorts are defined as offenders under the county's supervision at the end of the specified number of months following release from incarceration, plus offenders who committed new felonies within that period.

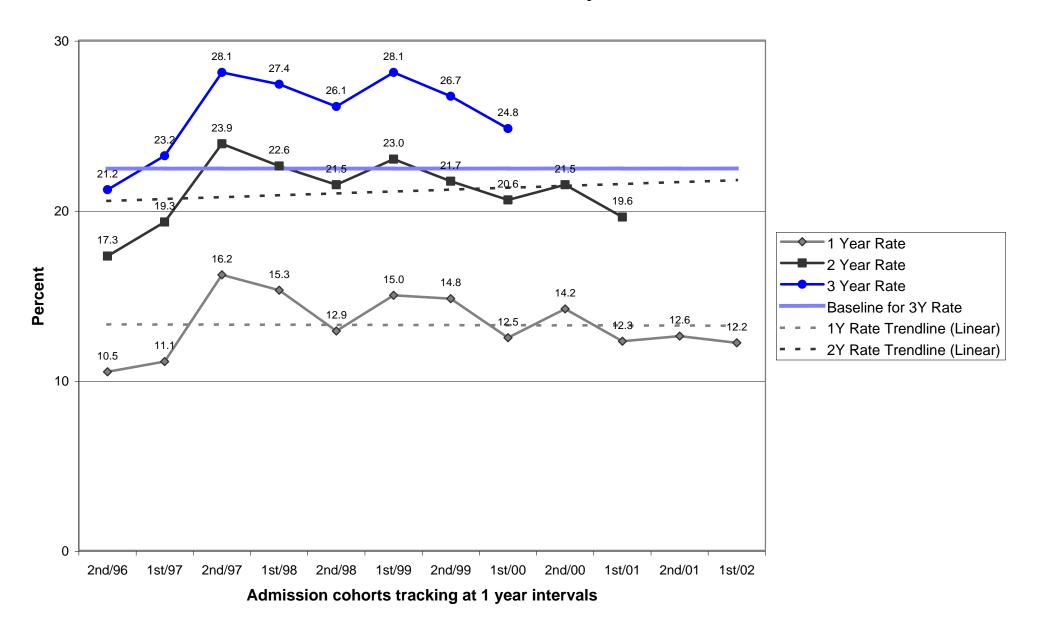
Probation: Recidivism is defined as the total percentage of an admission cohort that was *convicted of any felony* at *any time* within the specified number of months after beginning probation. New convictions within 60 days of the original sentence are not counted, as they are assumed to be due to later court hearings for crimes committed prior or current to the subject probation.

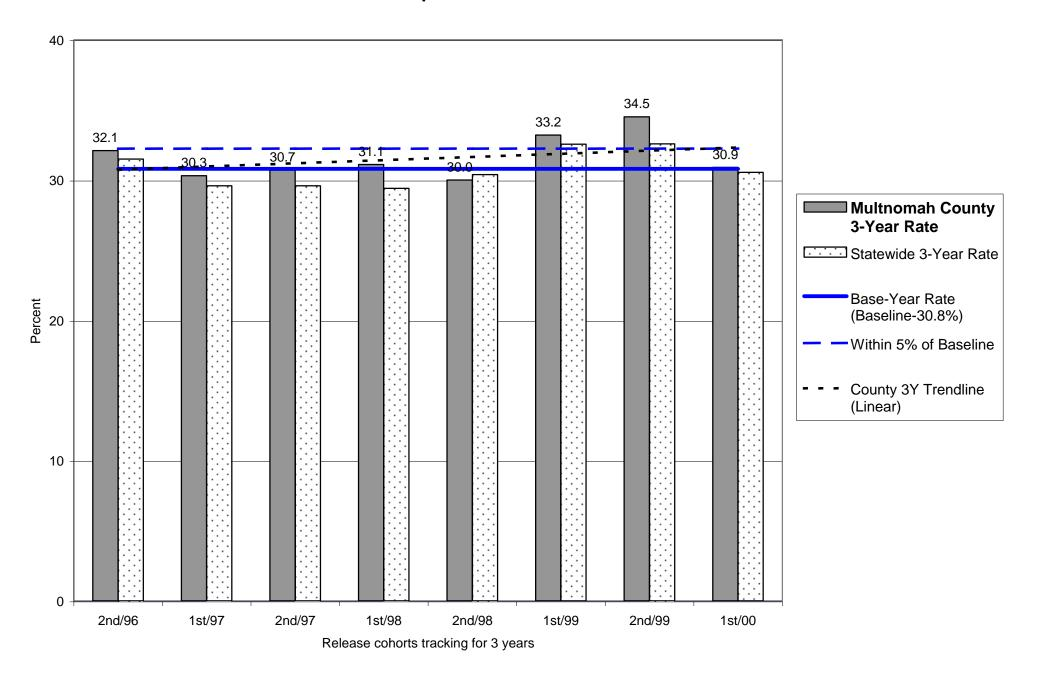
An admission cohort is defined as comprising all individuals who were sentenced for the first time to *felony* probation during the same six month period. Some offenders have been sentenced to probation more than once. Each new probation admission is considered a separate case.

A county's admission cohorts are defined as offenders under the county's supervision at the end of the specified number of months following admission to probation, plus offenders who committed new felonies within that period.

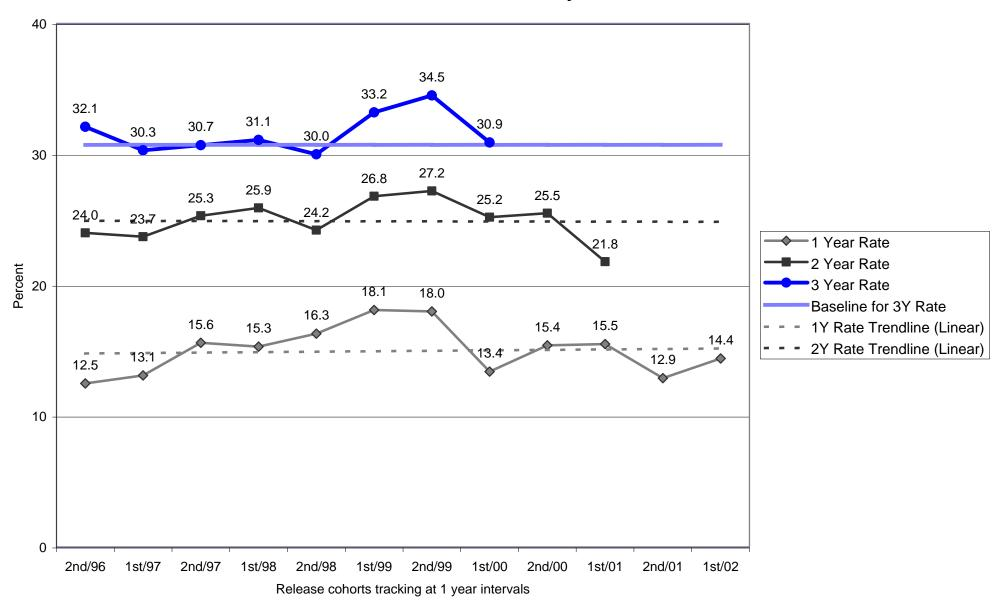


Multnomah County





Multnomah County



Polk

PAROLE/PPS

Cumulative Percent Convicted of Any Felony After First Release to Parole/PPS

	Percent convicted in months		
Cohort	12	24	36
2nd/94	0.0	0.0	9.1
1st/95	7.1	7.1	7.1
2nd/95	17.4	30.4	36.0
1st/96	0.0	15.0	20.0
2nd/96	17.9	33.3	37.0
1st/97	12.5	12.5	22.2
2nd/97	20.0	25.9	33.3
1st/98	7.4	7.4	18.5
2nd/98	16.7	30.4	30.4
1st/99	3.8	14.8	25.0
2nd/99	6.3	10.3	22.2
1st/00	3.7	8.0	15.4
2nd/00	19.4	26.7	
1st/01	14.6	20.5	
2nd/01	9.1		
1st/02	10.0	·	

PROBATION

Cumulative Percent Convicted of Any Felony After First Sentence to Felony Probation

Percent convicted in months		
12	24	36
13.6	20.6	30.4
13.2	17.9	20.3
3.4	12.3	17.9
19.7	32.8	43.4
11.7	24.1	30.2
10.3	30.5	34.5
7.0	20.8	28.9
8.9	13.2	19.2
12.1	16.4	18.2
5.8	9.3	13.5
11.9	17.0	18.2
15.4	19.2	24.0
9.0	13.4	
10.3	13.8	
20.0		
14.8		

Note: Slight changes from previous reports may occur due to data updating/editing.

Parole:

Recidivism is defined as the total percentage of a release cohort that was convicted of any felony at any time within the specified number of months following release from prison.

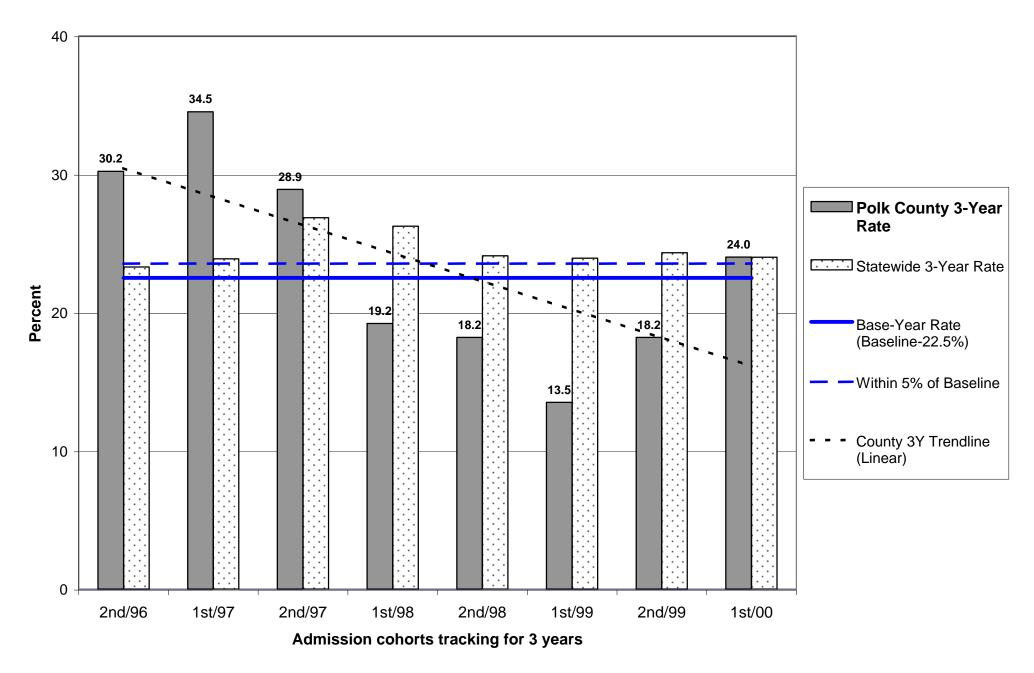
A release cohort is defined as comprising all individuals who were released to parole or PPS during a six month period. It excludes those released from prison following a revocation from parole/PPS. Inmates initially released on temporary or transitional leave are also included as of their parole or PPS date.

A county's release cohorts are defined as offenders under the county's supervision at the end of the specified number of months following release from incarceration, plus offenders who committed new felonies within that period.

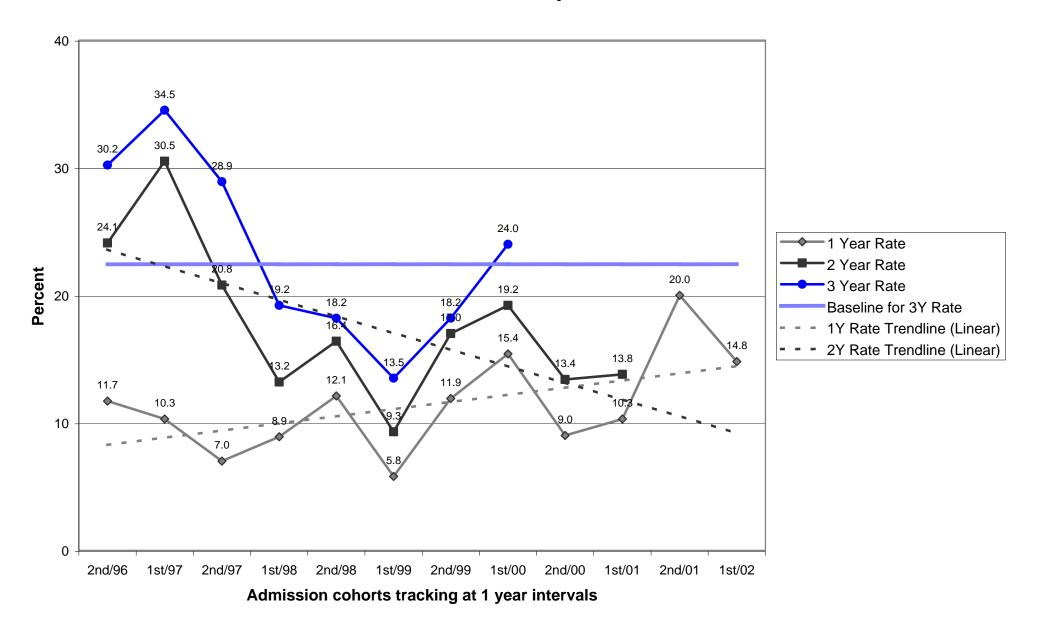
Probation: Recidivism is defined as the total percentage of an admission cohort that was convicted of any felony at any time within the specified number of months after beginning probation. New convictions within 60 days of the original sentence are not counted, as they are assumed to be due to later court hearings for crimes committed prior or current to the subject probation.

> An admission cohort is defined as comprising all individuals who were sentenced for the first time to felony probation during the same six month period. Some offenders have been sentenced to probation more than once. Each new probation admission is considered a separate case.

A county's admission cohorts are defined as offenders under the county's supervision at the end of the specified number of months following admission to probation, plus offenders who committed new felonies within that period.



Polk County



Tillamook

PAROLE/PPS

Cumulative Percent Convicted of Any Felony
After First Release to Parole/PPS

	Percent convicted in months		
Cohort	12	24	36
2nd/94	35.3	37.5	37.5
1st/95	0.0	11.1	11.1
2nd/95	0.0	10.0	26.3
1st/96	20.0	41.7	41.7
2nd/96	8.3	33.3	43.8
1st/97	11.8	11.8	11.1
2nd/97	0.0	15.4	14.3
1st/98	4.8	25.0	25.0
2nd/98	19.0	28.6	45.0
1st/99	17.4	29.2	33.3
2nd/99	12.5	17.4	31.8
1st/00	22.2	42.1	52.6
2nd/00	11.8	29.4	
1st/01	11.8	26.7	
2nd/01	4.5		
1st/02	0	•	

PROBATION

Cumulative Percent Convicted of Any Felony
After First Sentence to Felony Probation

Percent convicted in months		
12	24	36
3.3	29.6	42.3
27.3	38.1	38.1
21.7	36.0	43.5
6.3	12.5	20.6
3.3	23.3	27.6
9.1	17.4	26.1
13.0	20.0	30.8
14.3	31.6	40.0
6.9	16.0	16.7
9.1	15.6	15.6
8.6	10.8	12.1
5.6	12.8	15.8
7.3	7.5	
9.7	12.1	-
14.0		
0.0		

Note: Slight changes from previous reports may occur due to data updating/editing.

Parole: Recidivism is defined as the total percentage of a release cohort that was *convicted of any felony* at *any time* within the specified number of months following release from prison.

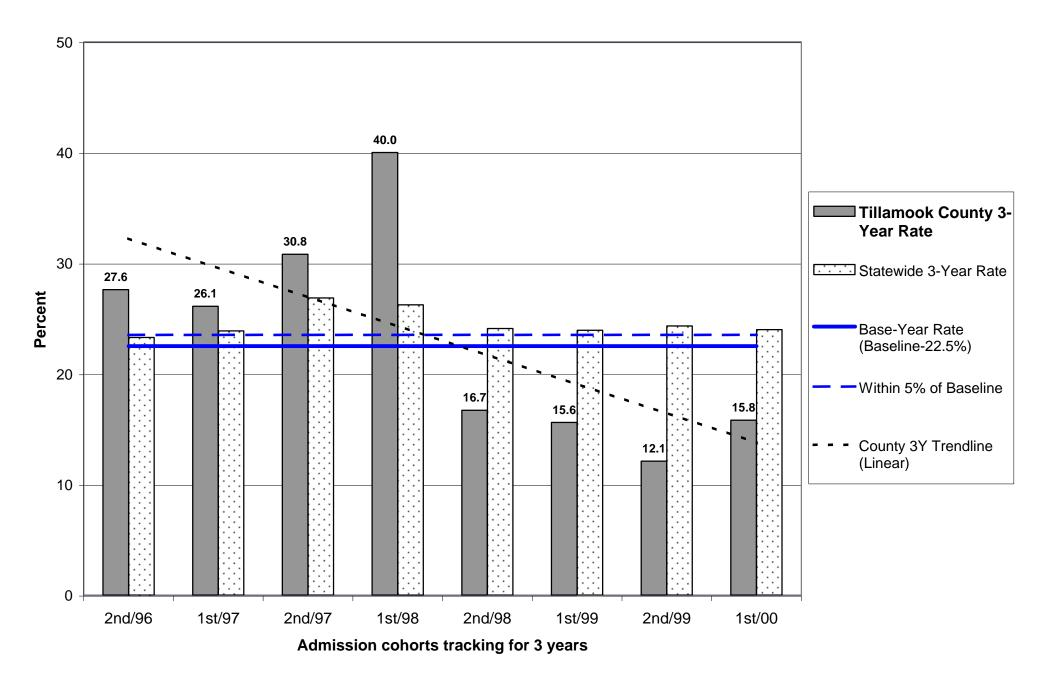
A release cohort is defined as comprising all individuals who were released to parole or PPS during a six month period. It excludes those released from prison following a revocation from parole/PPS. Inmates initially released on temporary or transitional leave are also included as of their parole or PPS date.

A county's release cohorts are defined as offenders under the county's supervision at the end of the specified number of months following release from incarceration, plus offenders who committed new felonies within that period.

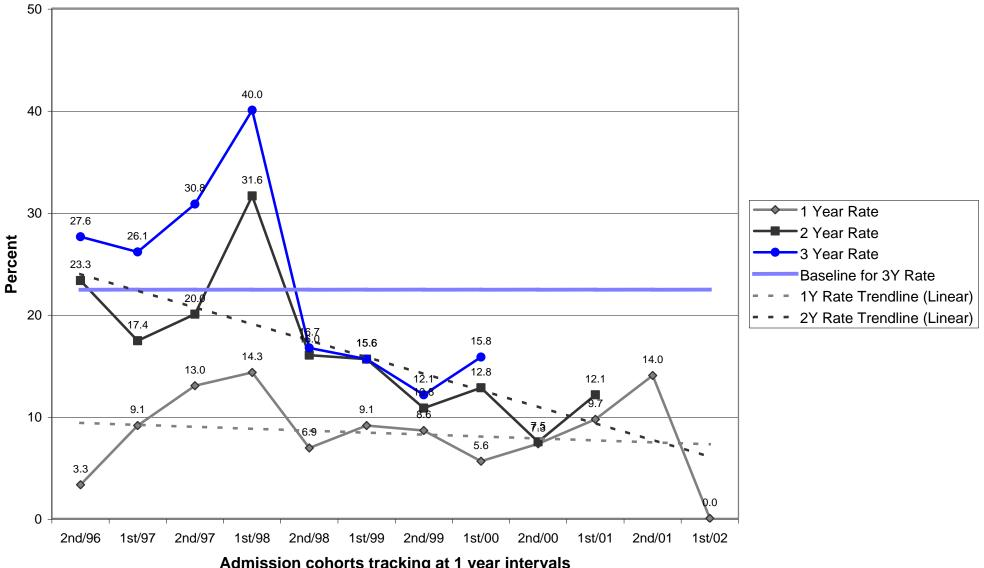
Probation: Recidivism is defined as the total percentage of an admission cohort that was *convicted of any felony* at *any time* within the specified number of months after beginning probation. New convictions within 60 days of the original sentence are not counted, as they are assumed to be due to later court hearings for crimes committed prior or current to the subject probation.

An admission cohort is defined as comprising all individuals who were sentenced for the first time to *felony* probation during the same six month period. Some offenders have been sentenced to probation more than once. Each new probation admission is considered a separate case.

A county's admission cohorts are defined as offenders under the county's supervision at the end of the specified number of months following admission to probation, plus offenders who committed new felonies within that period.



Tillamook County



Tri-county (Gilliam/Sherman/Wheeler)

PAROLE/PPS

Cumulative Percent Convicted of Any Felony After First Release to Parole/PPS

	Percent convicted in months		
Cohort	12	24	36
2nd/94	0.0	0.0	0.0
1st/95	0.0	0.0	0.0
2nd/95	0.0	0.0	0.0
1st/96	0.0	0.0	0.0
2nd/96	0.0	0.0	0.0
1st/97	0.0	0.0	100.0
2nd/97	0.0	0.0	0.0
1st/98	0.0	0.0	0.0
2nd/98	0.0	33.3	50.0
1st/99	25.0	20.0	20.0
2nd/99	0.0	0.0	0.0
1st/00	0.0	0.0	0.0
2nd/00	0.0	16.7	
1st/01	0.0	0.0	
2nd/01	25.0		
1st/02	0.0	•	

PROBATION

Cumulative Percent Convicted of Any Felony After First Sentence to Felony Probation

Percent conv	/icted in r	nonths
12	24	36
0.0	0.0	0.0
0.0	0.0	0.0
0.0	0.0	0.0
0.0	33.3	33.3
16.7	20.0	16.7
0.0	0.0	0.0
0.0	7.7	8.3
0.0	0.0	0.0
14.3	16.7	33.3
14.3	25.0	25.0
0.0	0.0	0.0
14.3	11.1	25.0
0.0	0.0	
14.3	16.7	
0.0		
12.5	<u> </u>	

Note: Slight changes from previous reports may occur due to data updating/editing.

Parole: Recidivism is defined as the total percentage of a release cohort that was convicted of any felony at any time within the specified number of months following release from prison.

> A release cohort is defined as comprising all individuals who were released to parole or PPS during a six month period. It excludes those released from prison following a revocation from parole/PPS. Inmates initially released on temporary or transitional leave are also included as of their parole or PPS date.

A county's release cohorts are defined as offenders under the county's supervision at the end of the specified number of months following release from incarceration, plus offenders who committed new felonies within that period.

Probation: Recidivism is defined as the total percentage of an admission cohort that was convicted of any felony at any time within the specified number of months after beginning probation. New convictions within 60 days of the original sentence are not counted, as they are assumed to be due to later court hearings for crimes committed prior or current to the subject probation.

> An admission cohort is defined as comprising all individuals who were sentenced for the first time to felony probation during the same six month period. Some offenders have been sentenced to probation more than once. Each new probation admission is considered a separate case.

A county's admission cohorts are defined as offenders under the county's supervision at the end of the specified number of months following admission to probation, plus offenders who committed new felonies within that period.

Umatilla

PAROLE/PPS

Cumulative Percent Convicted of Any Felony
After First Release to Parole/PPS

	Percent convicted in months		
Cohort	12	24	36
2nd/94	20.8	32.0	41.7
1st/95	17.9	30.0	37.9
2nd/95	10.8	22.2	29.7
1st/96	25.9	41.4	43.3
2nd/96	13.0	16.3	25.6
1st/97	28.2	37.8	42.1
2nd/97	12.1	30.3	40.6
1st/98	17.6	26.5	29.4
2nd/98	13.3	21.4	20.7
1st/99	12.8	17.1	29.3
2nd/99	8.5	17.0	23.9
1st/00	7.8	12.0	20.4
2nd/00	8.2	24.0	
1st/01	12.5	21.5	
2nd/01	11.5		
1st/02	5.9		<u> </u>

PROBATION

Cumulative Percent Convicted of Any Felony
After First Sentence to Felony Probation

Percent convicted in months			
12	24	36	
11.1	24.2	31.9	
15.9	21.5	27.8	
21.7	32.7	39.6	
18.4	31.5	33.0	
9.7	20.6	26.7	
14.9	21.7	27.3	
19.7	28.9	34.8	
23.1	35.8	41.1	
16.5	25.2	30.7	
16.3	21.6	24.2	
15.1	21.0	27.2	
7.1	18.4	23.9	
6.8	9.8		
16.2	23.0		
12.0			
13.3			

Note: Slight changes from previous reports may occur due to data updating/editing.

Parole: Recidivism is defined as the total percentage of a release cohort that was *convicted of any felony* at *any time* within the specified number of months following release from prison.

A release cohort is defined as comprising all individuals who were released to parole or PPS during a six month period. It excludes those released from prison following a revocation from parole/PPS. Inmates initially released on temporary or transitional leave are also included as of their parole or PPS date.

A county's release cohorts are defined as offenders under the county's supervision at the end of the specified number of months following release from incarceration, plus offenders who committed new felonies within that period.

Probation: Recidivism is defined as the total percentage of an admission cohort that was *convicted of any felony* at *any time* within the specified number of months after beginning probation. New convictions within 60 days of the original sentence are not counted, as they are assumed to be due to later court hearings for crimes committed prior or current to the subject probation.

An admission cohort is defined as comprising all individuals who were sentenced for the first time to *felony* probation during the same six month period. Some offenders have been sentenced to probation more than once. Each new probation admission is considered a separate case.

A county's admission cohorts are defined as offenders under the county's supervision at the end of the specified number of months following admission to probation, plus offenders who committed new felonies within that period.

DOC Research: 12/17/2003 Recidivism.xls

Morrow

PAROLE/PPS

Cumulative Percent Convicted of Any Felony
After First Release to Parole/PPS

	Percent convicted in months		
Cohort	12	24	36
2nd/94	0.0	0.0	0.0
1st/95	0.0	0.0	0.0
2nd/95	0.0	0.0	33.3
1st/96	0.0	0.0	0.0
2nd/96	0.0	66.7	50.0
1st/97	0.0	50.0	50.0
2nd/97	0.0	0.0	0.0
1st/98	0.0	25.0	25.0
2nd/98	0.0	33.3	33.3
1st/99	0.0	0.0	0.0
2nd/99	0.0	0.0	0.0
1st/00	0.0	33.3	33.3
2nd/00	0.0	0.0	
1st/01	14.3	10.0	
2nd/01	12.5		
1st/02	0.0		

PROBATION

Cumulative Percent Convicted of Any Felony
After First Sentence to Felony Probation

Percent convicted in months			
12	24	36	
0.0	0.0	0.0	
0.0	0.0	33.3	
0.0	0.0	0.0	
0.0	20.0	18.2	
20.0	28.6	28.6	
11.1	8.3	9.1	
18.8	30.8	33.3	
0.0	0.0	0.0	
25.0	42.9	50.0	
6.3	13.3	25.0	
12.5	12.5	12.5	
17.6	21.4	20.0	
6.7	12.5		
0.0	8.3	•	
7.7			
50.0			

Note: Slight changes from previous reports may occur due to data updating/editing.

Parole: Recidivism is defined as the total percentage of a release cohort that was *convicted of any felony* at *any time* within the specified number of months following release from prison.

A release cohort is defined as comprising all individuals who were released to parole or PPS during a six month period. It excludes those released from prison following a revocation from parole/PPS. Inmates initially released on temporary or transitional leave are also included as of their parole or PPS date.

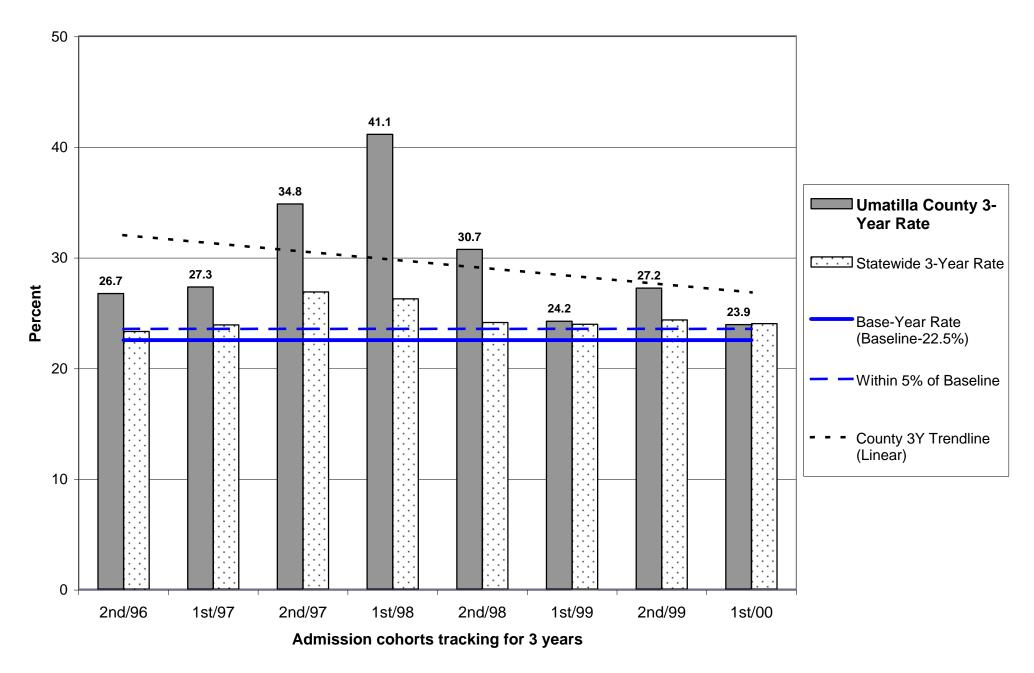
A county's release cohorts are defined as offenders under the county's supervision at the end of the specified number of months following release from incarceration, plus offenders who committed new felonies within that period.

Probation: Recidivism is defined as the total percentage of an admission cohort that was *convicted of any felony* at *any time* within the specified number of months after beginning probation. New convictions within 60 days of the original sentence are not counted, as they are assumed to be due to later court hearings for crimes committed prior or current to the subject probation.

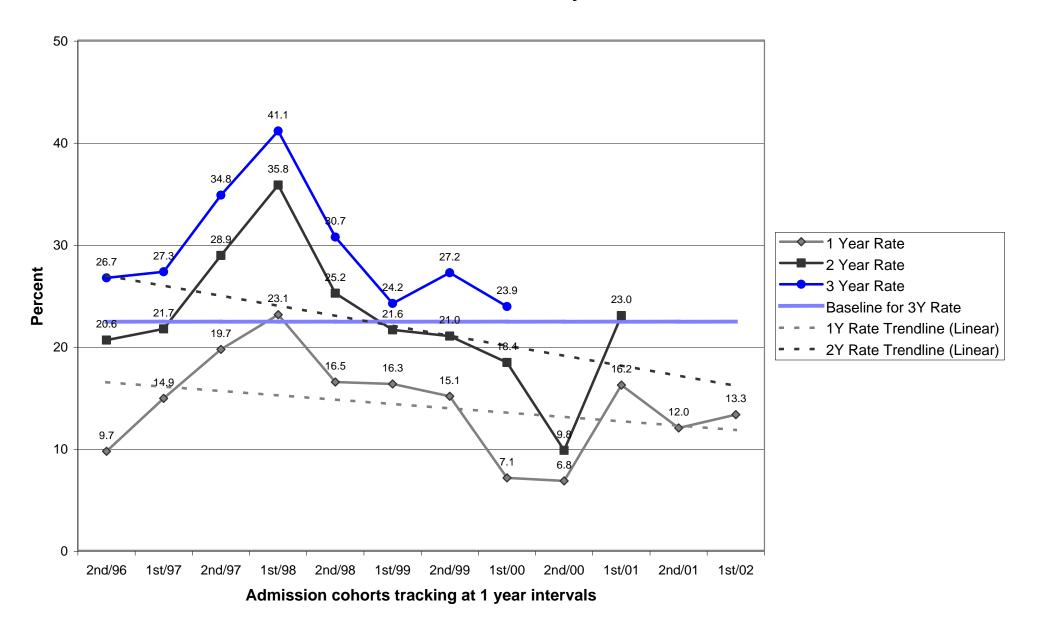
An admission cohort is defined as comprising all individuals who were sentenced for the first time to *felony* probation during the same six month period. Some offenders have been sentenced to probation more than once. Each new probation admission is considered a separate case.

A county's admission cohorts are defined as offenders under the county's supervision at the end of the specified number of months following admission to probation, plus offenders who committed new felonies within that period.

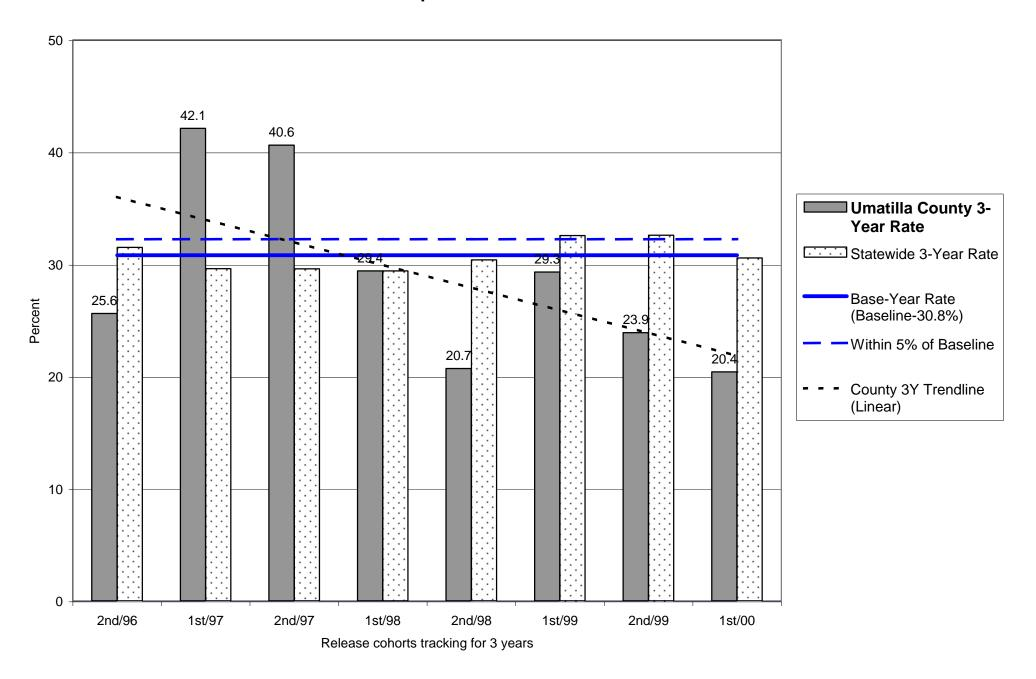
DOC Research: 12/17/2003 Recidivism.xls



Umatilla County

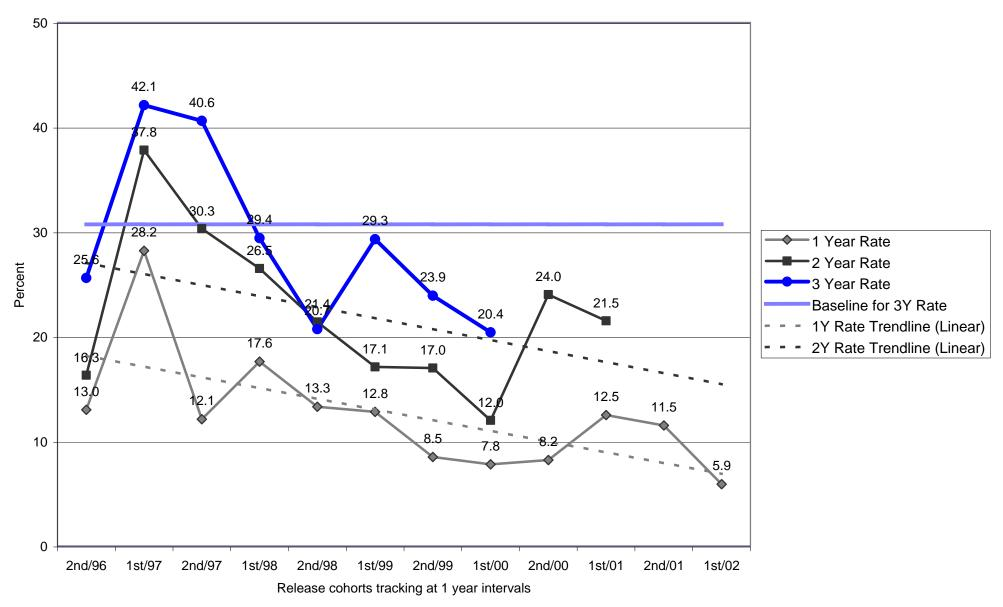


Parole/Post-Prison Supervision Recidivism Rates - 1st Half 2003



Parole/Post-Prison Supervision Recidivism Rates - 1st Half 2003

Umatilla County



Union

PAROLE/PPS

Cumulative Percent Convicted of Any Felony After First Release to Parole/PPS

	Percent convicted in months		
Cohort	12	24	36
2nd/94	0.0	25.0	25.0
1st/95	0.0	40.0	40.0
2nd/95	36.8	52.6	55.0
1st/96	0.0	66.7	40.0
2nd/96	22.2	37.5	44.4
1st/97	50.0	50.0	50.0
2nd/97	40.0	50.0	50.0
1st/98	0.0	0.0	10.0
2nd/98	27.3	36.4	50.0
1st/99	9.5	42.9	57.1
2nd/99	11.8	17.6	23.5
1st/00	0.0	7.7	16.7
2nd/00	18.2	27.3	
1st/01	13.6	20.0	
2nd/01	0.0		
1st/02	13.3	•	

PROBATION

Cumulative Percent Convicted of Any Felony After First Sentence to Felony Probation

Percent convicted in months			
12	24	36	
3.4	7.1	17.2	
17.5	27.0	34.2	
16.2	35.3	45.7	
13.5	18.2	26.5	
7.7	26.3	34.2	
17.0	26.1	33.3	
12.5	22.7	28.6	
21.6	27.0	33.3	
17.2	31.0	29.0	
15.0	28.9	30.8	
7.9	26.3	28.9	
20.0	22.6	25.8	
17.6	26.5		
17.1	21.9	•	
14.3			
14.3	•	•	

Note: Slight changes from previous reports may occur due to data updating/editing.

Parole:

Recidivism is defined as the total percentage of a release cohort that was convicted of any felony at any time within the specified number of months following release from prison.

A release cohort is defined as comprising all individuals who were released to parole or PPS during a six month period. It excludes those released from prison following a revocation from parole/PPS. Inmates initially released on temporary or transitional leave are also included as of their parole or PPS date.

A county's release cohorts are defined as offenders under the county's supervision at the end of the specified number of months following release from incarceration, plus offenders who committed new felonies within that period.

Probation: Recidivism is defined as the total percentage of an admission cohort that was convicted of any felony at any time within the specified number of months after beginning probation. New convictions within 60 days of the original sentence are not counted, as they are assumed to be due to later court hearings for crimes committed prior or current to the subject probation.

> An admission cohort is defined as comprising all individuals who were sentenced for the first time to felony probation during the same six month period. Some offenders have been sentenced to probation more than once. Each new probation admission is considered a separate case.

A county's admission cohorts are defined as offenders under the county's supervision at the end of the specified number of months following admission to probation, plus offenders who committed new felonies within that period.

DOC Research: 12/17/2003 Recidivism.xls

Wallowa

PAROLE/PPS

Cumulative Percent Convicted of Any Felony
After First Release to Parole/PPS

	Percent convicted in months		
Cohort	12	24	36
2nd/94	0.0	0.0	0.0
1st/95	0.0	0.0	0.0
2nd/95	0.0	0.0	0.0
1st/96	0.0	100.0	100.0
2nd/96	0.0	0.0	0.0
1st/97	25.0	25.0	25.0
2nd/97	0.0	0.0	0.0
1st/98	0.0	0.0	0.0
2nd/98	0.0	0.0	0.0
1st/99	0.0	0.0	0.0
2nd/99	0.0	100.0	100.0
1st/00	33.3	33.3	33.3
2nd/00	0.0	0.0	
1st/01	0.0	0.0	
2nd/01	50.0		
1st/02	0.0		

PROBATION

Cumulative Percent Convicted of Any Felony
After First Sentence to Felony Probation

Percent convicted in months			
12	24	36	
0.0	0.0	0.0	
0.0	0.0	0.0	
0.0	0.0	0.0	
0.0	33.3	33.3	
0.0	0.0	33.3	
0.0	0.0	0.0	
0.0	0.0	0.0	
0.0	0.0	0.0	
20.0	37.5	37.5	
0.0	0.0	0.0	
16.7	14.3	14.3	
25.0	66.7	50.0	
0.0	25.0		
20.0	50.0		
0.0			
40.0	•		

Note: Slight changes from previous reports may occur due to data updating/editing.

Parole: Recidivism is defined as the total percentage of a release cohort that was *convicted of any felony* at *any time* within the specified number of months following release from prison.

A release cohort is defined as comprising all individuals who were released to parole or PPS during a six month period. It excludes those released from prison following a revocation from parole/PPS. Inmates initially released on temporary or transitional leave are also included as of their parole or PPS date.

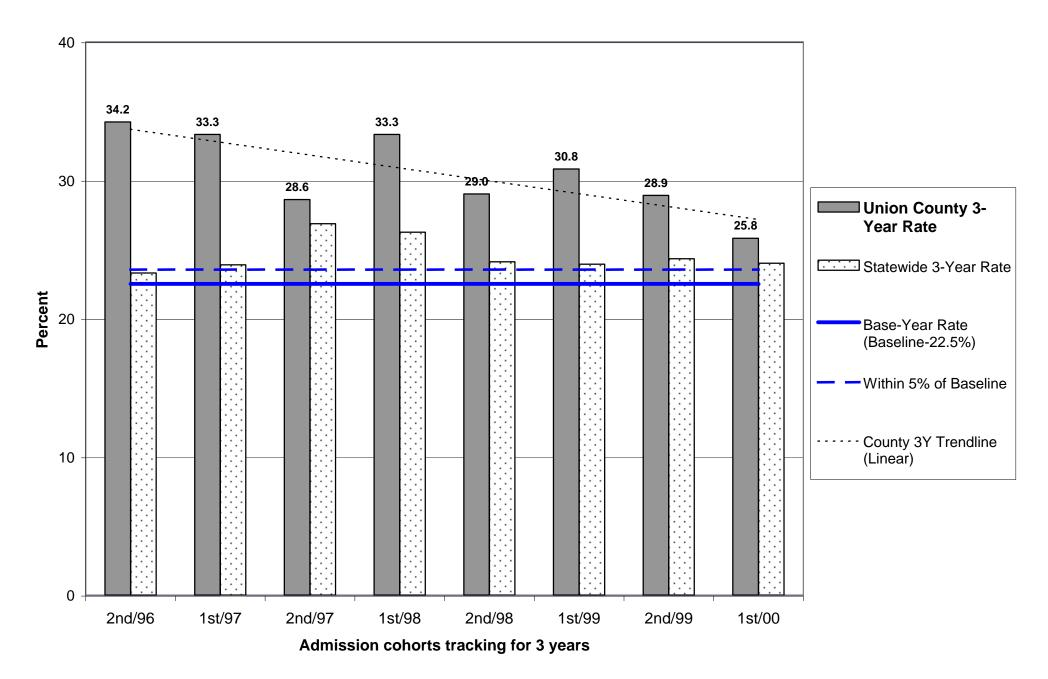
A county's release cohorts are defined as offenders under the county's supervision at the end of the specified number of months following release from incarceration, plus offenders who committed new felonies within that period.

Probation: Recidivism is defined as the total percentage of an admission cohort that was *convicted of any felony* at *any time* within the specified number of months after beginning probation. New convictions within 60 days of the original sentence are not counted, as they are assumed to be due to later court hearings for crimes committed prior or current to the subject probation.

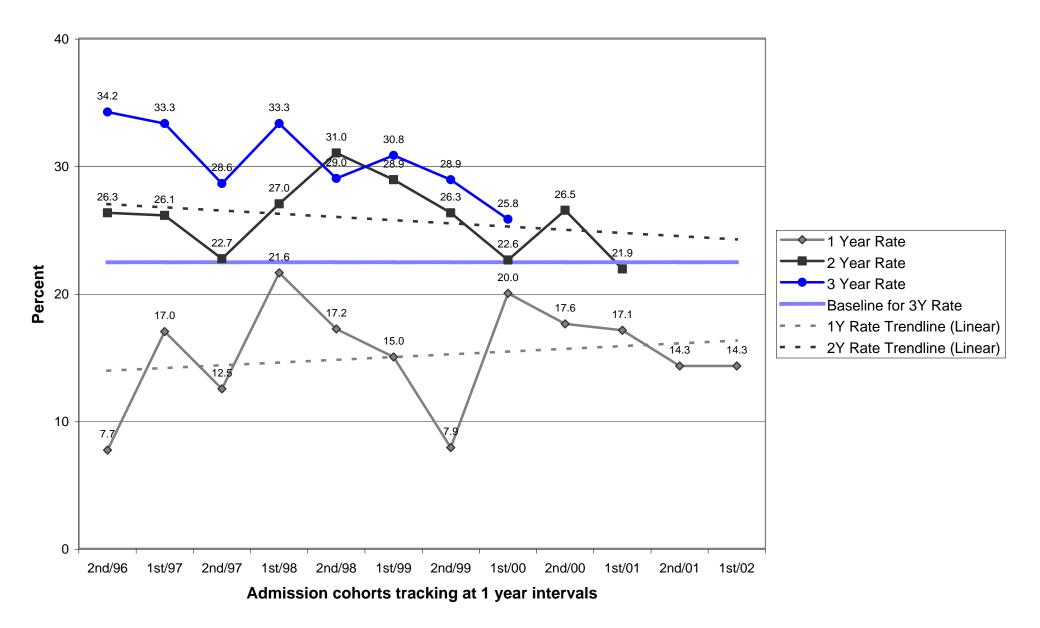
An admission cohort is defined as comprising all individuals who were sentenced for the first time to *felony* probation during the same six month period. Some offenders have been sentenced to probation more than once. Each new probation admission is considered a separate case.

A county's admission cohorts are defined as offenders under the county's supervision at the end of the specified number of months following admission to probation, plus offenders who committed new felonies within that period.

DOC Research: 12/17/2003 Recidivism.xls



Union County



Wasco

PAROLE/PPS

Cumulative Percent Convicted of Any Felony After First Release to Parole/PPS

	Percent convicted in months		
Cohort	12	24	36
2nd/94	22.2	44.4	44.4
1st/95	28.6	43.8	50.0
2nd/95	35.0	47.6	50.0
1st/96	17.2	36.7	48.4
2nd/96	23.5	35.3	38.9
1st/97	9.1	18.2	23.8
2nd/97	14.3	16.7	40.0
1st/98	0.0	6.7	13.3
2nd/98	22.2	22.2	22.2
1st/99	25.0	33.3	45.5
2nd/99	11.1	27.8	31.6
1st/00	4.2	8.7	13.6
2nd/00	8.7	13.0	
1st/01	15.0	21.1	
2nd/01	13.6		
1st/02	0.0	•	

PROBATION

Cumulative Percent Convicted of Any Felony After First Sentence to Felony Probation

Percent convicted in months			
12	24	36	
15.6	29.0	33.3	
19.6	32.7	37.7	
11.1	22.7	27.9	
13.0	21.6	21.6	
11.3	19.6	28.8	
16.4	25.0	25.0	
16.2	26.2	28.1	
13.4	22.2	24.2	
13.0	19.6	27.7	
10.9	15.9	20.5	
7.8	9.8	15.4	
8.3	12.0	11.5	
10.7	17.9		
3.4	11.1		
5.6			
0.0			

Note: Slight changes from previous reports may occur due to data updating/editing.

Parole:

Recidivism is defined as the total percentage of a release cohort that was convicted of any felony at any time within the specified number of months following release from prison.

A release cohort is defined as comprising all individuals who were released to parole or PPS during a six month period. It excludes those released from prison following a revocation from parole/PPS. Inmates initially released on temporary or transitional leave are also included as of their parole or PPS date.

A county's release cohorts are defined as offenders under the county's supervision at the end of the specified number of months following release from incarceration, plus offenders who committed new felonies within that period.

Probation: Recidivism is defined as the total percentage of an admission cohort that was convicted of any felony at any time within the specified number of months after beginning probation. New convictions within 60 days of the original sentence are not counted, as they are assumed to be due to later court hearings for crimes committed prior or current to the subject probation.

> An admission cohort is defined as comprising all individuals who were sentenced for the first time to felony probation during the same six month period. Some offenders have been sentenced to probation more than once. Each new probation admission is considered a separate case.

A county's admission cohorts are defined as offenders under the county's supervision at the end of the specified number of months following admission to probation, plus offenders who committed new felonies within that period.

DOC Research: 12/17/2003 Recidivism.xls

Washington

PAROLE/PPS

Cumulative Percent Convicted of Any Felony
After First Release to Parole/PPS

	Percent convicted in months		
Cohort	12	24	36
2nd/94	13.6	29.9	33.3
1st/95	15.9	28.0	34.5
2nd/95	18.4	25.0	32.1
1st/96	17.0	26.5	35.4
2nd/96	14.8	30.5	37.5
1st/97	16.5	31.9	39.1
2nd/97	12.0	23.1	26.8
1st/98	14.9	27.6	33.3
2nd/98	14.6	27.6	32.0
1st/99	17.5	28.9	36.6
2nd/99	16.3	24.3	31.8
1st/00	10.6	20.1	31.1
2nd/00	12.7	21.8	
1st/01	15.1	26.6	
2nd/01	14.6		
1st/02	13.5		·

PROBATION

Cumulative Percent Convicted of Any Felony
After First Sentence to Felony Probation

Percent convicted in months			
12	24	36	
10.6	21.6	25.1	
17.2	24.6	30.6	
10.6	18.5	25.8	
11.6	22.3	28.8	
11.7	20.2	25.0	
12.8	20.8	23.9	
15.4	22.7	27.3	
14.9	22.9	26.7	
11.2	18.4	22.9	
9.0	16.1	20.8	
13.1	19.8	25.3	
11.2	18.3	21.8	
10.2	16.7		
9.8	17.8		
11.5			
11.5			

Note: Slight changes from previous reports may occur due to data updating/editing.

Parole: Recidivism is defined as the total percentage of a release cohort that was *convicted of any felony* at *any time* within the specified number of months following release from prison.

A release cohort is defined as comprising all individuals who were released to parole or PPS during a six month period. It excludes those released from prison following a revocation from parole/PPS. Inmates initially released on temporary or transitional leave are also included as of their parole or PPS date.

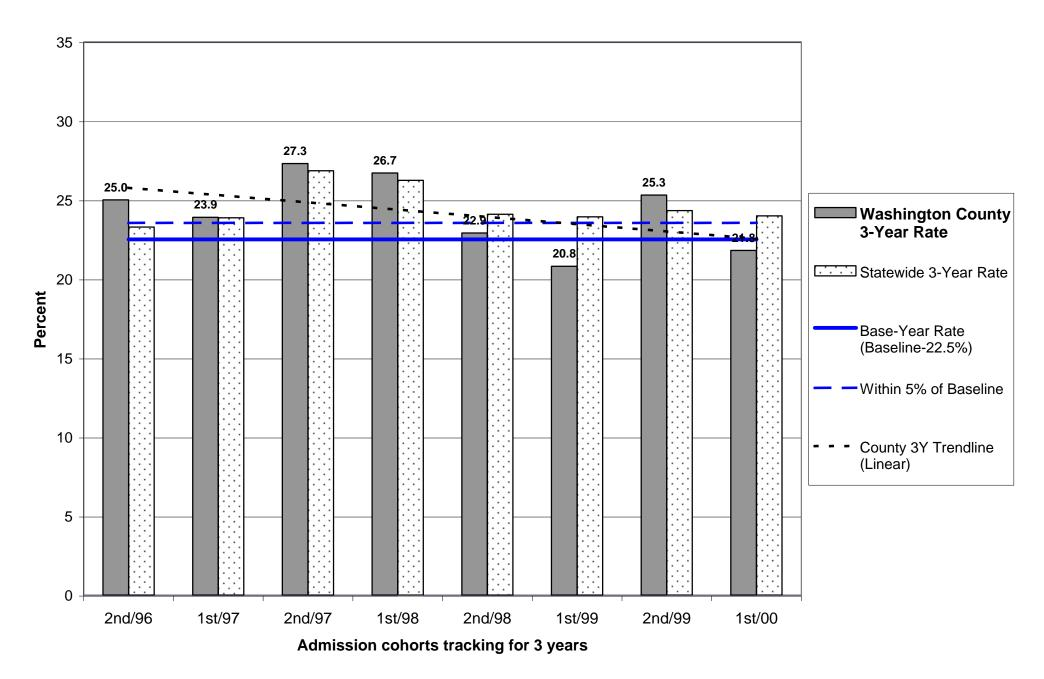
A county's release cohorts are defined as offenders under the county's supervision at the end of the specified number of months following release from incarceration, plus offenders who committed new felonies within that period.

Probation: Recidivism is defined as the total percentage of an admission cohort that was *convicted of any felony* at *any time* within the specified number of months after beginning probation. New convictions within 60 days of the original sentence are not counted, as they are assumed to be due to later court hearings for crimes committed prior or current to the subject probation.

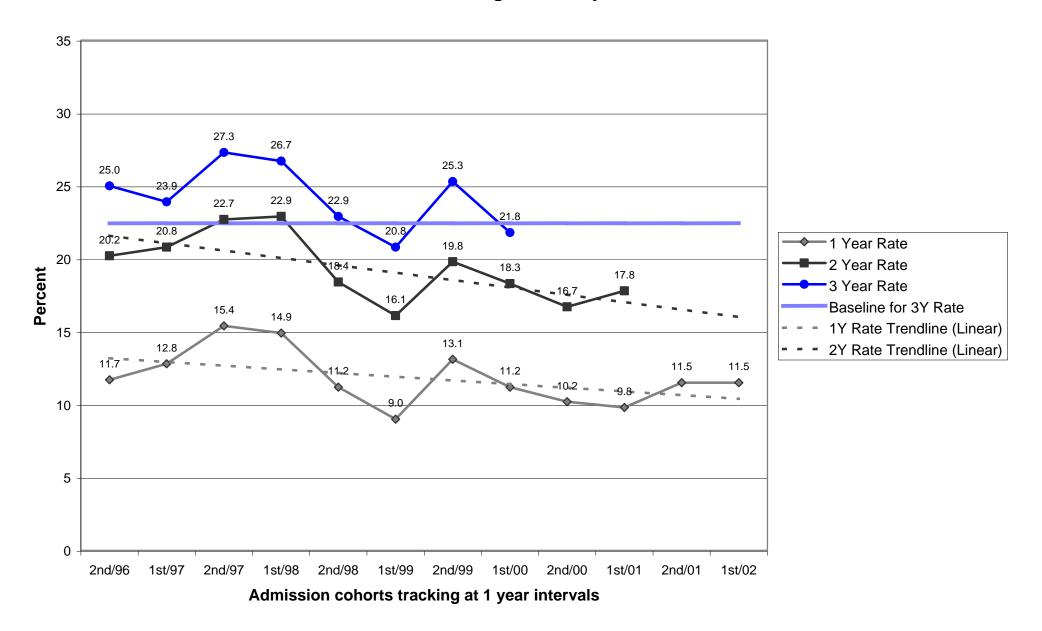
An admission cohort is defined as comprising all individuals who were sentenced for the first time to *felony* probation during the same six month period. Some offenders have been sentenced to probation more than once. Each new probation admission is considered a separate case.

A county's admission cohorts are defined as offenders under the county's supervision at the end of the specified number of months following admission to probation, plus offenders who committed new felonies within that period.

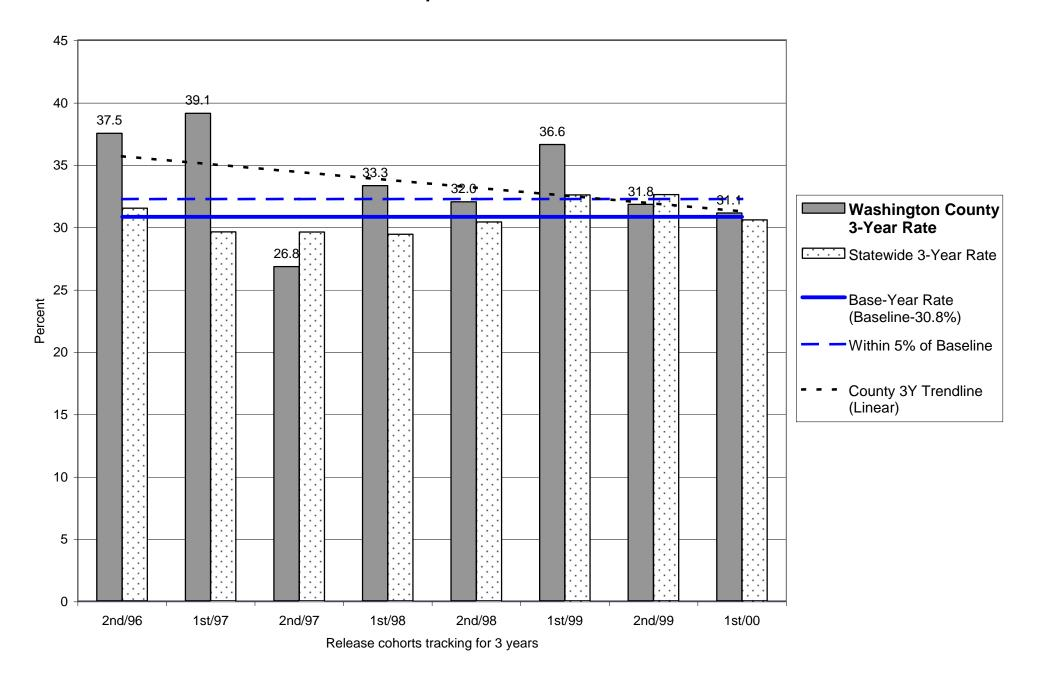
DOC Research: 12/17/2003 Recidivism.xls



Washington County

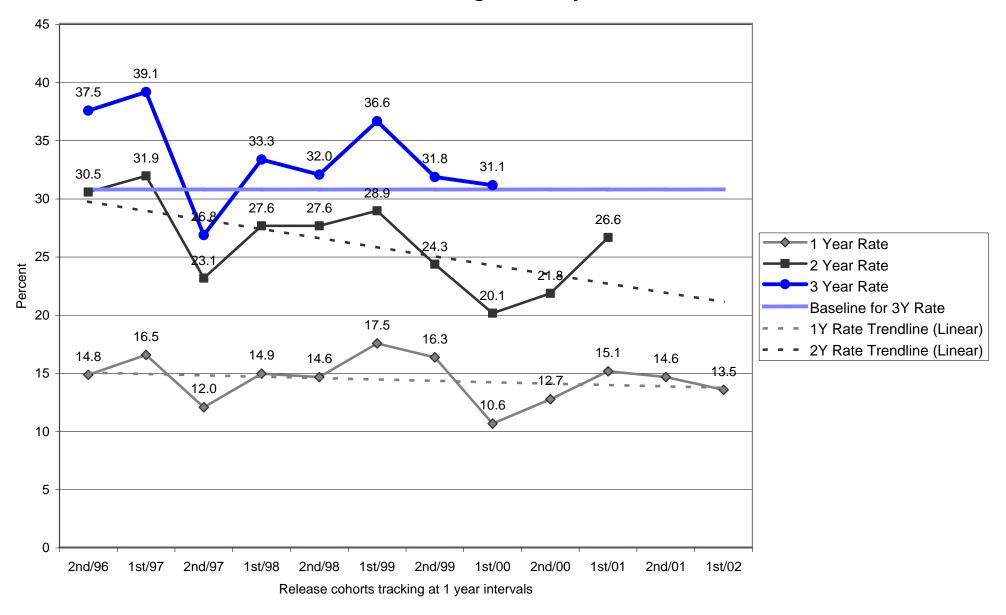


Parole/Post-Prison Supervision Recidivism Rates - 1st Half 2003



Parole/Post-Prison Supervision Recidivism Rates - 1st Half 2003

Washington County



Yamhill

PAROLE/PPS

Cumulative Percent Convicted of Any Felony
After First Release to Parole/PPS

	Percent con	victed in r	months
Cohort	12	24	36
2nd/94	5.6	23.5	37.5
1st/95	23.5	47.1	56.3
2nd/95	15.2	26.7	33.3
1st/96	11.4	25.8	31.3
2nd/96	8.7	33.3	34.8
1st/97	7.7	21.6	27.0
2nd/97	5.1	19.5	25.0
1st/98	15.0	24.4	41.5
2nd/98	13.5	24.5	33.3
1st/99	10.0	16.0	31.4
2nd/99	15.2	34.0	33.3
1st/00	14.0	26.2	33.3
2nd/00	14.6	29.2	
1st/01	18.5	26.4	
2nd/01	4.4		
1st/02	11.9		·

PROBATION

Cumulative Percent Convicted of Any Felony
After First Sentence to Felony Probation

Percent conv	ricted in r	nonths
12	24	36
14.4	21.4	25.2
11.5	18.4	23.5
11.4	18.4	24.7
12.9	23.1	25.6
14.9	23.6	26.4
11.9	19.8	26.0
16.9	21.5	24.7
5.9	14.3	16.3
8.4	15.1	17.3
8.3	13.3	16.8
7.1	13.4	19.8
9.3	21.7	27.4
7.8	9.1	
8.0	17.0	
15.0		
12.4	_	

Note: Slight changes from previous reports may occur due to data updating/editing.

Parole: Recidivism is defined as the total percentage of a release cohort that was *convicted of any felony* at *any time* within the specified number of months following release from prison.

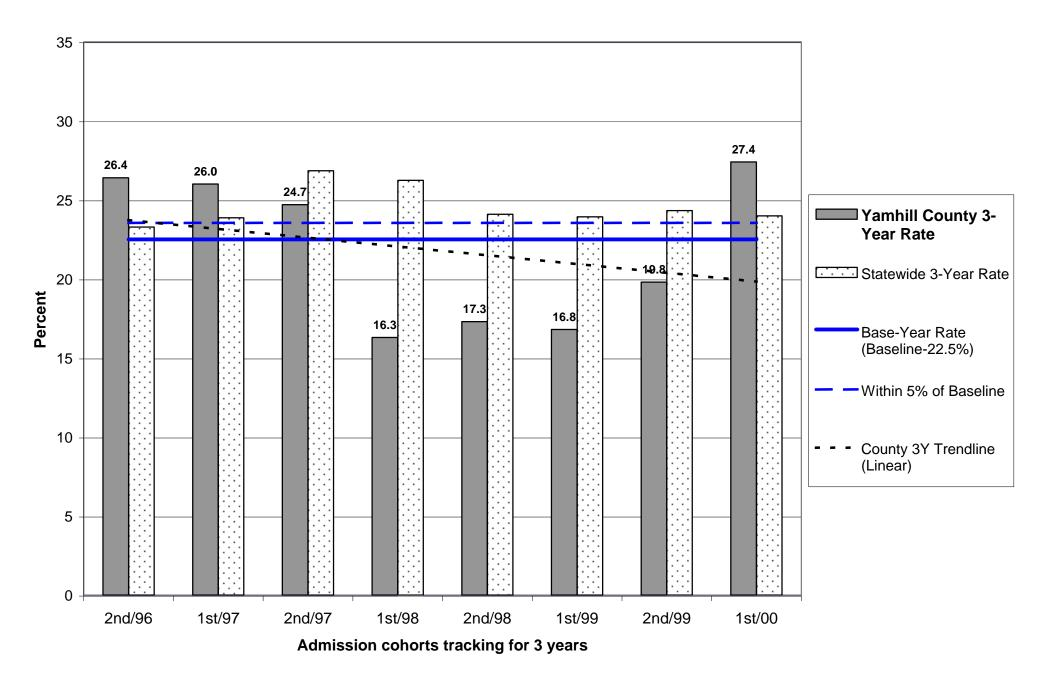
A release cohort is defined as comprising all individuals who were released to parole or PPS during a six month period. It excludes those released from prison following a revocation from parole/PPS. Inmates initially released on temporary or transitional leave are also included as of their parole or PPS date.

A county's release cohorts are defined as offenders under the county's supervision at the end of the specified number of months following release from incarceration, plus offenders who committed new felonies within that period.

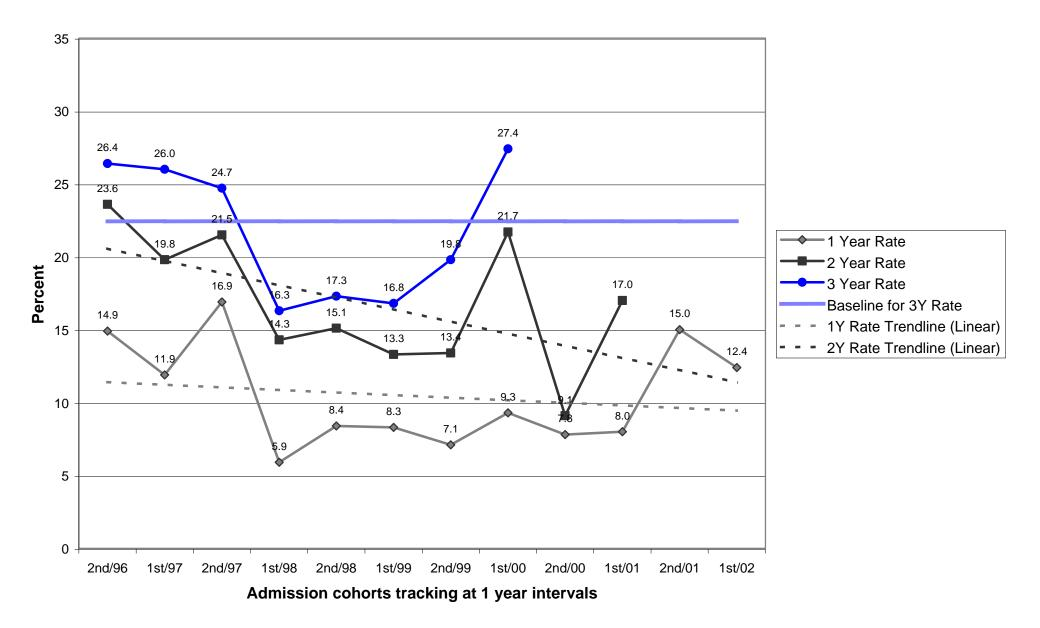
Probation: Recidivism is defined as the total percentage of an admission cohort that was *convicted of any felony* at *any time* within the specified number of months after beginning probation. New convictions within 60 days of the original sentence are not counted, as they are assumed to be due to later court hearings for crimes committed prior or current to the subject probation.

An admission cohort is defined as comprising all individuals who were sentenced for the first time to *felony* probation during the same six month period. Some offenders have been sentenced to probation more than once. Each new probation admission is considered a separate case.

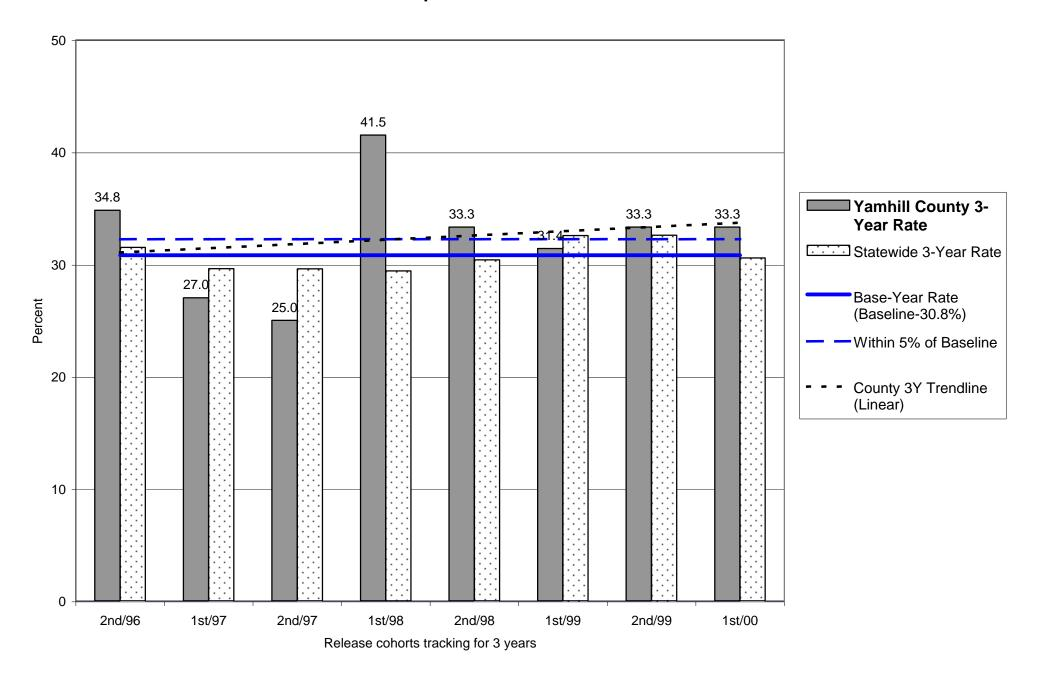
A county's admission cohorts are defined as offenders under the county's supervision at the end of the specified number of months following admission to probation, plus offenders who committed new felonies within that period.



Yamhill County

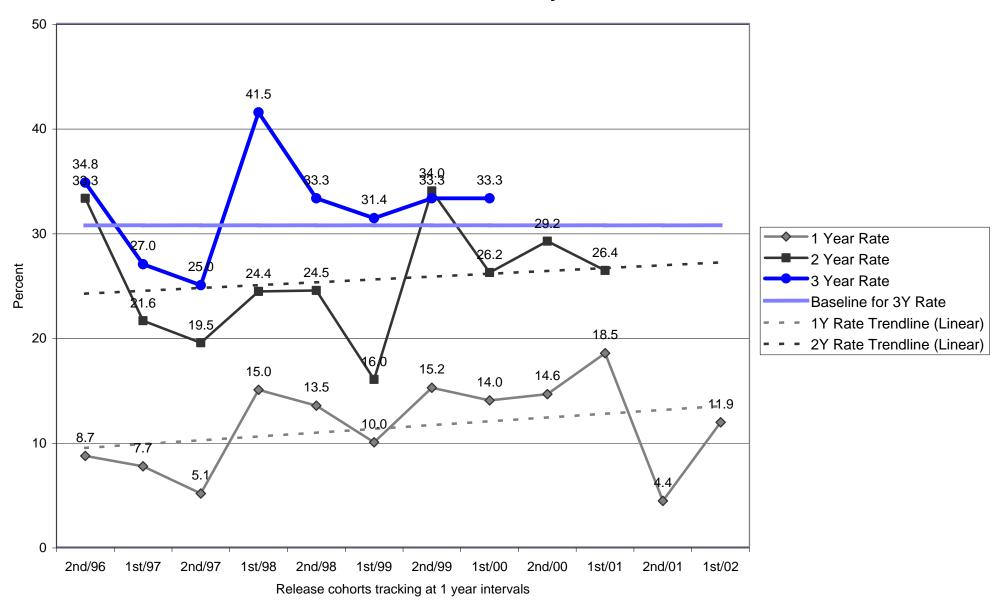


Parole/Post-Prison Supervision Recidivism Rates - 1st Half 2003



Parole/Post-Prison Supervision Recidivism Rates - 1st Half 2003

Yamhill County



Offender Status Change Report - January through June 2003 Probation - All Initial Risk Scores

	Positive		Negativ	e		Neu	itral		
County		Inmate	Local Control	Discharge	Pct. Positive	Closed	Parole	Moved to Outcount	Total
BAKER	9	3	2	0	64.3	2	0	0	16
BENTON	47	7	8	0	75.8	3	0	0	65
COMPACT	0	0	0	0	0.0	0	0	0	
CLACKAMAS	148	16	42	7	69.5	20	1	0	227
CLATSOP	47	3	4	1	85.5	6	0	0	60
COLUMBIA	45	5	13	1	70.3	2	0	0	65
COOS	74	3	10	0	85.1	9	0	0	96
CROOK	15	2	4	0	71.4	0	0	0	21
CURRY	39	5	7	2	73.6	1	0	0	52
DESCHUTES	121	13	35	1	71.2	11	0	0	180
DOUGLAS	151	11	34	0	77.0	10	1	0	207
GILLIAM	4	0	0	0	100.0	0	0	0	4
GRANT	5	0	3	0	62.5	1	0	0	9
HARNEY	10	1	5	0	62.5	2	1	0	19
HOOD RIVER	24	3	3	1	77.4	0	0	0	30
JACKSON	222	16	45	0	78.4	21	0	0	304
JEFFERSON	21	5	6	0	65.6	0	0	0	32
JOSEPHINE	111	7	18	0	81.6	3	1	0	140
KLAMATH	93	8	14	1	80.2	6	0	0	121
LAKE	11	2	1	0	78.6	2	0	0	16
LANE	288	36	94	3	68.4	14	4	0	436
LINCOLN	42	9	14	0	64.6	7	0	0	72
LINN	88	11	33	0	66.7	12	0	0	144
MALHEUR	30	6	15	0	58.8	3	0	0	54
MARION	230	54	81	0	63.0	94	0	0	459
MORROW	14	0	2	0	87.5	1	0	0	17
	824	78	202	12	73.8	65	7	0	1,176
MULTNOMAH Multnomah Central Office	44	11	202	12	55.0	3	0	0	82
Multnomah Centralized Intake	22	8	16	3	44.9	5	0	0	51
Multnomah Clean Court	4	1	26	0	12.9	2	0	0	33
Multnomah DUII Unit	32	0	3	0	91.4	0	0	0	35
Multnomah Domestic Violence Unit	9	3	9	2	39.1	3	1	0	25
Multnoman Bomestic Violence Unit Multnomah East Office	51	9	25	0	60.0	8	1	0	94
Multnomah Family Services Unit	17	5	11	0	51.5	1	0	0	34
Multnomah Gresham Office Multnomah Low Limited Risk Response Team	96 433	5	28 14	4	74.4 94.1	7 14	1	0	137 471
	59	16	22	2		14	1	0	112
Multagraph Pariagula Office		10	9	0	59.6 71.4	5	1		41
Multnomah Peninsula Office	25	0	0	0	0.0	0	0	0	41
Multnomah Wort Office	32	10		0		3	1	0	<i>c</i> 1
Multnomah West Office POLK	42	6	15 12	1	56.1 68.9	24	0	0	61 84
	1	0	4	0			0	0	5
SHERMAN THI AMOOK	21	1	11	0	20.0	0	0	0	34
TILLAMOOK	102	8	22	0	63.6	5	0	0	
UMATILLA			9		77.3				137
WALLOWA	17	2		0	60.7 50.0	2	0	0	30
WALLOWA	1	0	1	0	50.0	1	0	0	3
WASHINGTON	28	1	6	0	80.0	4	2	0	41
WASHINGTON	288	27	90	12	69.1	12	1	0	418
WHEELER	2	0	0	0	100.0	0	0	0	2
YAMHILL	66	6	18	6	68.8	22	0	0	112
UNASSIGNED	0	6	2	0	0.0	0	0	0	8
TOTAL	4,105	439	1,072	60	72.3	431	25	0	6,072

Offender Status Change Report - January through June 2003 Probation - High Initial Risk Score

	Positive		Negativ	e		Neu	ıtral		
County		Inmate	Local Control	Discharge	Pct. Positive	Closed	Parole	Moved to Outcount	Total
BAKER	0	0	0	0	0.0	0	0	0	
BENTON	1	2	0	0	33.3	1	0	0	4
CLACKAMAS	2	0	3	0	40.0	2	0	0	7
CLATSOP	0	0	0	0	0.0	2	0	0	2
COLUMBIA	0	0	0	0	0.0	1	0	0	1
COOS	3	0	1	0	75.0	1	0	0	5
CROOK	0	0	1	0	0.0	0	0	0	1
CURRY	5	2	1	0	62.5	0	0	0	8
DESCHUTES	5	2	2	0	55.6	1	0	0	10
DOUGLAS	4	2	5	0	36.4	0	0	0	11
GRANT	0	0	0	0	0.0	0	0	0	
HARNEY	1	0	0	0	100.0	0	0	0	1
HOOD RIVER	0	1	0	0	0.0	0	0	0	1
JACKSON	3	0	4	0	42.9	3	0	0	10
JEFFERSON	0	0	0	0	0.0	0	0	0	
JOSEPHINE	5	1	1	0	71.4	0	0	0	7
KLAMATH	3	1	0	0	75.0	0	0	0	4
LAKE	0	0	0	0	0.0	0	0	0	
LANE	7	4	7	0	38.9	1	0	0	19
LINCOLN	0	0	1	0	0.0	1	0	0	2
LINN	3	0	1	0	75.0	0	0	0	4
MALHEUR	0	0	0	0	0.0	0	0	0	<u> </u>
MARION	4	2	0	0	66.7	5	0	0	11
MORROW	0	0	0	0	0.0	0	0	0	
MULTNOMAH	34	10	25	0	49.3	5	1	0	75
Multnomah Central Office	6	1	0	0	85.7	2	0	0	9
Multnomah Centralized Intake	2	1	4	0	28.6	0	0	0	7
Multnomah Clean Court	0	0	5	0	0.0	0	0	0	
Multnomah DUII Unit	0	0	0	0	0.0	0	0	0	
Multnomah Domestic Violence Unit	0	1	0	0	0.0	1	0	0	2
Multnomah East Office	2	2	2	0	33.3	1	0	0	7
Multnomah Family Services Unit	2	0	1	0	66.7	0	0	0	3
Multnomah Gresham Office	3	0	4	0	42.9	0	0	0	
Multnomah Low Limited Risk Response Team	4	1	0	0	80.0	1	0	0	6
Multnomah North Office	6	2	3	0	54.5	0	1	0	12
Multnomah Peninsula Office	2	0	3	0	40.0	0	0	0	5
Multnomah West Office	7	2	3	0	58.3	0	0	0	12
POLK	1	1	1						
SHERMAN	0	0	1	0	0.0	0	0	0	
TILLAMOOK	0	0	0	0	0.0	0	0	0	
UMATILLA	0	0	2	0	0.0	0	0	0	
UNION	0	0	1	0	0.0	0	0	0	
WASCO	2	0	3	0		0	0	0	
	5	2	9	0	31.3	1	0	0	
WASHINGTON	1	0				0	0	0	
YAMHILL			2	0	33.3				
UNASSIGNED TOTAL	123	41	9 6	0	0.0 47.3	31	0 2	0	

Offender Status Change Report - January through June 2003 Probation - Medium Initial Risk Score

	Positive		Negativ	e		Neu	ıtral		
County		Inmate	Local Control	Discharge	Pct. Positive	Closed	Parole	Moved to Outcount	Total
BAKER	3	1	0	0	75.0	0	0	0	4
BENTON	4	2	0	0	66.7	0	0	0	6
CLACKAMAS	16	1	7	1	64.0	0	0	0	24
CLATSOP	5	0	0	0	100.0	0	0	0	5
COLUMBIA	1	0	3	0	25.0	0	0	0	4
COOS	10	0	3	0	76.9	1	0	0	14
CROOK	0	2	1	0	0.0	0	0	0	3
CURRY	7	1	0	0	87.5	0	0	0	8
DESCHUTES	13	3	7	0	56.5	5	0	0	28
DOUGLAS	14	1	6	0	66.7	1	1	0	23
GRANT	0	0	0	0	0.0	0	0	0	
HARNEY	1	1	0	0	50.0	1	0	0	3
HOOD RIVER	2	0	0	0	100.0	0	0	0	2
JACKSON	31	4	12	0	66.0	6	0	0	53
JEFFERSON	2	0	0	0	100.0	0	0	0	2
JOSEPHINE	9	1	2	0	75.0	0	0	0	12
KLAMATH	11	2	5	0	61.1	0	0	0	18
LAKE	0	0	0	0	0.0	0	0	0	
LANE	29	7	22	0	50.0	1	1	0	60
LINCOLN	1	1	2	0	25.0	2	0	0	6
LINN	9	4	10	0	39.1	1	0	0	24
MALHEUR	5	0	3	0	62.5	0	0	0	8
MARION	15	11	12	0	39.5	10	0	0	48
MORROW	0	0	0	0	0.0	0	0	0	
MULTNOMAH	99	14	54	1	58.9	11	0	0	178
Multnomah Central Office	18_	2	12	0	56.3	0	0	0	32
Multnomah Centralized Intake	2	2	5	0	22.2	1	0	0	10
Multnomah Clean Court	0	0	5	0	0.0	0	0	0	5
Multnomah DUII Unit	4	0	0	0	100.0	0	0	0	4
Multnomah Domestic Violence Unit	0	0	1	0	0.0	1	0	0	2
Multnomah East Office	13_	2	5	0	65.0	1	0	0	21
Multnomah Family Services Unit	4	1	3	0	50.0	0	0	0	8
Multnomah Gresham Office	13	0	10	0	56.5	2	0	0	25
Multnomah Low Limited Risk Response Team	20	0	1	0	95.2	0	0	0	21
Multnomah North Office	16	5	6	1	57.1	3	0	0	30
Multnomah Peninsula Office	6	0	3	0	66.7	2	0	0	11
Multnomah West Office	3	2	3	0	37.5	1	0	0	9
POLK	2	1	2	1	33.3	4	0	0	9
SHERMAN	0	0	0	0	0.0	0	0	0	<u> </u>
TILLAMOOK	3	0	2	0	60.0	0	0	0	
UMATILLA	6	2	4	0	50.0	0	0	0	12
UNION	2	1	1	0	50.0	1	0	0	5
WALLOWA	0	0	0	0	0.0	0	0		
WASCO	1	0	0	0	100.0	0	1	0	2
WASHINGTON	16	9	18	1	36.4	2	0	0	45
WHEELER	0	0	0	0	0.0	0	0	0	<u> </u>
YAMHILL	5	2	2	2	45.5	4	0	0	13
UNASSIGNED	0	2	0	0	0.0	0	0		
TOTAL	421	87	232	7	56.4	61	3	0	804

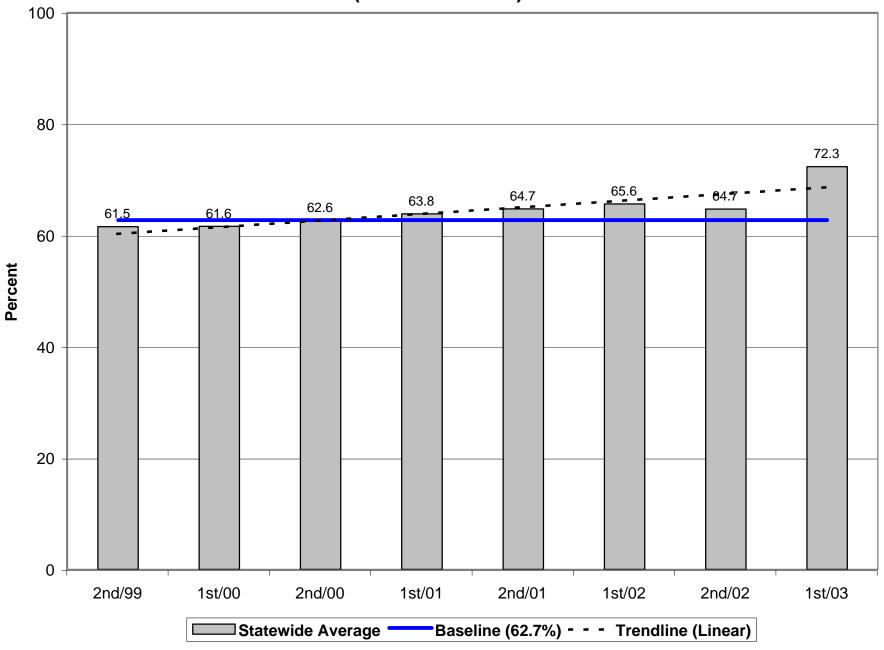
Offender Status Change Report - January through June 2003 Probation - Low Initial Risk Scores

	Positive		Negativ	e		Neu	ıtral		
County		Inmate	Local Control	Discharge	Pct. Positive	Closed	Parole	Moved to Outcount	Total
BAKER	6	2	1	0	66.7	2	0	0	11
BENTON	38	3	7	0	79.2	2	0	0	50
COMPACT	0	0	0	0	0.0	0	0	0	
CLACKAMAS	122	13	26	5	73.5	18	1	0	180
CLATSOP	40	3	4	1	83.3	2	0	0	49
COLUMBIA	40	3	9	0	76.9	1	0	0	53
COOS	55	3	5	0	87.3	3	0	0	66
CROOK	15	0	2	0	88.2	0	0	0	17
CURRY	26	2	5	1	76.5	1	0	0	34
DESCHUTES	91	6	24	0	75.2	5	0	0	126
DOUGLAS	116	7	21	0	80.6	6	0	0	150
GILLIAM	4	0	0	0	100.0	0	0	0	4
GRANT	5	0	3	0	62.5	1	0	0	9
HARNEY	7	0	3	0	70.0	1	0	0	11
HOOD RIVER	21	1	3	1	80.8	0	0	0	25
JACKSON	154	9	23	0	82.8	10	0	0	196
JEFFERSON	18	5	6	0	62.1	0	0	0	29
JOSEPHINE	96	5	14	0	83.5	1	1	0	117
KLAMATH	70	5	9	1	82.4	6	0	0	90
LAKE	10	1	1	0	83.3	2	0	0	14
LANE	224	18	53	3	75.2	9	1	0	305
LINCOLN	36	5	6	0	76.6	4	0	0	51
LINN	72	7	21	0	72.0	11	0	0	111
MALHEUR	25	6	10	0	61.0	3	0	0	44
MARION	192	33	57	0	68.1	71	0	0	353
MORROW	192	0	2	0	87.5	1	0	0	17
	642	42	98	8	81.3	38	4	0	824
MULTNOMAH Multnomah Central Office	18	8	12	0	47.4	1	0	0	39
Multnomah Centralized Intake	17	3	7	2	58.6	3	0	0	30
Multnomah Clean Court	4	0	11	0	26.7	2	0	0	17
Multnomah DUII Unit	28	0	3	0	90.3	0	0	0	31
	9	2	8	2		0	1	0	20
Multnomah Domestic Violence Unit Multnomah East Office	30	3	11	0	42.9 68.2	3	1	0	48
Multnomah Family Services Unit	10	4	7	0	47.6	1	0	0	22
Multnomah Gresham Office	71 395	8	13	4	80.7 94.0	5 12	0	0	93 429
Multnomah Low Limited Risk Response Team	393	7	7	0			0	0	
Multagraph Pariagula Office			2	0	68.2 88.9	3	1		52
Multnomah Peninsula Office Multnomah Southeast	16	0	0	0		0	0	0	
					0.0				
Multnomah West Office	14 39	3	7	0	66.7	14	0	0	21
POLK				0	78.0			0	64
SHERMAN	1	0	3	0	25.0	0	0	0	4
TILLAMOOK	16	1	7	0	66.7	0	0	0	
UMATILLA	93	6	15	0	81.6	4	0	0	
UNION	11	1	3	0	73.3	1	0	0	16
WALLOWA	1	0	0	0	100.0	0	0	0	1
WASCO	22	1	2	0	88.0	1	1	0	27
WASHINGTON	227	14	49	7	76.4	8	1	0	
WHEELER	2	0	0	0	100.0	0	0	0	
YAMHILL	54	4	10	3	76.1	15	0	0	83
UNASSIGNED	0	3	2	0	0.0	0	0	0	5
TOTAL	3,247	255	609	38	78.3	279	13	0	4,403

Offender Status Change Report - January through June 2003 Probation - No Initial Risk Score

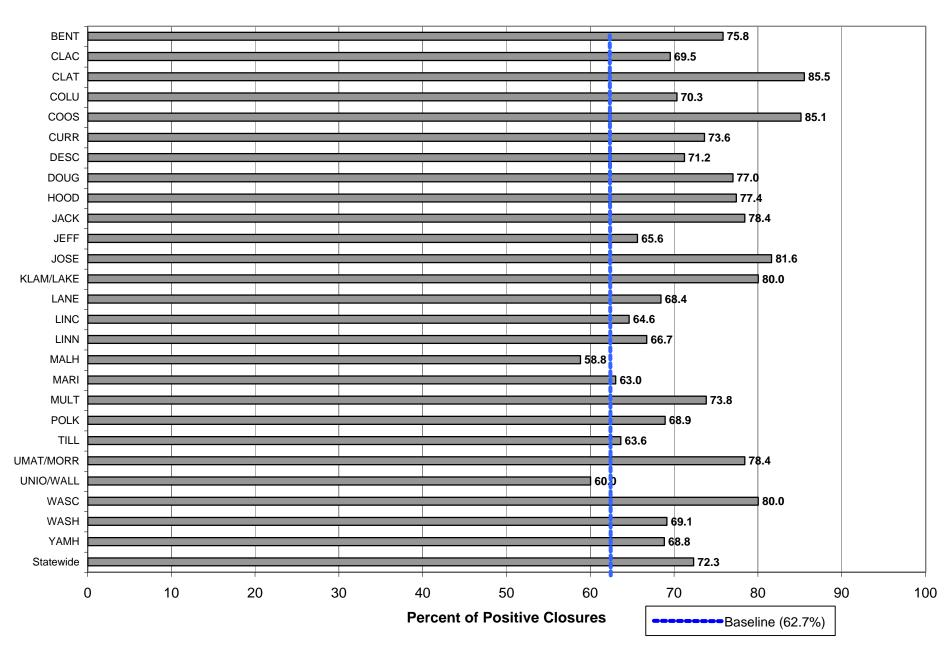
	Positive		Negativ	e		Neu	ıtral		
County		Inmate	Local Control	Discharge	Pct. Positive	Closed	Parole	Moved to Outcount	Total
BAKER	0	0	1	0	0.0	0	0	0	1
BENTON	4	0	1	0	80.0	0	0	0	5
COMPACT	0	0	0	0	0.0	0	0	0	
CLACKAMAS	8	2	6	1	47.1	0	0	0	16
CLATSOP	2	0	0	0	100.0	2	0	0	4
COLUMBIA	4	2	1	1	50.0	0	0	0	7
COOS	6	0	1	0	85.7	4	0	0	11
CROOK	0	0	0	0	0.0	0	0	0	
CURRY	1	0	1	1	33.3	0	0	0	2
DESCHUTES	12	2	2	1	70.6	0	0	0	16
DOUGLAS	17	1	2	0	85.0	3	0	0	23
GILLIAM	0	0	0	0	0.0	0	0	0	
GRANT	0	0	0	0	0.0	0	0	0	
HARNEY	1	0	2	0	33.3	0	1	0	4
HOOD RIVER	1	1	0	0	50.0	0	0	0	2
JACKSON	34	3	6	0	79.1	2	0	0	45
JEFFERSON	1	0	0	0	100.0	0	0	0	1
JOSEPHINE	1	0	1	0	50.0	2	0	0	4
KLAMATH	9	0	0	0	100.0	0	0	0	9
LAKE	1	1	0	0	50.0	0	0	0	2
LANE	28	7	12	0	59.6	3	2	0	52
LINCOLN	5	3	5	0	38.5	0	0	0	13
LINN	4	0	1	0	80.0	0	0	0	5
MALHEUR	0	0	2	0	0.0	0	0	0	2
MARION	19	8	12	0	48.7	8	0	0	47
MORROW	0	0	0	0	0.0	0	0	0	47
MULTNOMAH	49	12	25	3	55.1	11	2	0	99
Multnomah Central Office	2	0	0	1	66.7	0	0	0	2
Multnomah Centralized Intake	1	2	0	1	25.0	1	0	0	4
Multnomah Clean Court	0	1	5	0	0.0	0	0	0	6
Multnomah DUII Unit	0	0	0	0	0.0	0	0	0	0
Multnomah Domestic Violence Unit	0	0	0	0	0.0	1	0	0	1
Multnomah East Office	6	2	7	0	40.0	3	0	0	18
Multnomah Family Services Unit	1	0	0	0	100.0	0	0	0	1
Multnomah Gresham Office	9	1	1	0	81.8	0	1	0	12
Multnomah Low Limited Risk Response Tearr	14	0	0	0	100.0	1	0	0	15
Multnomah North Office	7	2	6	1	43.8	3	0	0	18
Multnomah Peninsula Office	1	1	1	0	33.3	0	0	0	
Multnomah Southeast	0	0	0	0	0.0	0	0	0	
Multnomah West Office	8	3	5	0	50.0	2	1	0	19
POLK	0	0	2	0	0.0	4	0	0	6
	0	0	0	0	0.0	0	0	0	0
SHERMAN TILLAMOOK	2	0	2	0	50.0	1	0	0	5
UMATILLA	3	0	1	0	75.0	1	0	0	5
	4	0	4	0		0	0	0	8
WALLOWA	0	0	1	0	50.0	1	0	0	2
WASCO									7
WASCO	3	0	1.4	0	75.0	3	0	0	
WASHINGTON WHEELED	40	2	14	4	66.7	1	0	0	57
WHEELER		0	0	0	0.0	0	0		1.0
YAMHILL	6	0	4	1	54.5	3	0	0	13
UNASSIGNED	0	0	0	0	0.0	0	0	0	
TOTAL	314	56	135	15	60.4	60	7	0	572

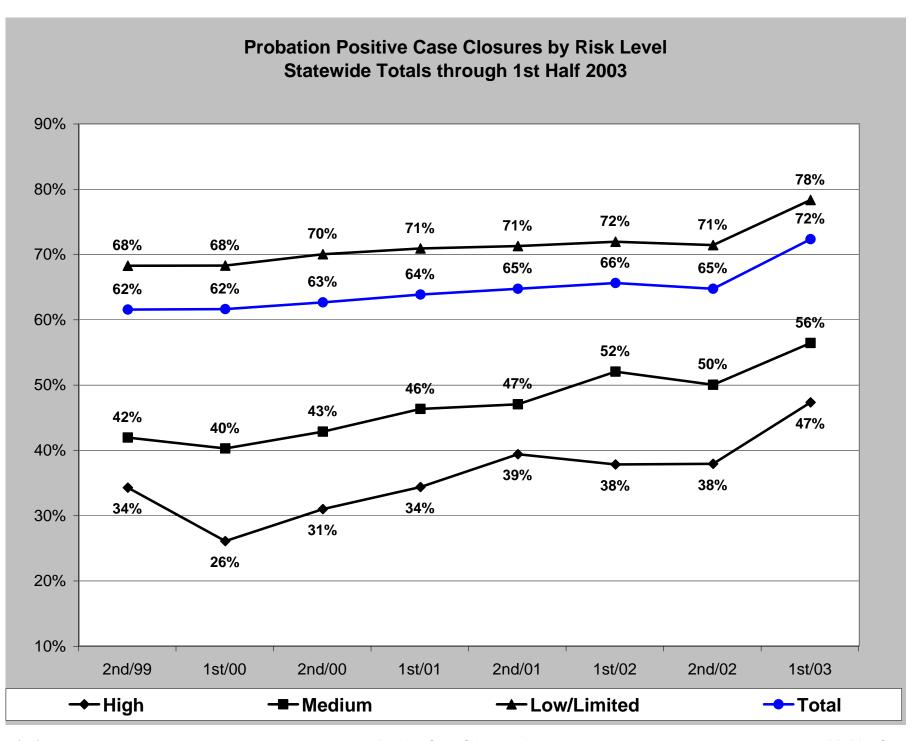
Probation Positive Case Closures throught 1st Half 2003 (Statewide Total)



Probation Positive Case Closures by County for 1st Half 2003

(Number of Closures >30)





Offender Status Change Report - January through June 2003 Parole and Post Prison Supervision - All Initial Risk Scores

	Positive		Negativ	e		Neu	tral		
County		Inmate	Local Control	Discharge	Pct. Positive	Closed	Parole	Moved to Outcount	Total
BAKER	8	3	0	0	72.7	0	45	0	56
BENTON	17	2	7	0	65.4	1	107	0	134
COMPACT	0	0	0	0	0.0	0	3	0	3
CLACKAMAS	97	27	24	0	65.5	1	514	0	663
CLATSOP	18	3	4	1	69.2	0	131	0	156
COLUMBIA	9	7	5	0	42.9	1	114	0	136
COOS	50	4	5	0	84.7	4	154	0	217
CROOK	5	3	0	0	62.5	0	73	0	81
CURRY	12	2	0	1	80.0	0	39	0	53
DESCHUTES	61	15	24	0	61.0	4	383	0	487
DOUGLAS	63	19	8	0	70.0	3	322	0	415
GILLIAM	2	0	0	0	100.0	0	5	0	7
GRANT	3	0	0	0	100.0	0	8	0	11
HARNEY	4	0	1	0	80.0	3	23	0	31
HOOD RIVER	5	0	1	0	83.3	0	22	0	28
JACKSON	86	13	41	0	61.4	6	351	0	497
				0					
JEFFERSON	11	1 19	9		78.6	0	58	0	72
JOSEPHINE	55			3	64.0	3	303	0	389
KLAMATH	29	10	5	0	65.9	3	192	0	239
LAKE	204	0	1 71	0	66.7	1	21	0	25
LANE	204	47	71	1	63.2	8	1,002	0	1,332
LINCOLN	23	5	11	0	59.0	2	129	0	170
LINN	55	28	18	1	53.9	1	396	0	498
MALHEUR	19	8	32	0	32.2	1	110	0	170
MARION	179	84	37	2	59.3	12	1,134	0	1,446
MORROW	2	1	1	0	50.0	0	24	0	28
MULTNOMAH	609	185	207	2	60.7	36	2,553	0	3,590
Multnomah CCC Parole Transition Project	0	0	0	0	0.0	0	0	0	
Multnomah Central Office	102	17	35	0_	66.2	13	294	0_	461
Multnomah Centralized Intake	13	34	18	0	20.0	3	579	0	647
Multnomah Clean Court	0	0	15	0_	0.0	0_	8_	0	23
Multnomah DUII Unit	4	0	1	0	80.0	0	26	0	31
Multnomah Domestic Violence Unit	17	2	12	0	54.8	0	77	0	108
Multnomah East Office	73	29	24_	0_	57.9	2	284	0	412
Multnomah Family Services Unit	7	2	1	0	70.0	0	29	0	39
Multnomah Gresham Office	113	22	14	0	75.8	0	236	0	385
Multnomah Low Limited Risk Response Team	51	3	0	0	94.4	2	155	0	211
Multnomah North Office	134	43	47	1	59.6	8	509	0	741
Multnomah Peninsula Office	36	8	8	0	69.2	3	83	0	138
Multnomah Southeast	0	0	0	0	0.0	0	1	0	1
Multnomah West Office	59	25	32	1	50.4	5	272	0	393
POLK	22	6	11	2	53.7	0	99	0	138
SHERMAN	1	0	0	0	100.0	0	8	0	9
TILLAMOOK	15	1	1	0	88.2	3	86	0	106
UMATILLA	51	10	23	0	60.7	1	178	0	263
UNION	10	1	3	0	71.4	0	61	0	75
WALLOWA	0	0	0	0	0.0	0	4	0	4
WASCO	11	1	1	0	84.6	0	65	0	78
WASHINGTON	136	35	34	4	65.1	2	859	0	1,066
WHEELER	1	0	0	0	100.0	0	2	0	3
YAMHILL	47	7	4	0	81.0	4	180	0	242
UNASSIGNED	0	108	0	0	0.0	0	13	0	121
TOTAL	2,531	840	798	19	60.4	136		0	16,629

Offender Status Change Report - January through June 2003 Parole and Post Prison Supervision - High Initial Risk Score

	Positive		Negativ	e		Neu	itral		
County		Inmate	Local Control	Discharge	Pct. Positive	Closed	Parole	Moved to Outcount	Total
BAKER	0	0	0	0	0.0	0	7	0	7
BENTON	2	0	2	0	50.0	0	6	0	10
CLACKAMAS	7	8	6	0	33.3	0	62	0	83
CLATSOP	2	1	1	0	50.0	0	8	0	12
COLUMBIA	0	1	0	0	0.0	0	16	0	17
COOS	6	1	1	0	75.0	1	19	0	28
CROOK	2	0	0	0	100.0	0	13	0	15
CURRY	0	1	0	0	0.0	0	2	0	3
DESCHUTES	7	2	7	0	43.8	0	52	0	68
DOUGLAS	13	6	2	0	61.9	0	46	0	67
GILLIAM	1	0	0	0	100.0	0	1	0	2
GRANT	1	0	0	0	100.0	0	0	0	1
HARNEY	1	0	0	0	100.0	1	0	0	2
HOOD RIVER	0	0	1	0	0.0	0	2	0	3
JACKSON	14	2	3	0	73.7	0	29	0	48
JEFFERSON	2	0	0	0	100.0	0	3	0	5
JOSEPHINE	6	4	4	0	42.9	1	44	0	59
KLAMATH	5	2	3	0	50.0	1	33	0	44
LAKE	1	0	0	0	100.0	0	0	0	1
LANE	22	8	12	0	52.4	1	122	0	165
LINCOLN	2	0	2	0	50.0	0	11	0	15
LINN	17	12	4	0	51.5	1	81	0	115
MALHEUR	3	0	3	0	50.0	0	6	0	12
MARION	38	25	6	0	55.1	3	170	0	242
MORROW	0	0	0	0	0.0	0	3	0	3
MULTNOMAH	92	42	45	1	51.1	8	449	0	636
Multnomah Central Office	18	4	3	0	72.0	2	49	0	76
Multnomah Centralized Intake	0	3	5	0	0.0	2	116	0	126
Multnomah Clean Court	0	0	3	0	0.0	0	2	0	5
Multnomah DUII Unit	1	0	0	0	100.0	0	2	0	3
Multnomah Domestic Violence Unit	1	0	2	0	33.3	0	7	0	10
Multnomah East Office	11	5	7	0	47.8	1	49	0	73
Multnomah Family Services Unit	0	0	0	0	0.0	0	7	0	7
Multnomah Gresham Office	14	5	1	0	70.0	0	21	0	41
Multnomah Low Limited Risk Response Team	6	2	0	0	75.0	0	19	0	27
Multnomah North Office	24	11	15	0	48.0	0	106	0	156
Multnomah Peninsula Office	9	1	2	0	75.0	0	16	0	28
Multnomah West Office	8	11	7	1	29.6	3	55	0	84
POLK	4	1	1	0	66.7	0	11	0	17
SHERMAN	0	0	0	0	0.0	0	1	0	1
TILLAMOOK	1	0	0	0	100.0	0	6	0	7
UMATILLA	7	1	5	0	53.8	0	15	0	28
UNION	0	0	1	0	0.0	0	5	0	6
WALLOWA	0	0	0	0	0.0	0	0	0	0
WASCO	1	0	0	0	100.0	0	7	0	8
WASHINGTON	35	13	6	1	63.6	1	133	0	188
	1			0		0		0	
WHEELER		0	0		100.0		26		25
YAMHILL	7	70	2	0	77.8	0	26	0	35
UNASSIGNED TOTAL	392	70 242	162	3	0.0 49.1	0 26	1,840	0	72 2,662

Offender Status Change Report - January through June 2003 Parole and Post Prison Supervision - Medium Initial Risk Score

	Positive		Negativ	e		Neu	itral		
County		Inmate	Local Control	Discharge	Pct. Positive	Closed	Parole	Moved to Outcount	Total
BAKER	1	1	0	0	50.0	0	6	0	8
BENTON	6	0	1	0	85.7	0	22	0	29
CLACKAMAS	27	3	8	0	71.1	1	119	0	158
CLATSOP	3	2	0	1	50.0	0	30	0	35
COLUMBIA	0	3	2	0	0.0	0	17	0	22
COOS	9	2	1	0	75.0	0	41	0	53
CROOK	0	2	0	0	0.0	0	14	0	16
CURRY	2	0	0	0	100.0	0	13	0	15
DESCHUTES	15	4	6	0	60.0	1	114	0	140
DOUGLAS	15	1	1	0	88.2	1	72	0	90
GRANT	0	0	0	0	0.0	0	1	0	1
HARNEY	1	0	0	0	100.0	0	4	0	5
HOOD RIVER	3	0	0	0	100.0	0	1	0	4
JACKSON	18	1	12	0	58.1	2	72	0	105
JEFFERSON	3	1	1	0	60.0	0	11	0	16
JOSEPHINE	14	3	1	2	70.0	2	79	0	99
KLAMATH	9	3	1	0	69.2	1	51	0	65
LAKE	1	0	0	0	100.0	1	4	0	6
LANE	46	9	14	0	66.7	3	235	0	307
LINCOLN	5	1	2	0	62.5	0	32	0	40
LINN	13	4	2	1	65.0	0	122	0	141
MALHEUR	5	1	9	0	33.3	0	17	0	32
MARION	35	16	12	0	55.6	2	278	0	343
MORROW	0	1	1	0	0.0	0	4	0	6
MULTNOMAH	144	40	42	0	63.7	7	624	0	857
Multnomah Central Office	21	4	7	0	65.6	2	51	0	85
Multnomah Centralized Intake	2	4	5	0	18.2	0	171	0	182
Multnomah Clean Court	0	0	2	0	0.0	0	2	0	4
Multnomah DUII Unit	1	0	0	0	100.0	0	5	0	6
Multnomah Domestic Violence Unit	3	0	4	0	42.9	0	13	0	20
Multnomah East Office	15	8	3	0	57.7	1	61	0	88
Multnomah Family Services Unit	2	0	0	0	100.0	0	6	0	8
Multnomah Gresham Office	31	6	2	0	79.5	0	56	0	95
Multnomah Low Limited Risk Response Team	17	1	0	0	94.4	1	49	0	68
Multnomah North Office	33	15	5	0	62.3	1	132	0	186
Multnomah Peninsula Office	4	0	3	0	57.1	2	22	0	31
Multnomah Southeast	0	0	0	0	0.0	0	0	0	
Multnomah West Office	15	2	11	0	53.6	0	56	0	84
POLK	6	2	4	1	46.2	0	16	0	28
SHERMAN	0	0	0	0	0.0	0	0	0	
TILLAMOOK	0	0	0	0	0.0	1	16	0	17
UMATILLA	7	1	6	0	50.0	0	32	0	46
UNION	4	0	1	0	80.0	0	22	0	27
WALLOWA	0	0	0	0	0.0	0	1	0	1
WASCO	3	1	1	0	60.0	0	10	0	15
WASHINGTON	23	4	8	2	62.2	0	193	0	228
WHEELER	0	0	0	0	0.0	0	1	0	
YAMHILL	12	2	2	0	75.0	2	44	0	62
UNASSIGNED	0	15	0	0	0.0	0	1	0	16
TOTAL	574	163	180	7	62.1	31	2,943	0	3,891

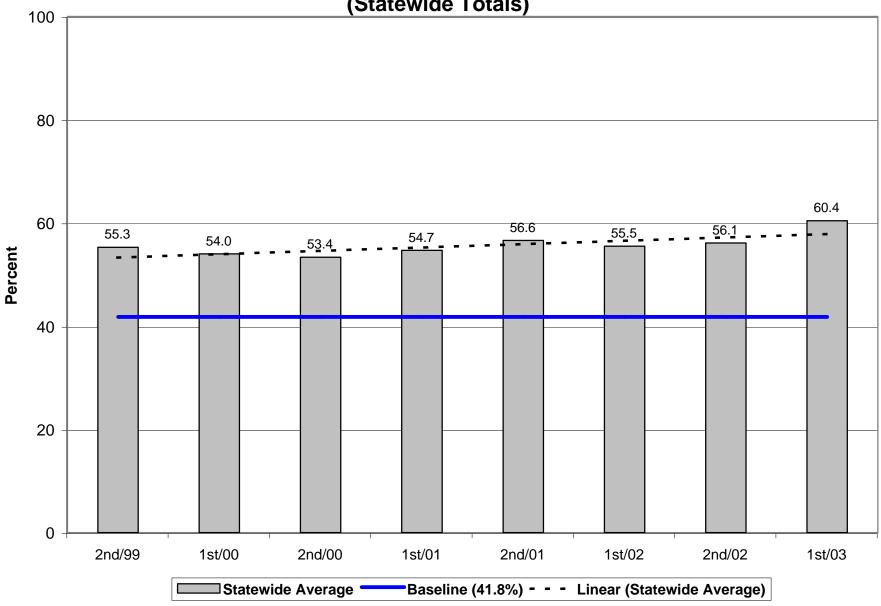
Offender Status Change Report - January through June 2003 Parole and Post Prison Supervision - Low Initial Risk Score

	Positive		Negativ	e		Neu	ıtral		
County		Inmate	Local Control	Discharge	Pct. Positive	Closed	Parole	Moved to Outcount	Total
BAKER	4	1	0	0	80.0	0	20	0	25
BENTON	0	0	0	0	0.0	1	36	0	37
CLACKAMAS	31	5	4	0	77.5	0	185	0	225
CLATSOP	6	0	1	0	85.7	0	54	0	61
COLUMBIA	1	1	1	0	33.3	0	37	0	40
COOS	15	1	1	0	88.2	1	43	0	61
CROOK	1	0	0	0	100.0	0	15	0	16
CURRY	6	1	0	1	75.0	0	15	0	22
DESCHUTES	18	2	4	0	75.0	2	116	0	142
DOUGLAS	7	4	2	0	53.8	1	84	0	98
GILLIAM	0	0	0	0	0.0	0	2	0	2
GRANT	0	0	0	0	0.0	0	3	0	3
HARNEY	1	0	0	0	100.0	2	6	0	9
HOOD RIVER	0	0	0	0	0.0	0	12	0	12
JACKSON	11	1	6	0	61.1	3	129	0	150
JEFFERSON	1	0	0	0	100.0	0	25	0	26
JOSEPHINE	16	9	2	0	59.3	0	119	0	146
KLAMATH	5	3	0	0	62.5	0	50	0	58
LAKE	0	0	0	0	0.0	0	6	0	6
LANE	53	5	14	0	73.6	2	277	0	351
LINCOLN	3	3	2	0	37.5	1	45	0	54
LINN	6	4	5	0	40.0	0	130	0	145
MALHEUR	6	1	9	0	37.5	1	53	0	70
MARION	41	15	5	1	66.1	2	325	0	388
MORROW	0	0	0	0	0.0	0	9	0	9
MULTNOMAH	146	30	27	0	71.9	14	797	0	1,014
Multnomah Central Office	16	0	4	0	80.0	6	94	0	120
Multnomah Centralized Intake	0	9	3	0	0.0	0	156	0	168
Multnomah Clean Court	0	0	1	0	0.0	0	1	0	2
Multnomah DUII Unit	1	0	1	0	50.0	0	11	0	13
Multnomah Domestic Violence Unit	2	0	1	0	66.7	0	20	0	23
Multnomah East Office	18	6	1	0	72.0	0	87	0	112
Multnomah Family Services Unit	2	1	1	0	50.0	0	5	0	9
Multnomah Gresham Office	35	4	4	0	81.4	0	99	0	142
Multnomah Low Limited Risk Response Team	16	0	0	0	100.0	1	64	0	81
Multnomah North Office	32	5	7	0	72.7	5	149	0	198
Multnomah Peninsula Office	7	1	0	0	87.5	1	15	0	24
Multnomah West Office	17	4	4	0	68.0	1	96		
POLK	2	0	2	1	40.0	0	45	0	49
SHERMAN	0	0	0	0	0.0	0	5	0	
TILLAMOOK	6	1	0	0	85.7	1	30	0	38
UMATILLA	11	3	2	0	68.8	1	55	0	72
UNION	4	1	1	0	66.7	0	22	0	
WALLOWA	0	0	0	0	0.0	0	1	0	1
	1	0	0	0	100.0	0	19	0	
WASCO WASHINGTON	20	4	3	0		1		0	272
WASHINGTON					74.1		244		
YAMHILL	7	5	0	0	58.3	1	53	0	66
UNASSIGNED TOTAL	575	10 140	118	3	0.0 68.8	0 48	3,864	0 0	4,745

Offender Status Change Report - January through June 2003 Parole and Post Prison Supervision - No Initial Risk Score

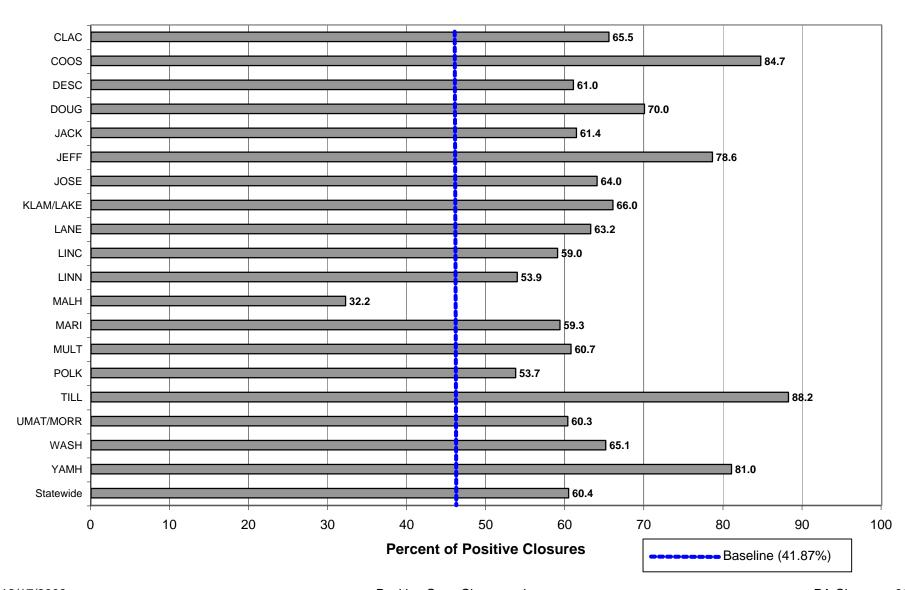
	Positive		Negativ	e		Neu	ıtral		
County		Inmate	Local Control	Discharge	Pct. Positive	Closed	Parole	Moved to Outcount	Total
BAKER	3	1	0	0	75.0	0	12	0	16
BENTON	9	2	4	0	60.0	0	43	0	58
COMPACT	0	0	0	0	0.0	0	3	0	3
CLACKAMAS	32	11	6	0	65.3	0	148	0	197
CLATSOP	7	0	2	0	77.8	0	39	0	48
COLUMBIA	8	2	2	0	66.7	1	44	0	57
COOS	20	0	2	0	90.9	2	51	0	75
CROOK	2	1	0	0	66.7	0	31	0	34
CURRY	4	0	0	0	100.0	0	9	0	13
DESCHUTES	21	7	7	0	60.0	1	101	0	137
DOUGLAS	28	8	3	0	71.8	1	120	0	160
GILLIAM	1	0	0	0	100.0	0	2	0	3
GRANT	2	0	0	0	100.0	0	4	0	6
HARNEY	1	0	1	0	50.0	0	13	0	15
HOOD RIVER	2	0	0	0	100.0	0	7	0	9
JACKSON	43	9	20	0	59.7	1	121	0	194
JEFFERSON	5	0	1	0	83.3	0	19	0	25
JOSEPHINE	19	3	2	1	76.0	0	61	0	85
KLAMATH	10	2	1	0	76.9	1	58	0	72
	0	0	1	0	0.0	0	11	0	12
LAKE	83	25	31	1	59.3	2	368	0	509
LANE									
LINCOLN	13	1	5	0	68.4	1	41	0	61
LINN	19	8	7	0	55.9	0	63	0	97
MALHEUR	5	6	11	0	22.7	0	34	0	56
MARION	65	28	14	1	60.2	5	361	0	473
MORROW	2	0	0	0	100.0	0	8	0	10
MULTNOMAH	227	73	93	1	57.6	7	683	0	1,083
Multnomah CCC Parole Transition Project	0	0	0	0	0.0	0	0	0	
Multnomah Central Office	47	9	21	0	61.0	3	100_	0	180
Multnomah Centralized Intake	11	18	5	0	32.4	1	136	0	171
Multnomah Clean Court	0	0	9	0	0.0	0	3_	0	12
Multnomah DUII Unit	1	0	0	0	100.0	0	8	0	9
Multnomah Domestic Violence Unit	11	2	5	0	61.1	0	37	0	55
Multnomah East Office	29_	10	13_	0	55.8	0	87	0	139
Multnomah Family Services Unit	3	1	0	0	75.0	0	11	0	15
Multnomah Gresham Office	33_	7	7_	0	70.2	0	60	0	107
Multnomah Low Limited Risk Response Team	12	0	0	0	100.0	0	23	0	35
Multnomah North Office	45	12	20	1	57.7	2	122	0	201
Multnomah Peninsula Office	16_	6	3_	0	64.0	0	30_	0	55
Multnomah Southeast	0	0	0	0	0.0	0	1	0	1
Multnomah West Office	19_	8	10	0	51.4	1	65	0	103
POLK	10	3	4	0	58.8	0	27	0	44
SHERMAN	1	0	0	0	100.0	0	2	0	3
TILLAMOOK	8	0	1	0	88.9	1	34	0	44
UMATILLA	26	5	10	0	63.4	0	76	0	117
UNION	2	0	0	0	100.0	0	12	0	14
WALLOWA	0	0	0	0	0.0	0	2	0	2
WASCO	6	0	0	0	100.0	0	29	0	35
WASHINGTON	58	14	17	1	64.4	0	289	0	378
WHEELER	0	0	0	0	0.0	0	1	0	1
YAMHILL	21	0	0	0	100.0	1	57	0	79
			0					0	
UNASSIGNED	990	13 295	338	<u>0</u>	0.0 60.8	31	3,677	0	5,331

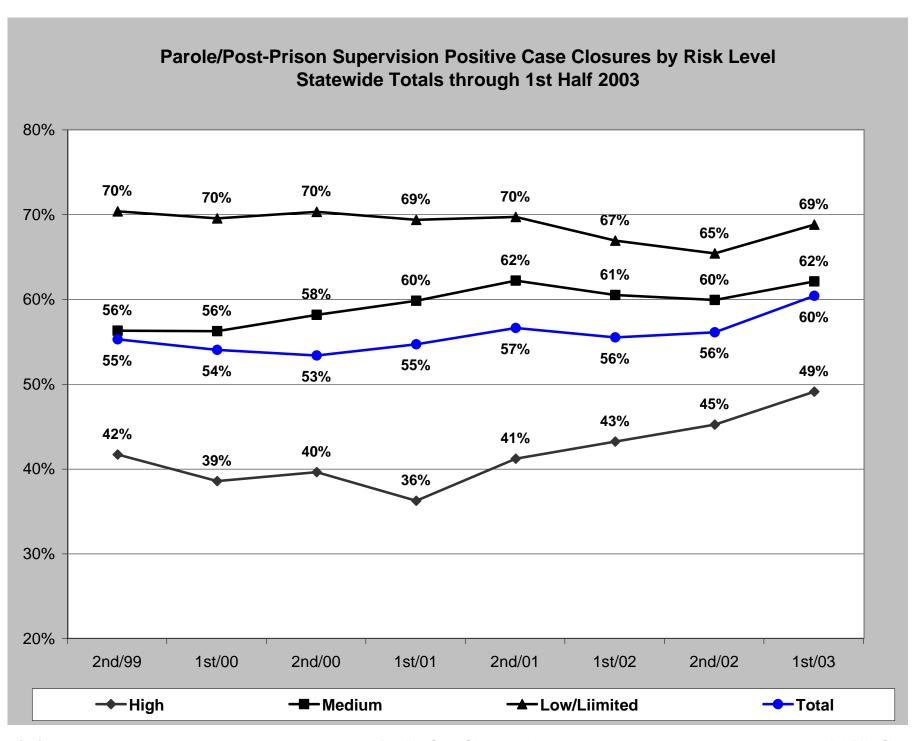
Parole/Post-Prison Supervision Positive Case Closures through 1st Half 2003 (Statewide Totals)

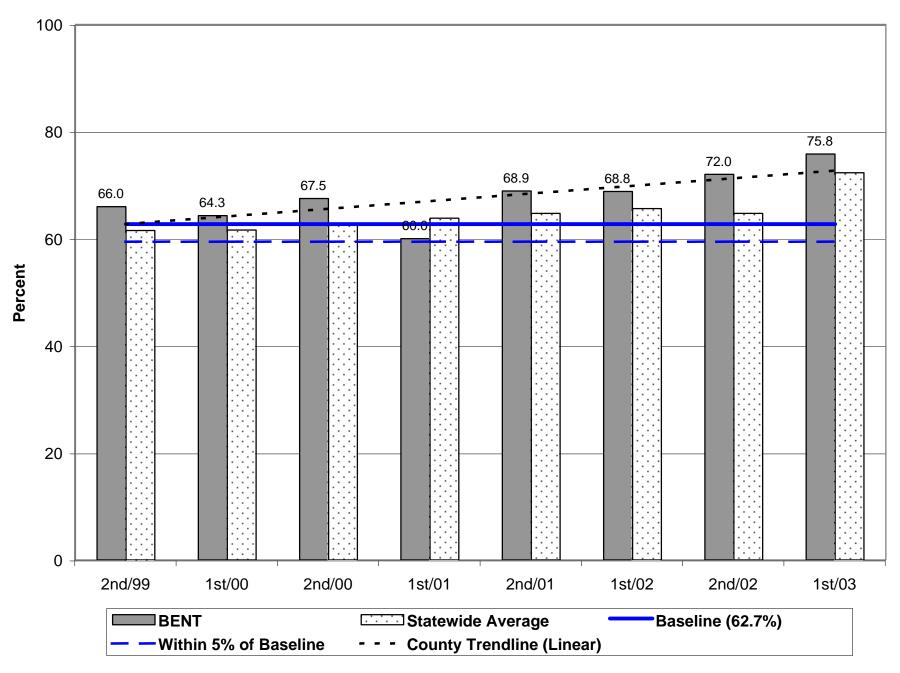


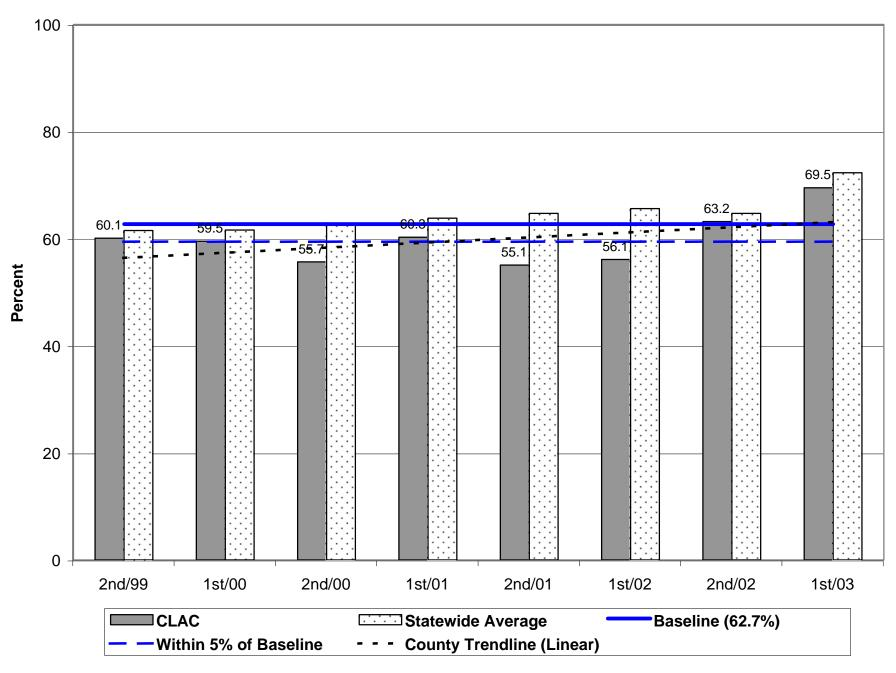
Parole/Post-Prison Supervision Positive Case Closures by County for 1st Half 2003

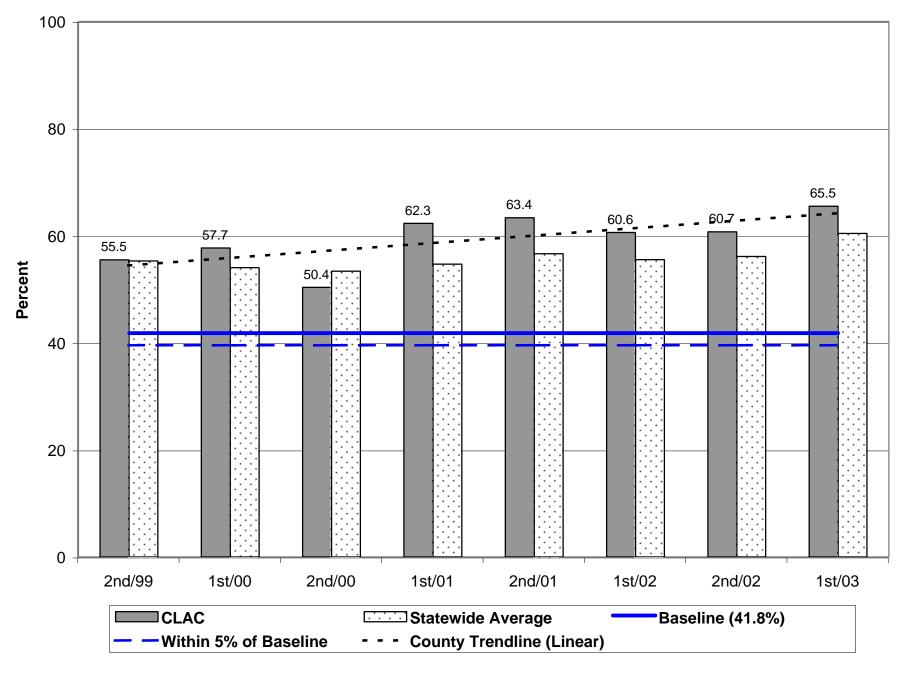
(Number of Closures >30)

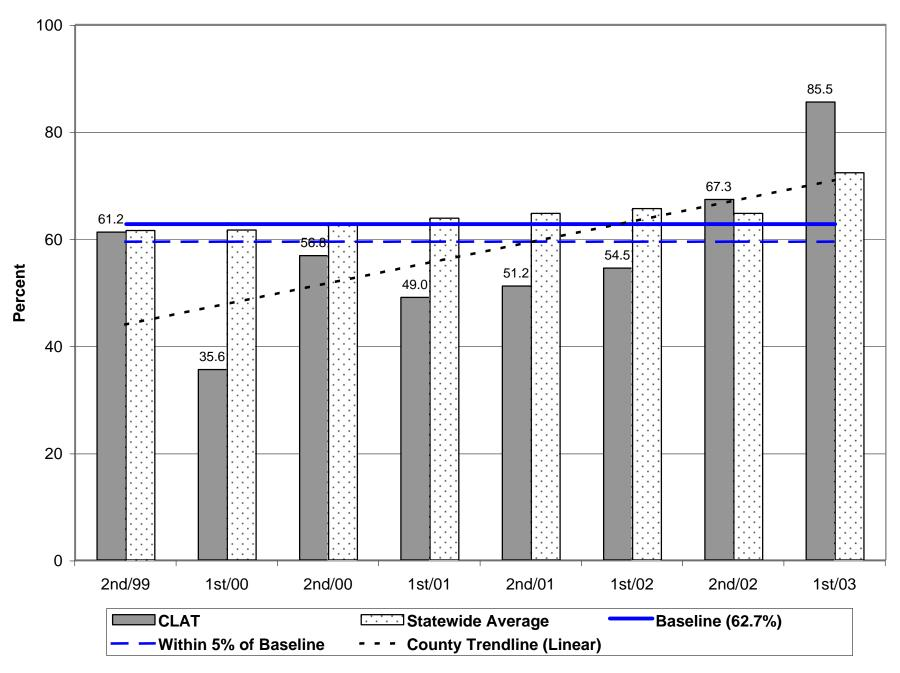


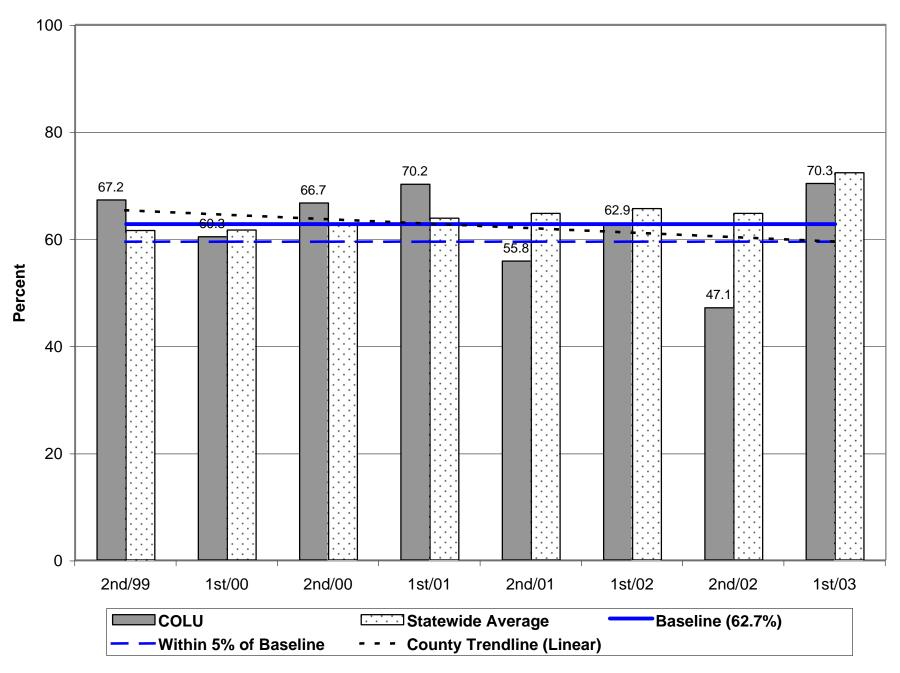


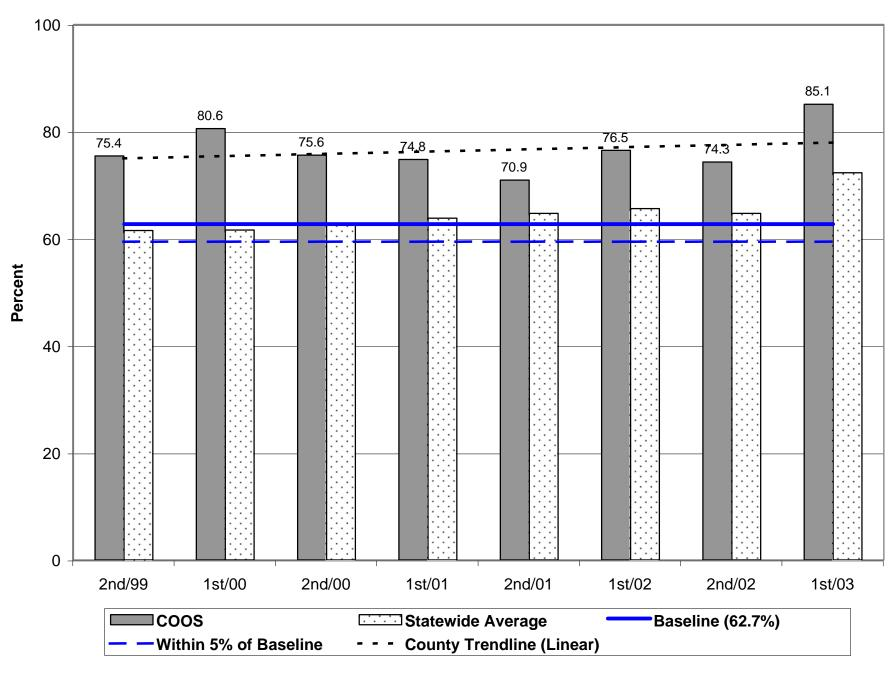


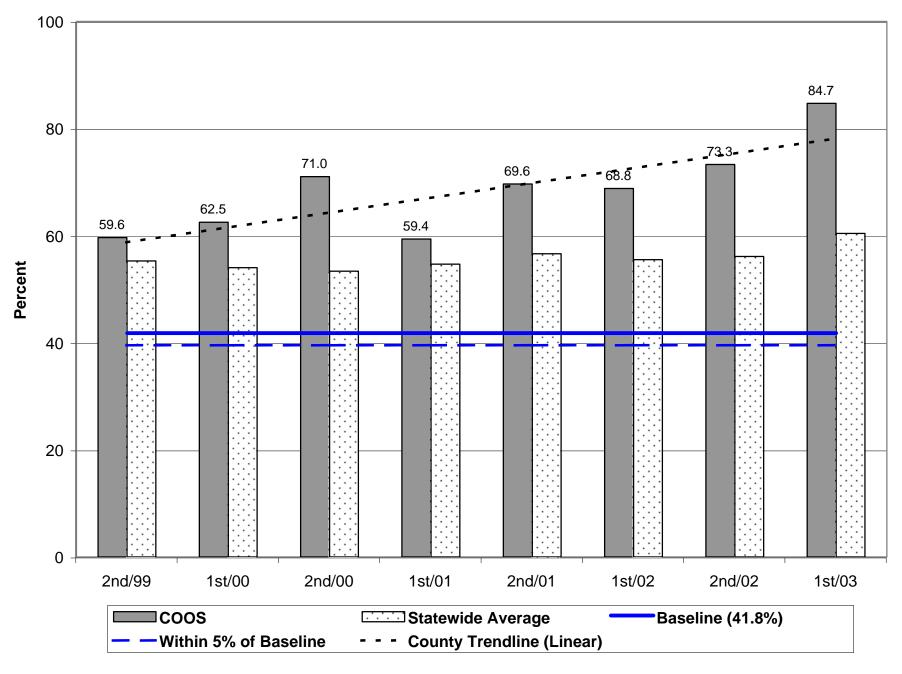


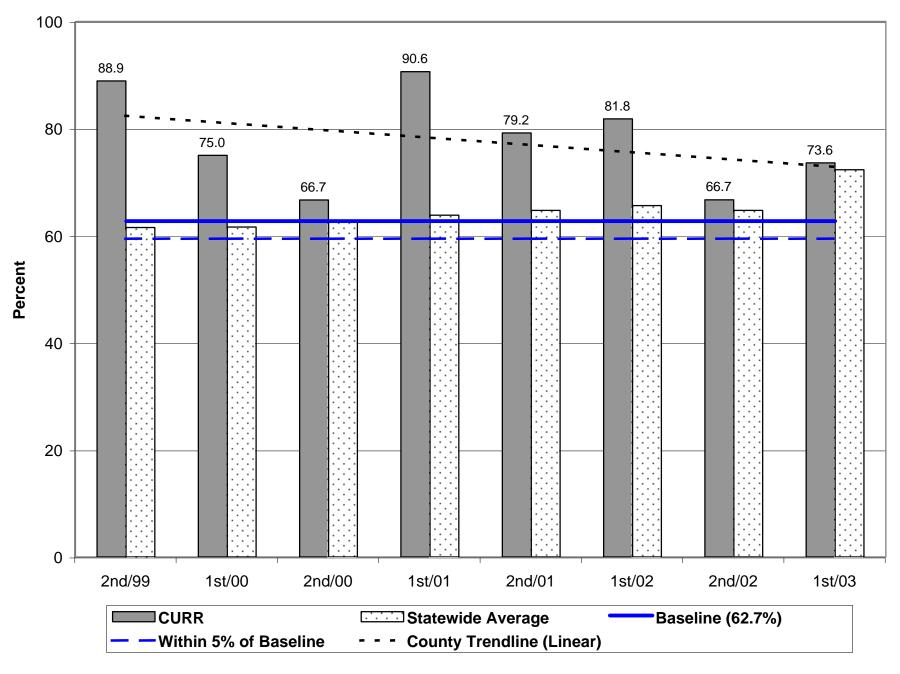


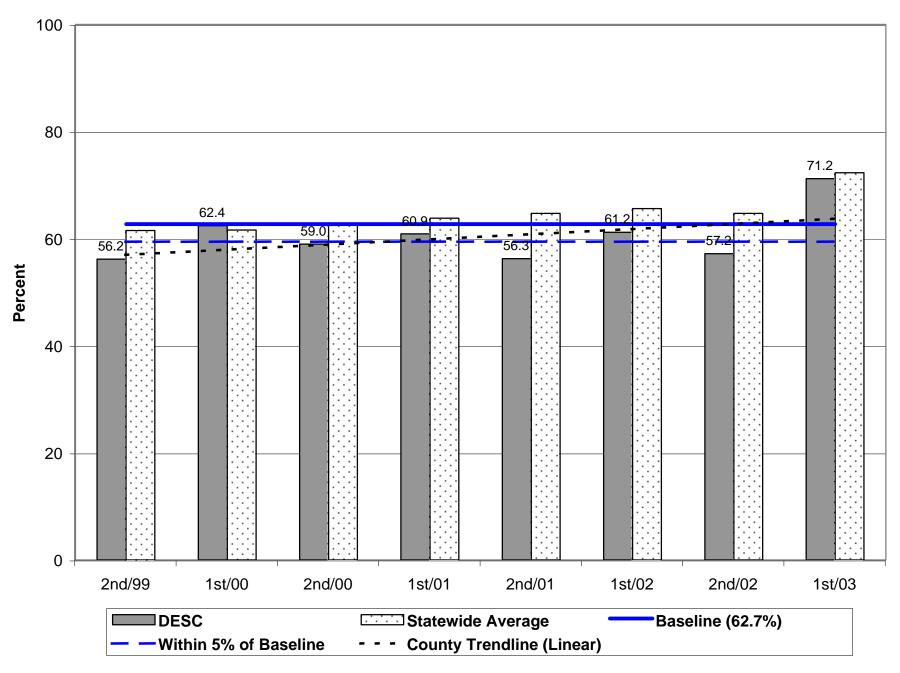


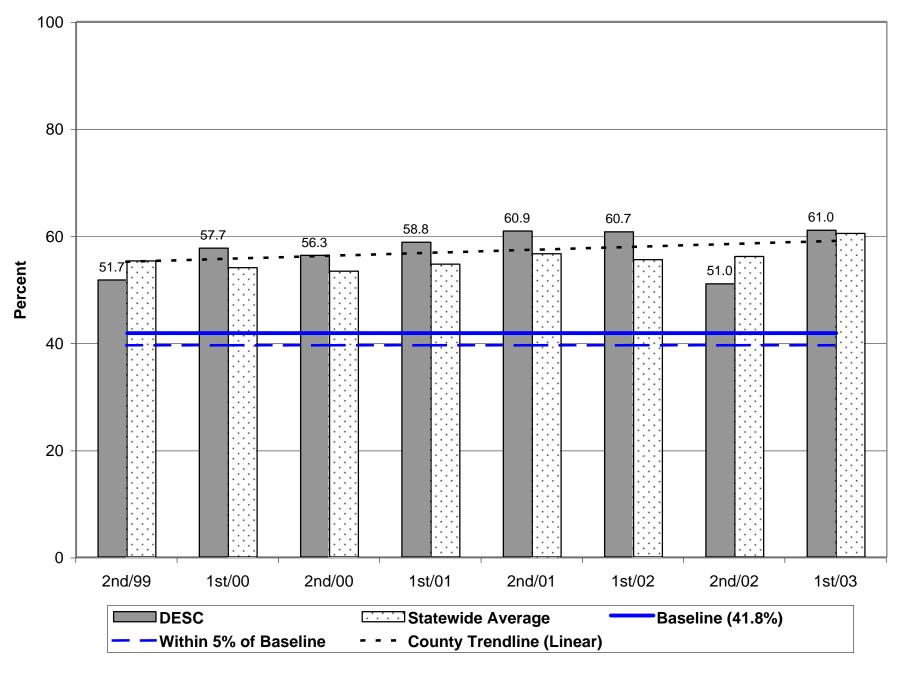


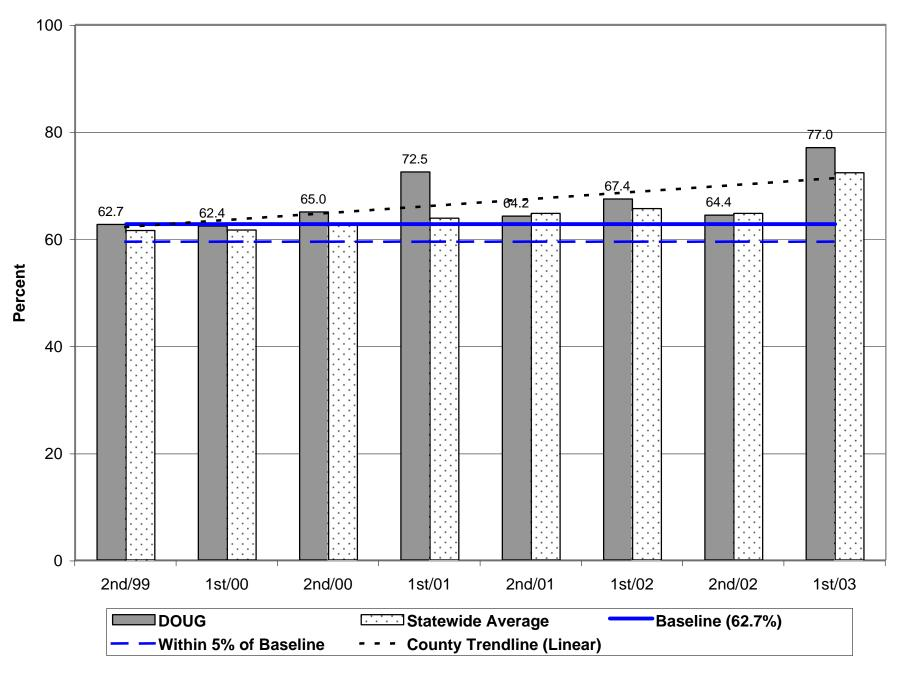


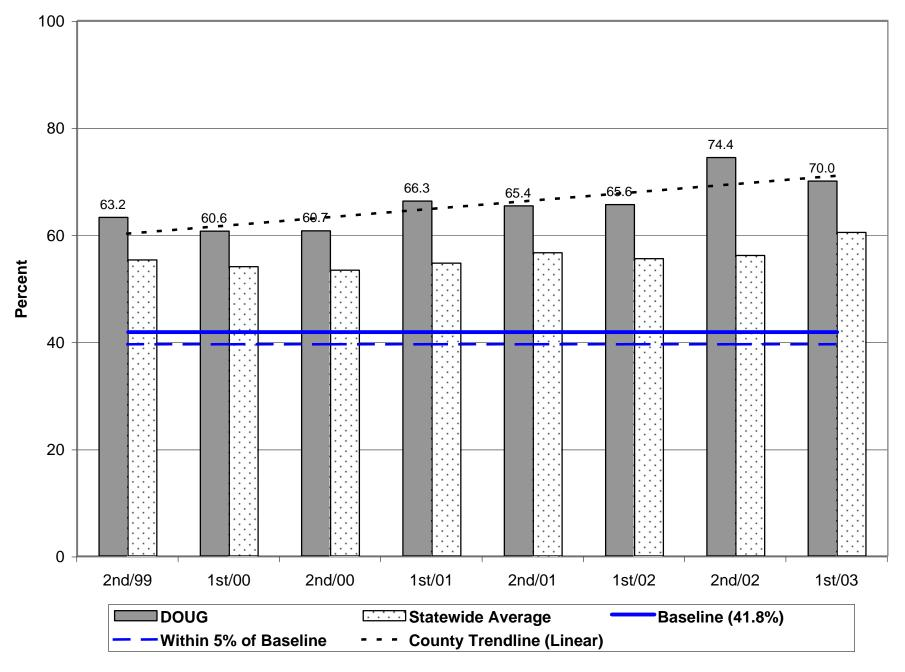


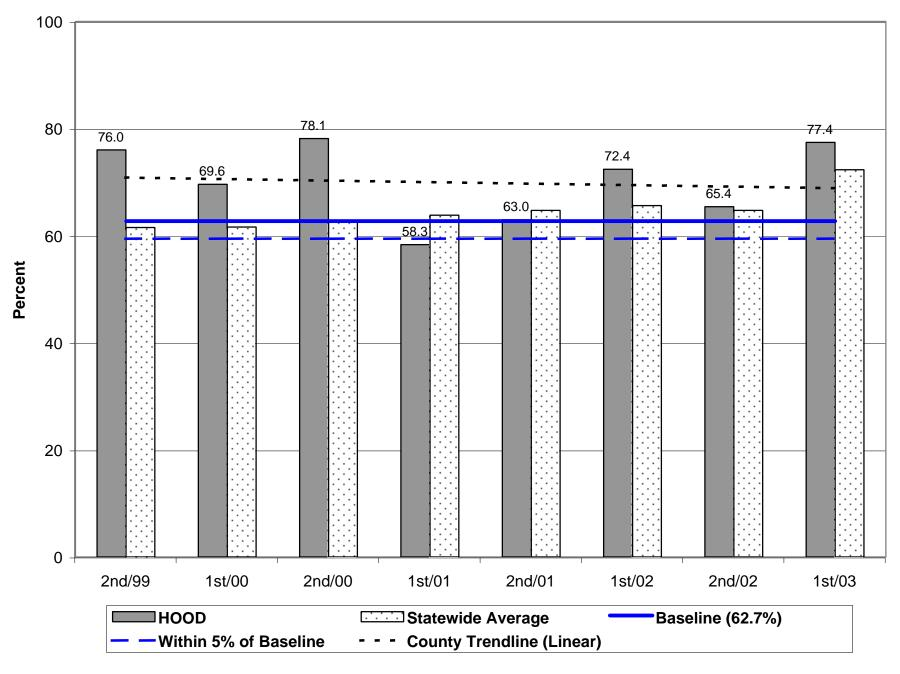


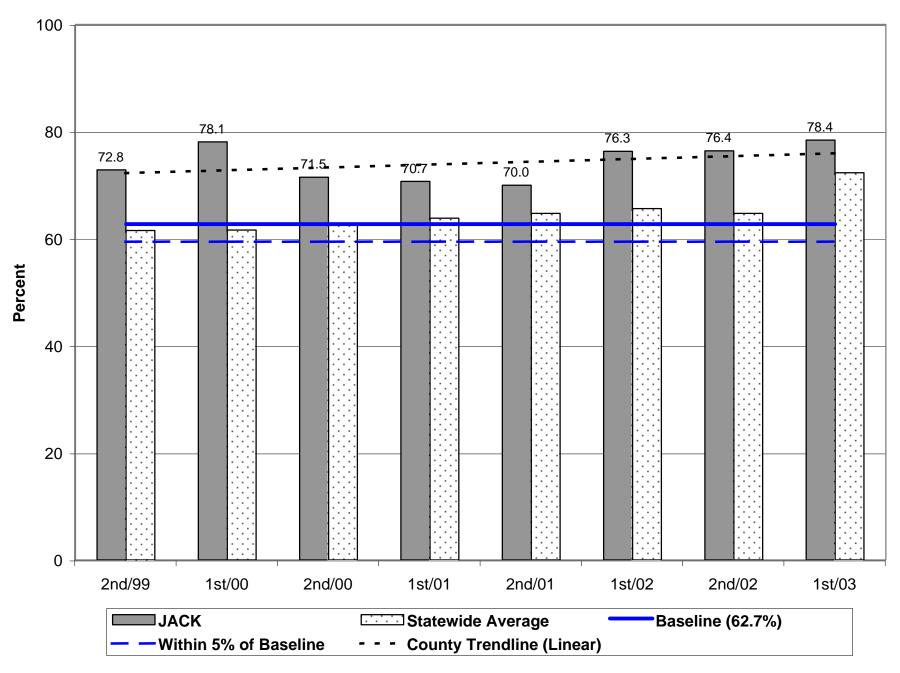


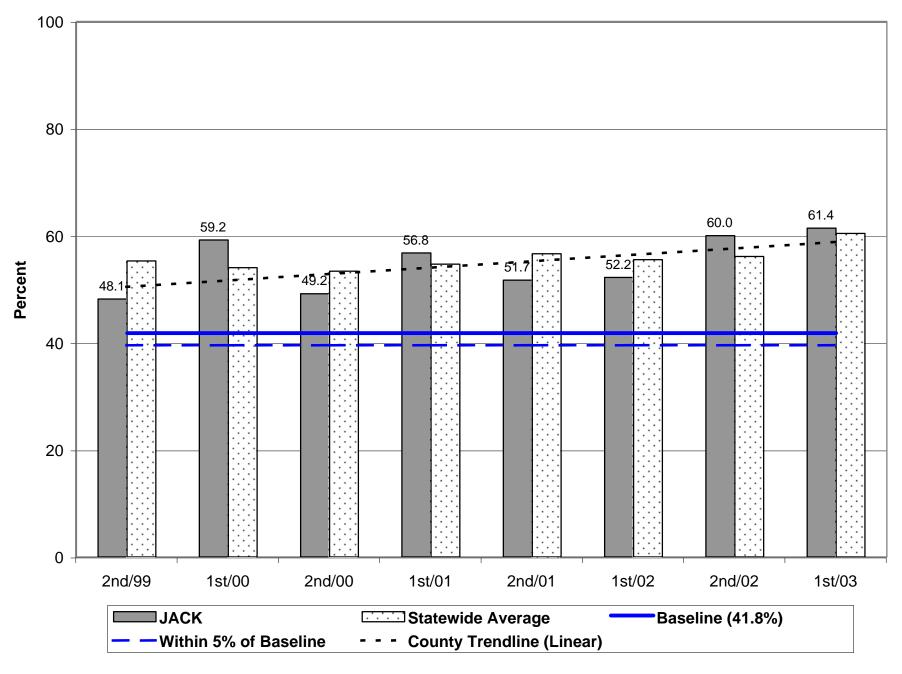


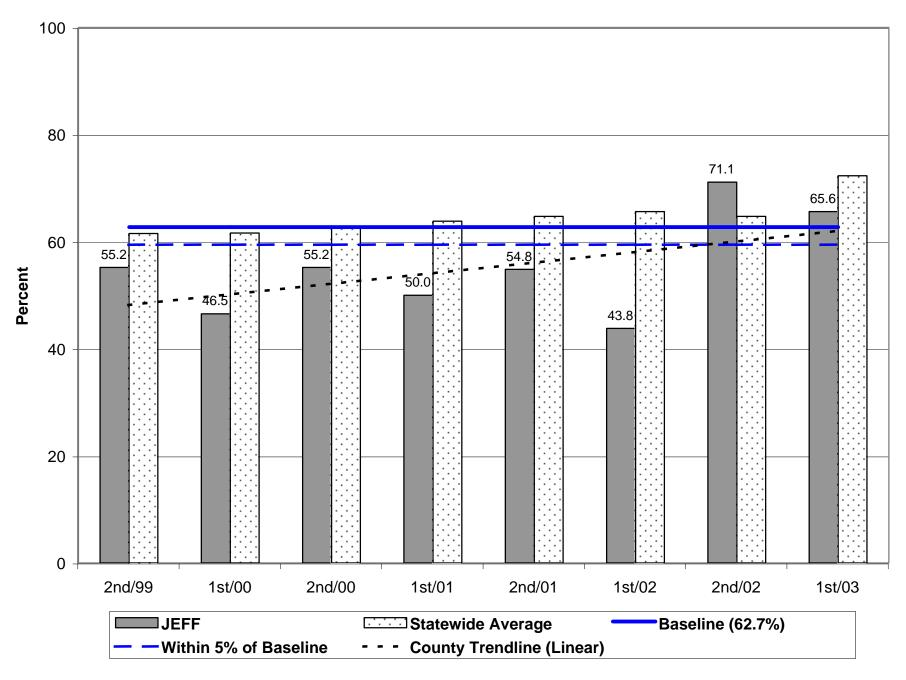


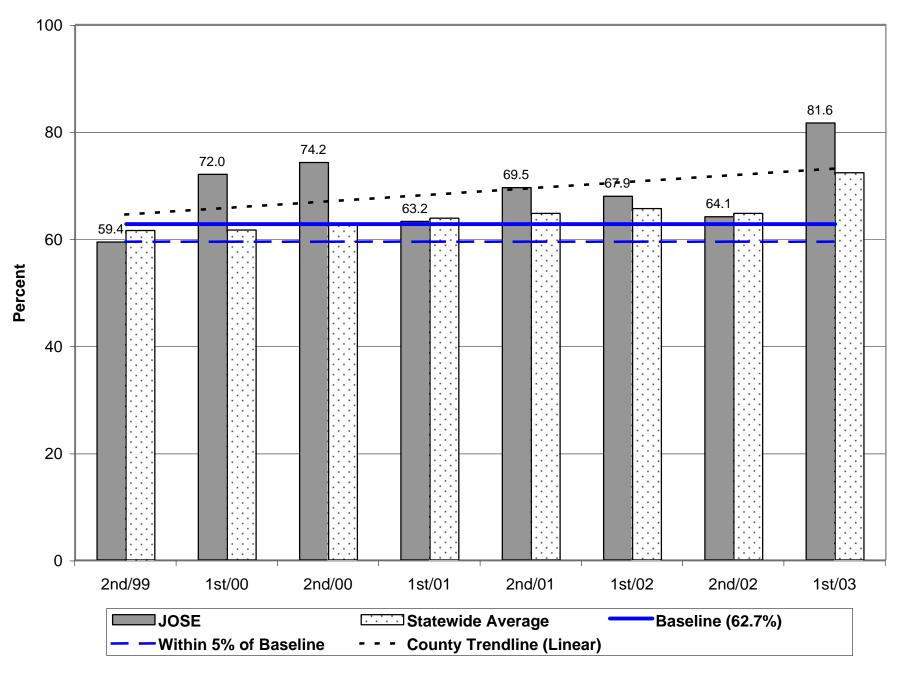


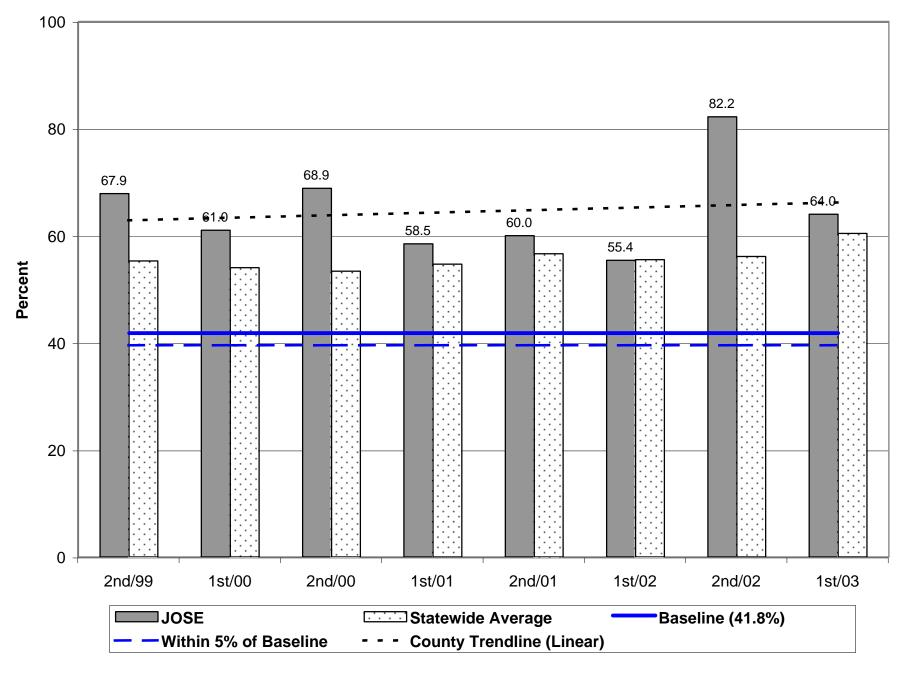


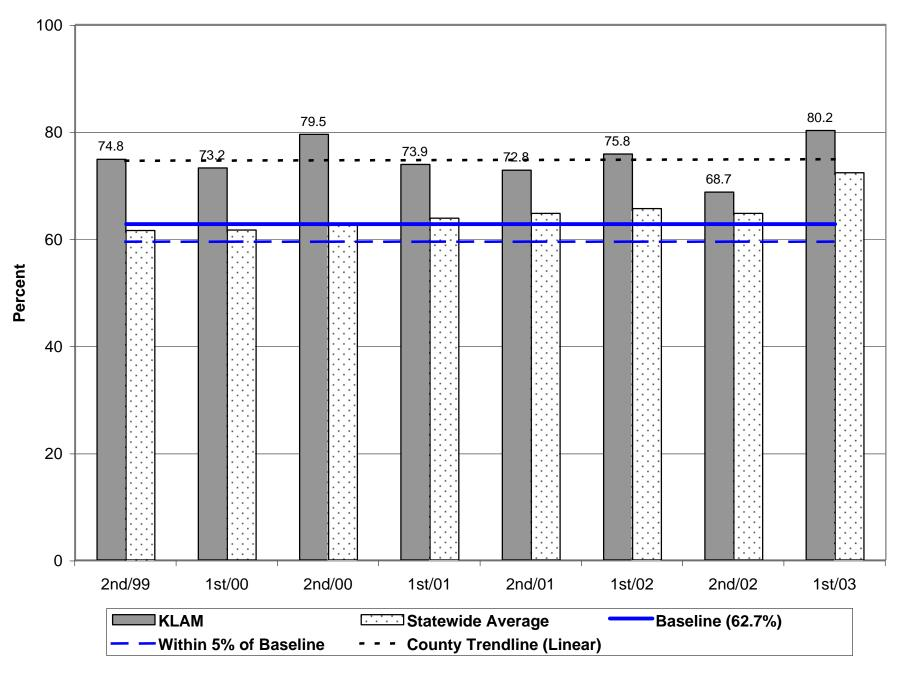


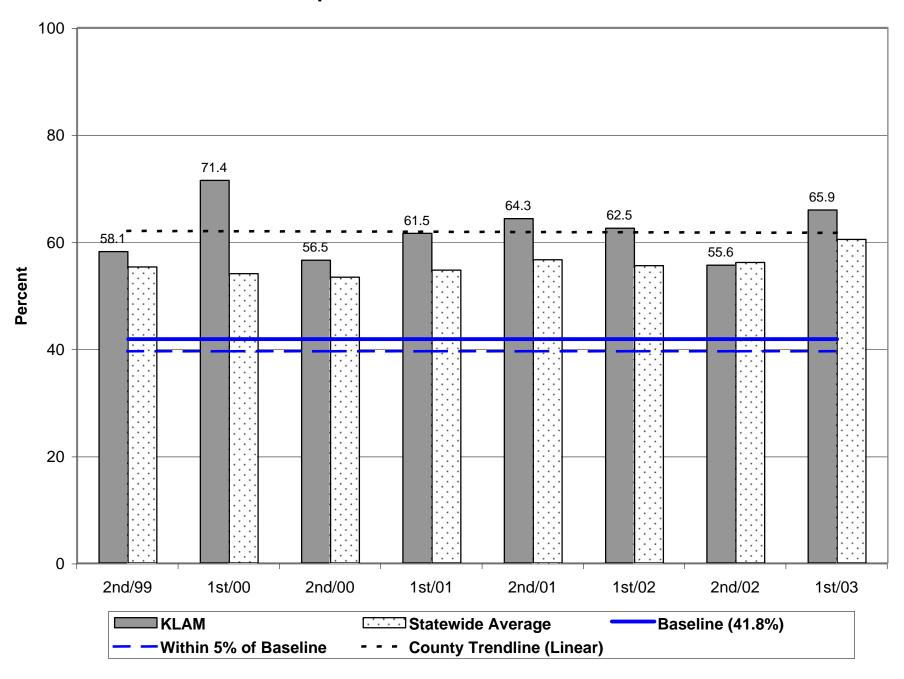


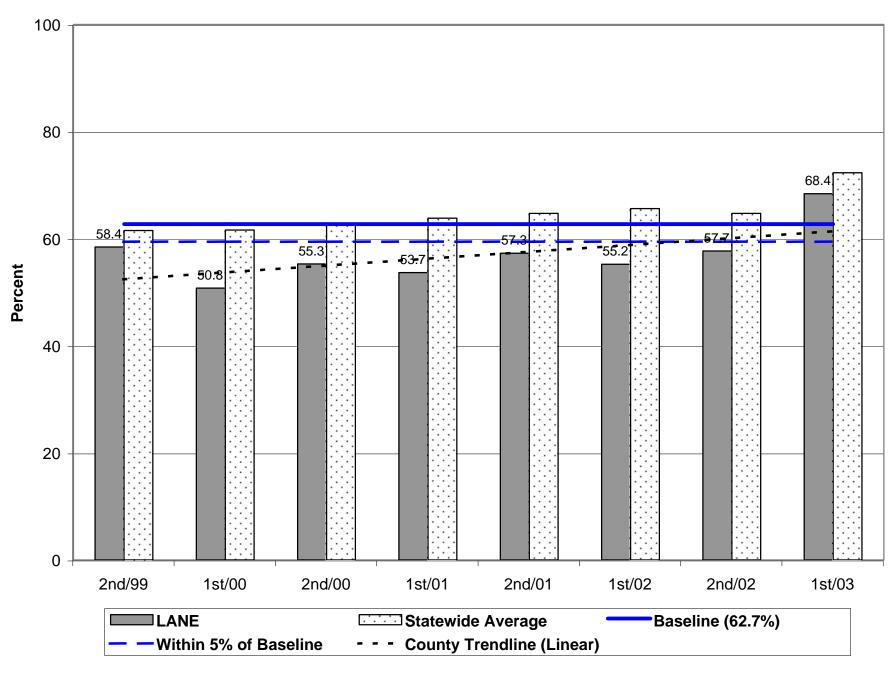


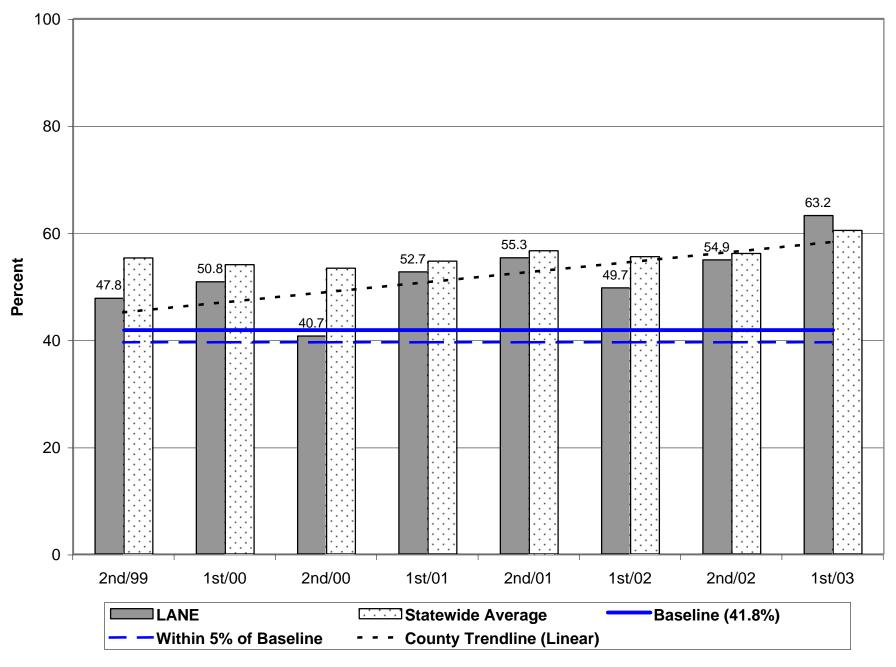


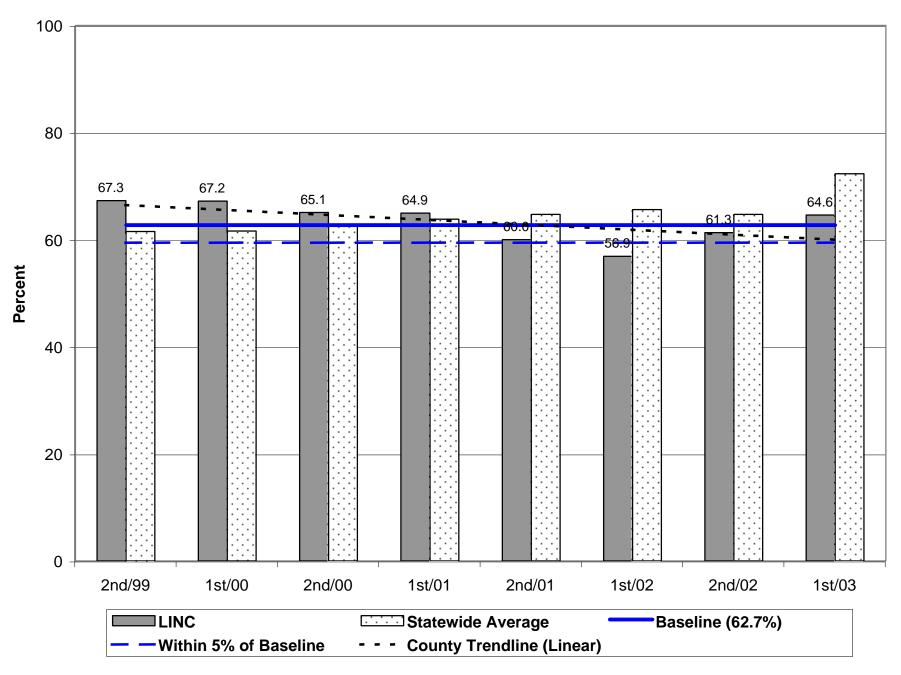


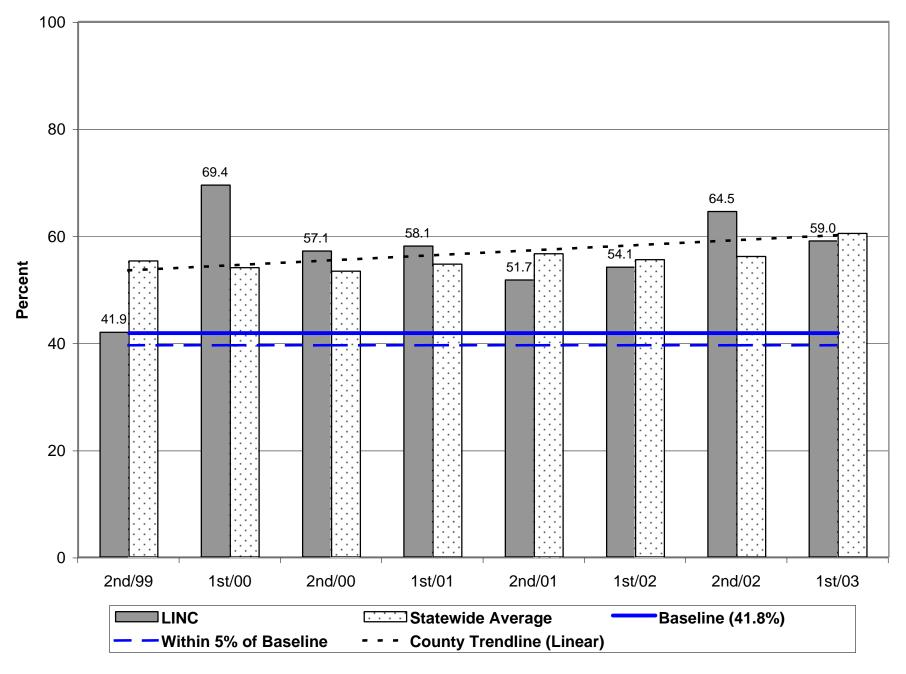


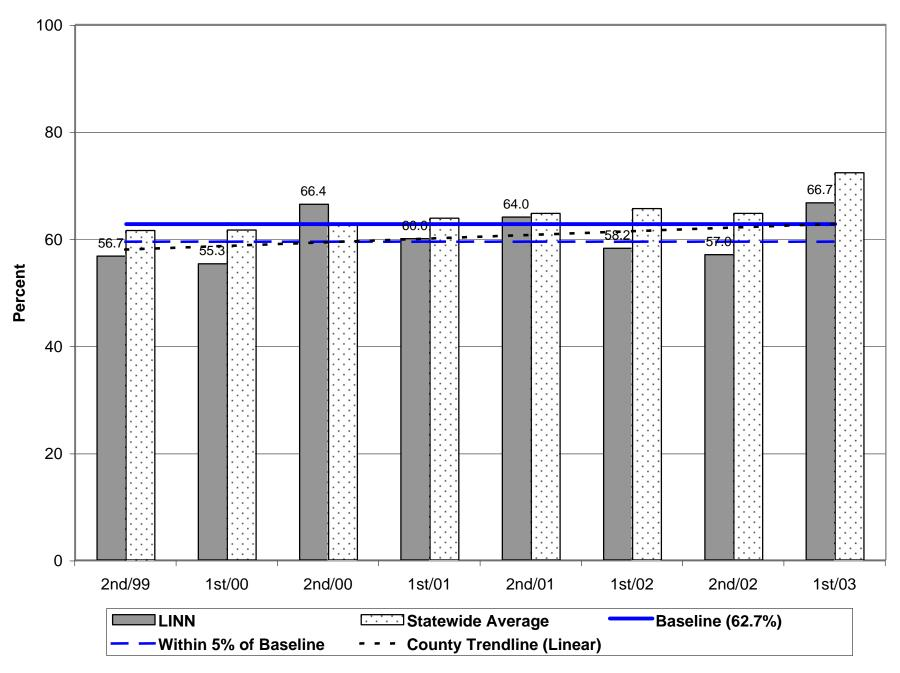


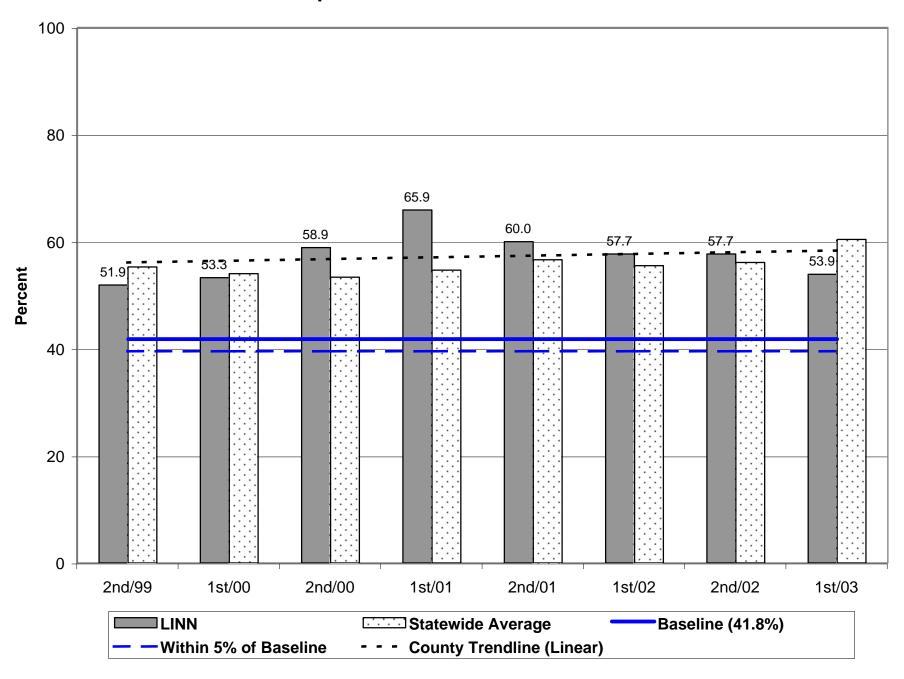


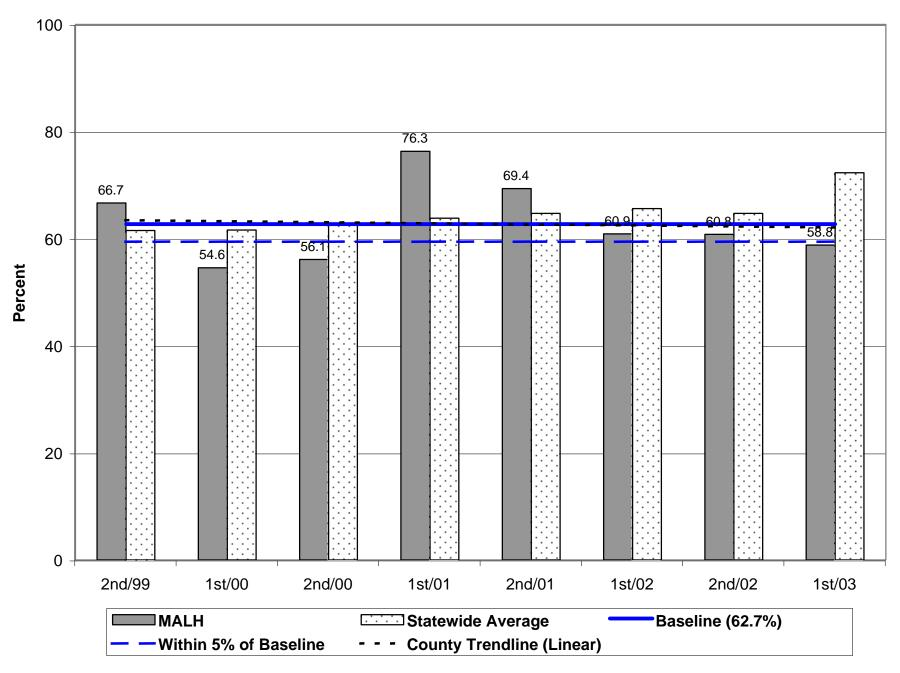


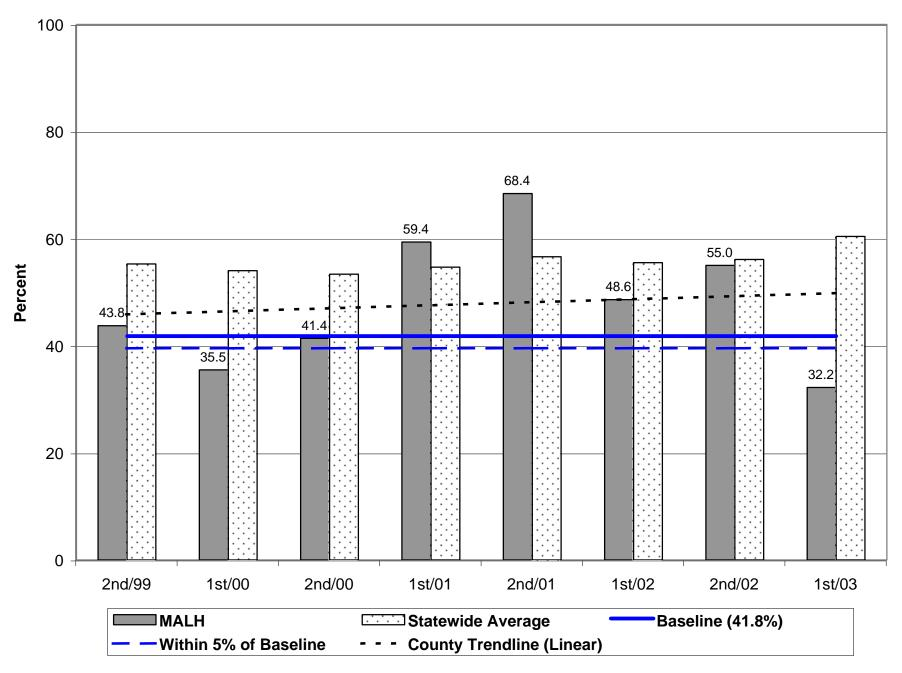


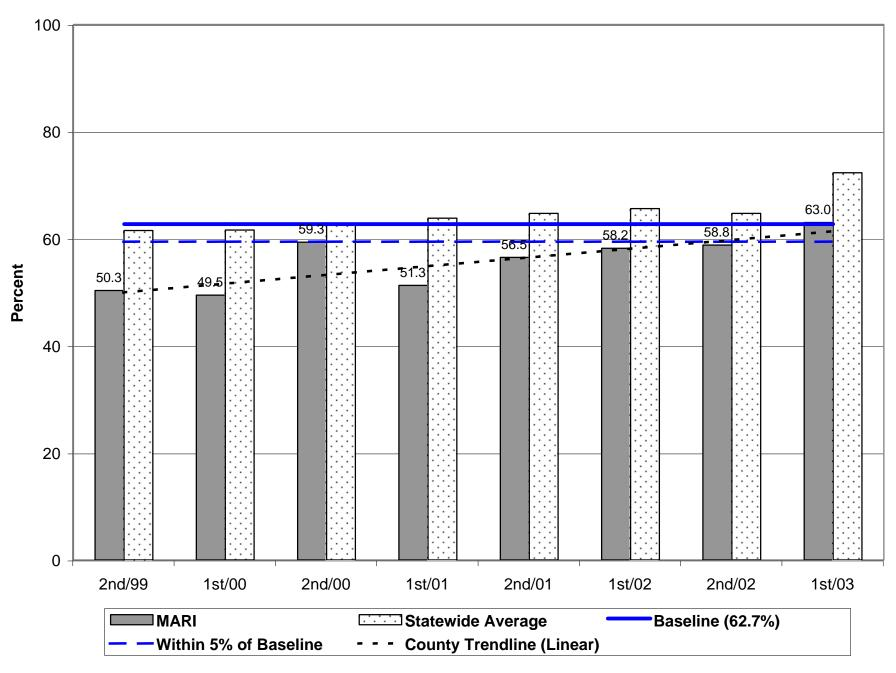


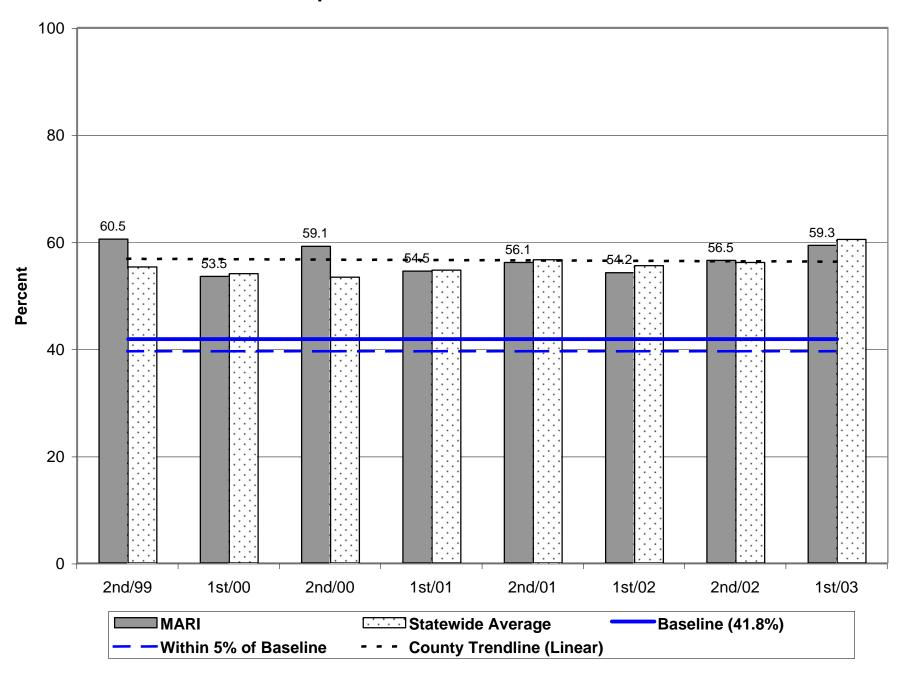


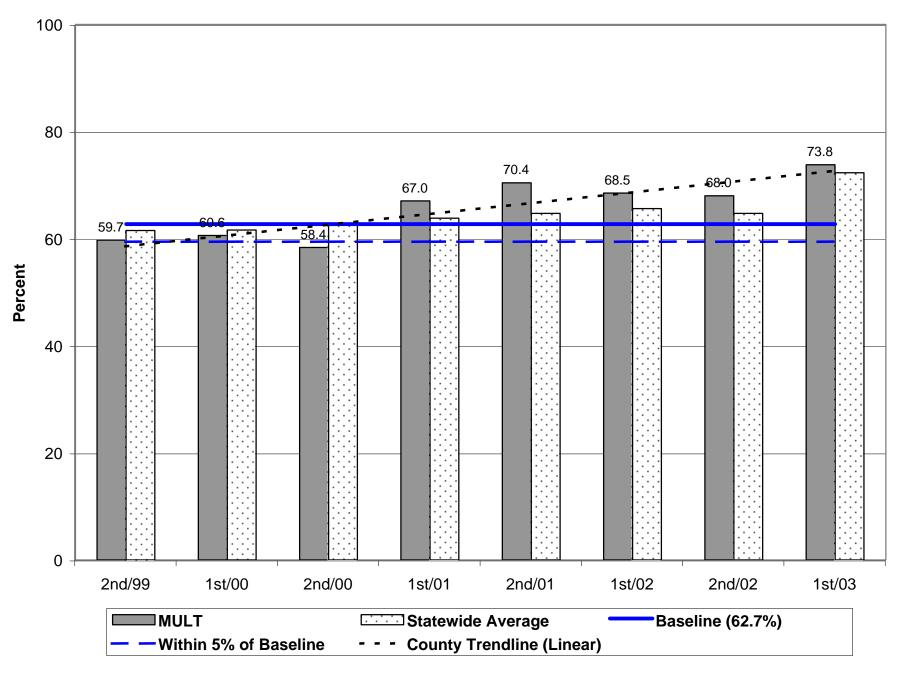


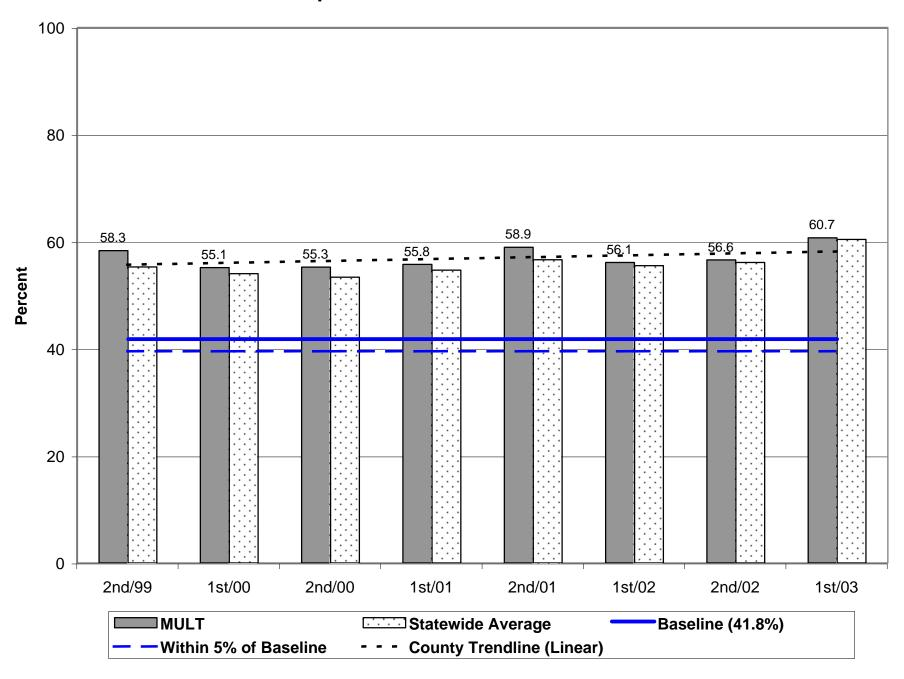


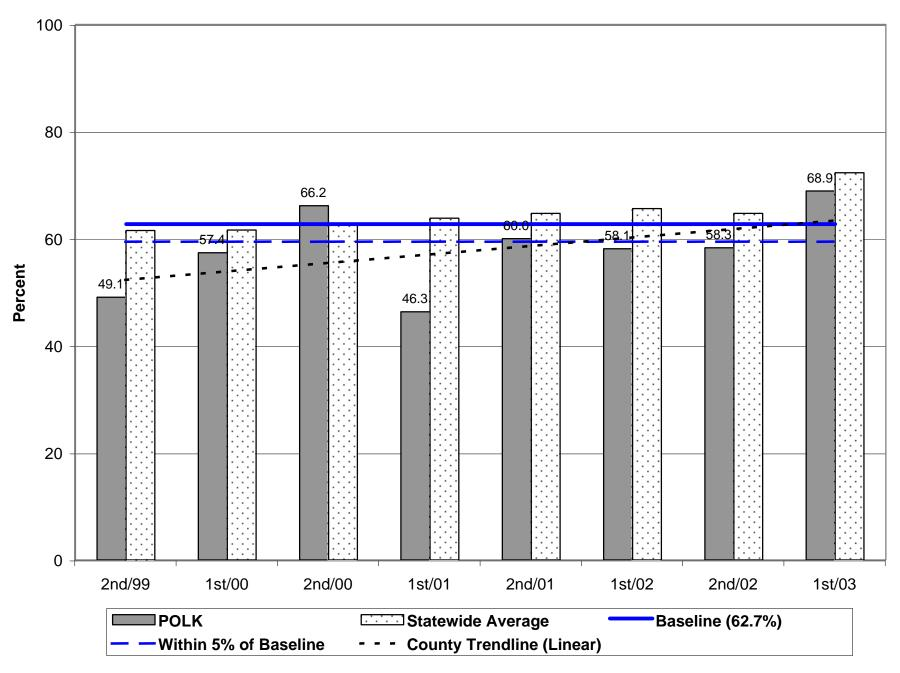


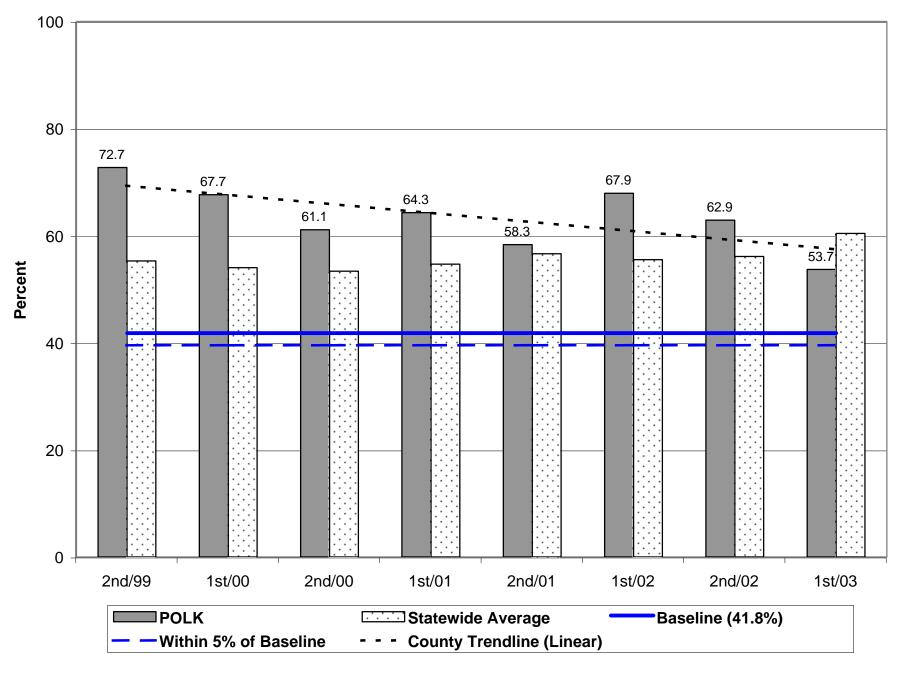


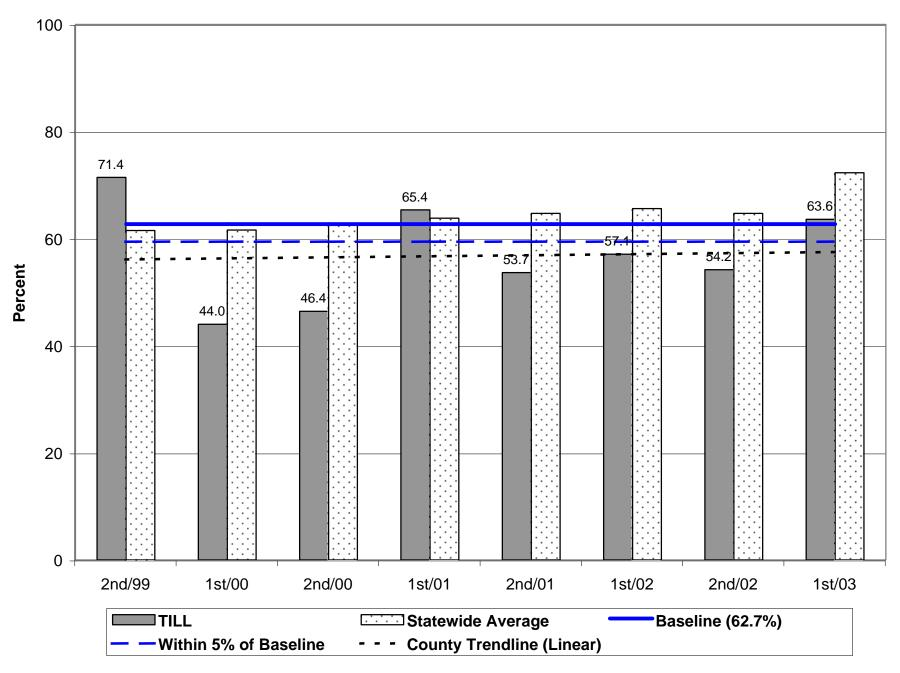


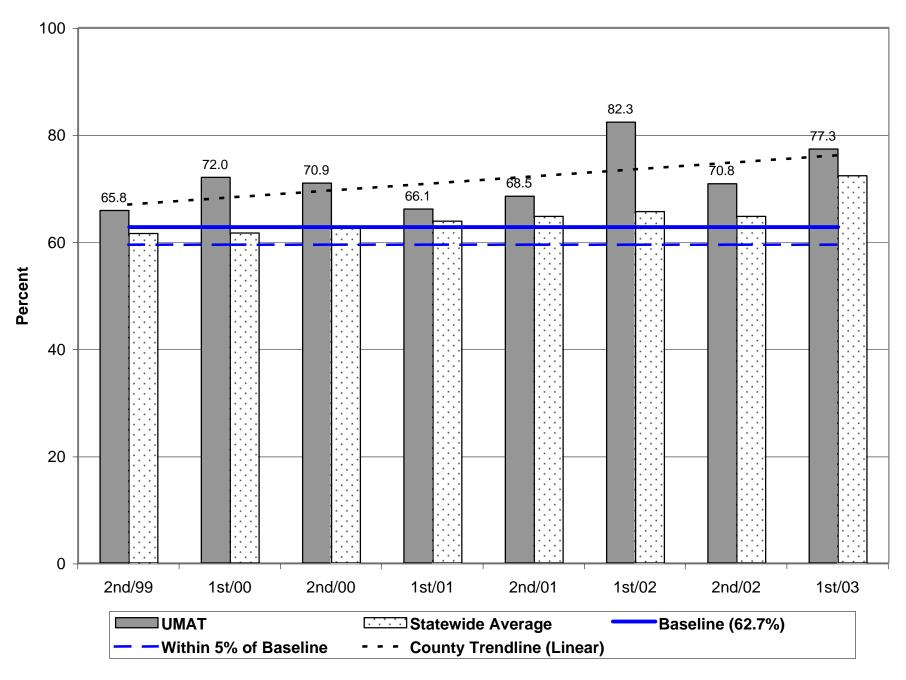




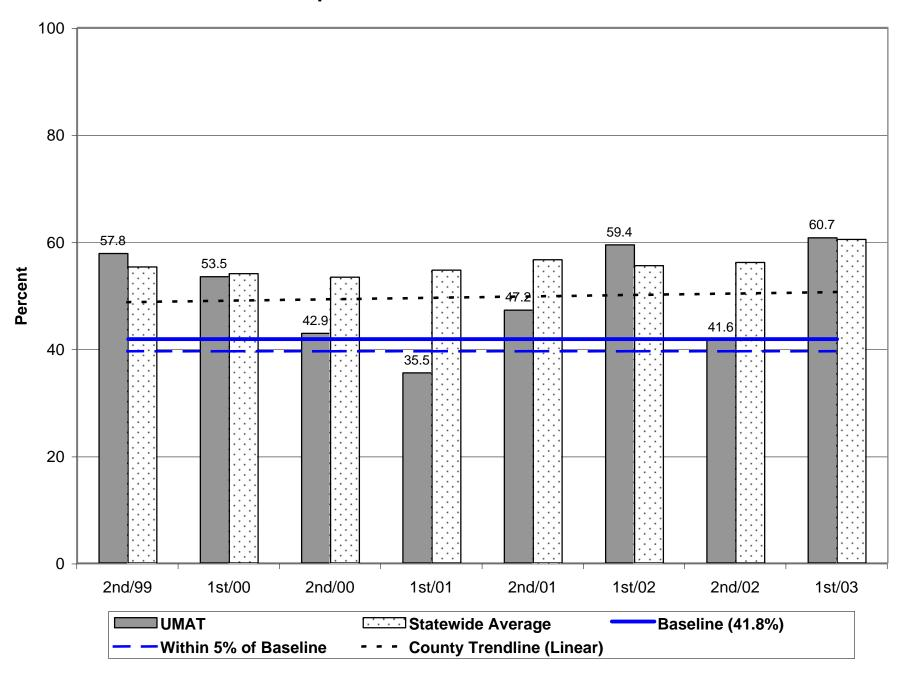


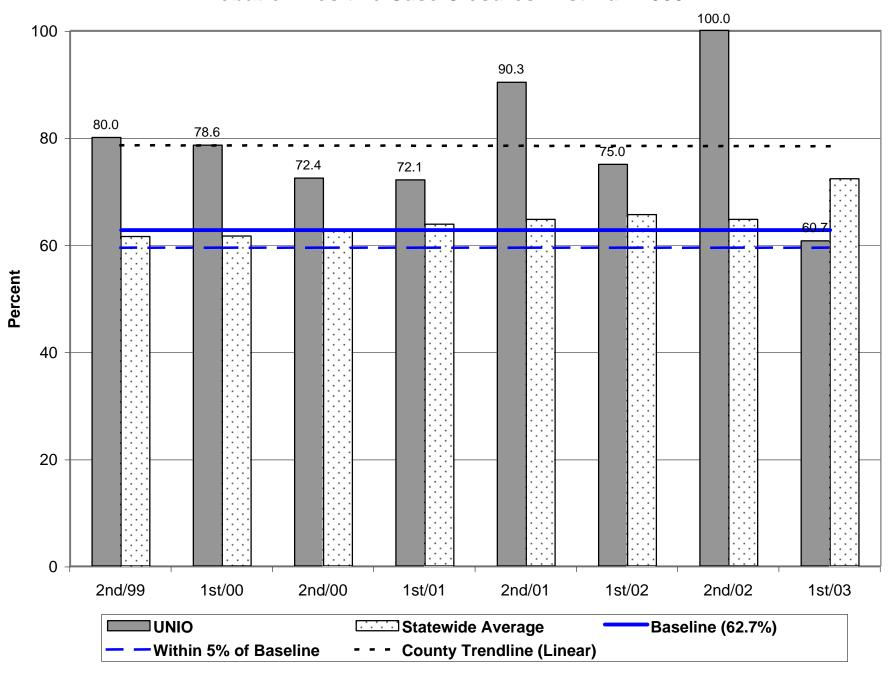


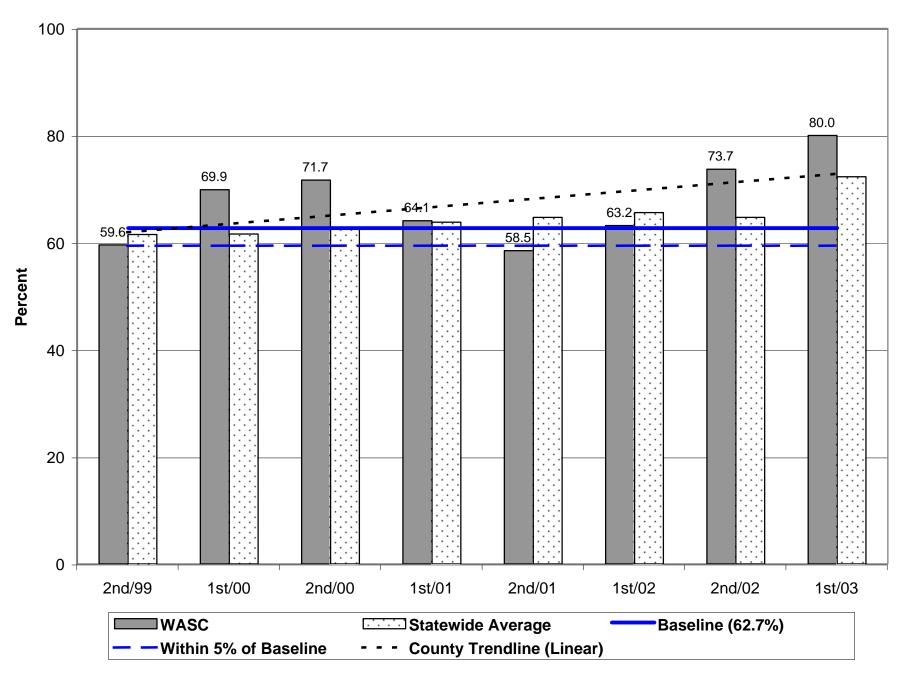


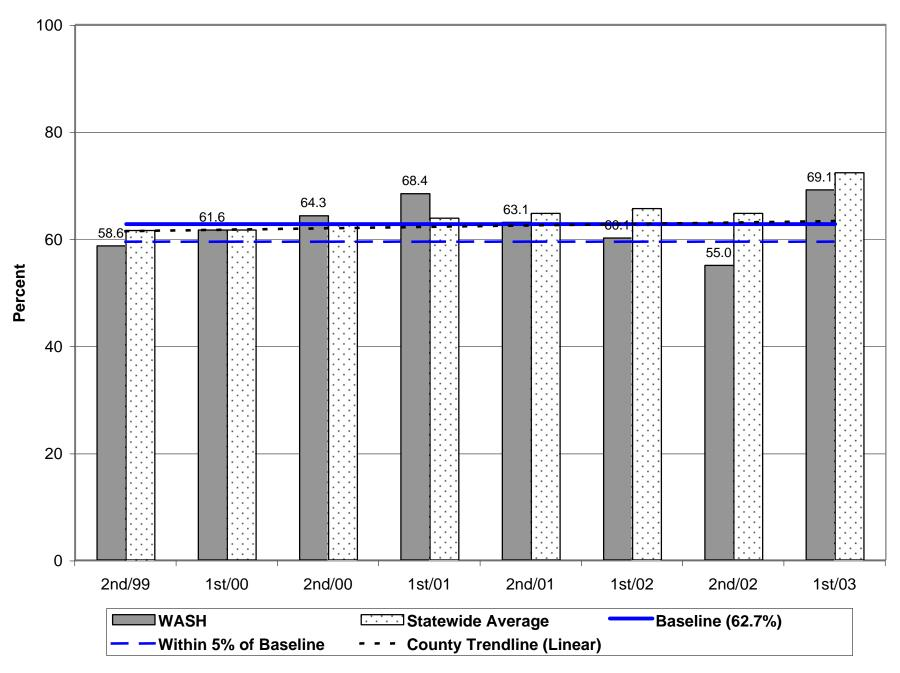


Parole/Post-Prison Supervision Positive Case Closures - 1st Half 2003

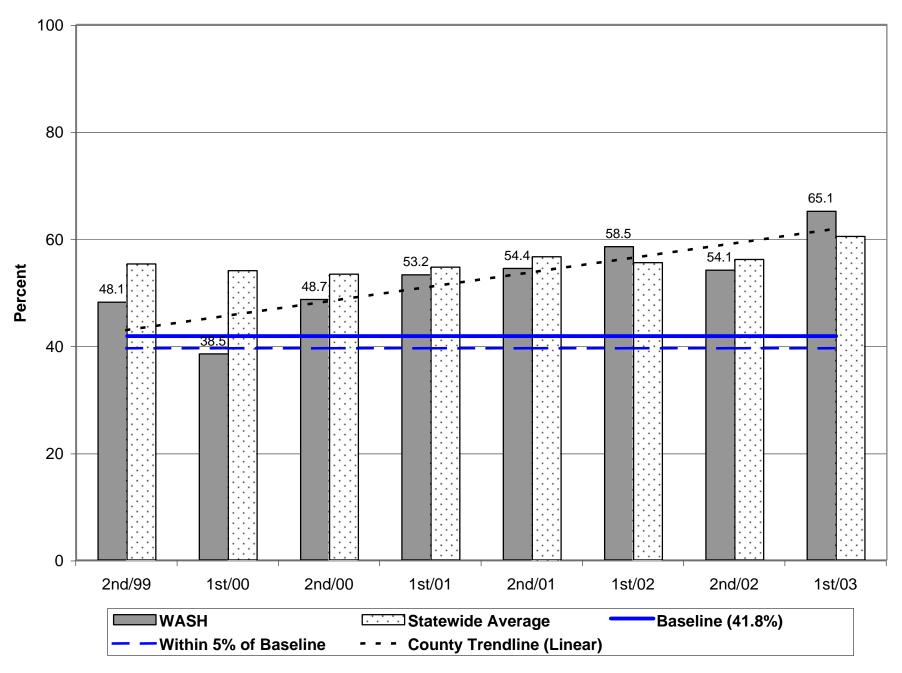


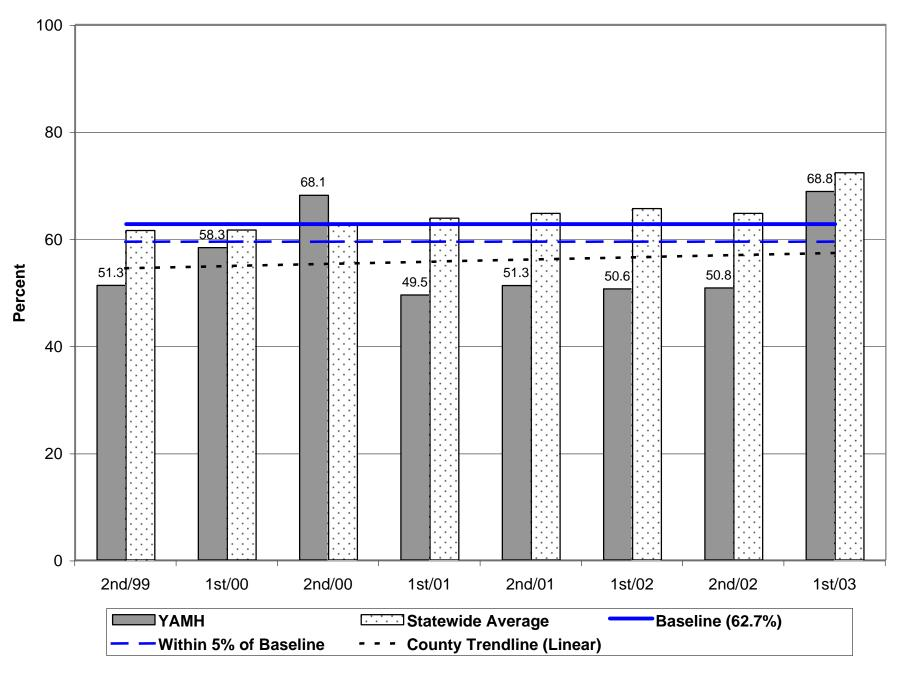




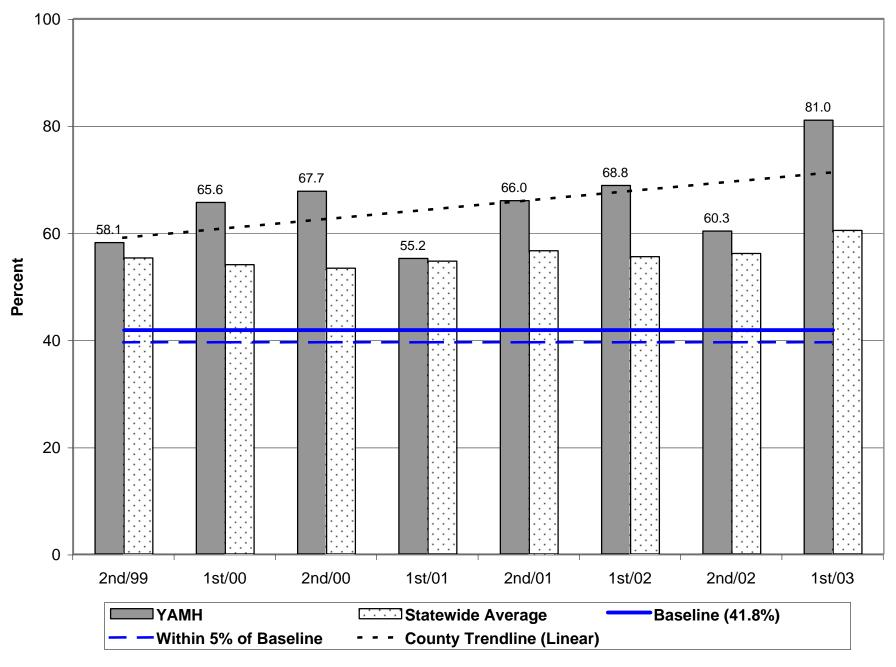


Parole/Post-Prison Supervision Positive Case Closures - 1st Half 2003





Parole/Post-Prison Supervision Positive Case Closures - 1st Half 2003



Shaded numbers are the combined total abscond rates for high risk cases

		High Risk	High Risk	High Risk	Other Risk	Other Risk	Other Risk	Total
		Absconds		Abscond Rate			Abscond Rate	Abscond Rate
			Pool*	(%)		Pool*	(%)	(%)
BAKER	Parole/PPS	1	23	4.3	0	36	0.0	1.7
DAILLI	Probation	0	27	0.0	0	124	0.0	0.0
	Total	1	50	2.0	0	160	0.0	0.5
DENITON	D I - /DDO	_	74	0.0	_	405	4.0	0.0
BENTON	Parole/PPS	7	71	9.9	5	105	4.8	6.8
	Probation	4	65	6.2	4	292	1.4	2.2
	Total	11	136	8.1	9	397	2.3	3.8
CLACKAMAS	Parole/PPS	52	371	14.0	28	547	5.1	8.7
	Probation	19	181	10.5	55	1157	4.8	5.5
	Total	71	552	12.9	83	1704	4.9	6.8
CLATSOP	Parole/PPS	17	79	21.5	8	141	5.7	11.4
	Probation	2	34	5.9	14	277	5.1	5.1
	Total	19	113	16.8	22	418	5.3	7.7
COLUMBIA	Parole/PPS	11	95	11.6	11	111	9.9	10.7
COLUNDIA	Probation	8	66	12.1	27	312	8.7	9.3
	Total	19	161	11.8	38	423	9.0	9.8
	Total	13	101	11.0] 30	423	9.0	9.0
coos	Parole/PPS	23	125	18.4	10	190	5.3	10.5
	Probation	8	88	9.1	14	448	3.1	4.1
	Total	31	213	14.6	24	638	3.8	6.5
CROOK	Parole/PPS	2	48	4.2	0	50	0.0	2.0
	Probation	0	11	0.0	4	124	3.2	3.0
	Total	2	59	3.4	4	174	2.3	2.6
CURRY	Parole/PPS	4	25	16.0	5	57	8.8	11.0
	Probation	4	55	7.3	8	190	4.2	4.9
	Total	8	80	10.0	13	247	5.3	6.4
DESCHUTES	Parole/PPS	34	245	13.9	17	425	4.0	7.6
DEGONOTEG	Probation	5	105	4.8	28	906	3.1	3.3
	Total	39	350	11.1	45	1331	3.4	5.0
DOUGLAS	Davida/DDC	40	050	40.4	40	240	0.0	40.0
	Parole/PPS	49	252	19.4	19	316	6.0	12.0
	Probation	15	142	10.6	28 47	804	3.5	4.5
	Total	64	394	16.2	47	1120	4.2	7.3
GILLIAM	Parole/PPS	0	3	0.0	0	3	0.0	0.0
	Probation	0	1	0.0	1	17	5.9	5.6
	Total	0	4	0.0	1	20	5.0	4.2
GRANT	Parole/PPS	0	5	0.0	1	10	10.0	6.7
	Probation	0	4	0.0	3	51	5.9	5.5
	Total	0	9	0.0	4	61	6.6	5.7
HARNEY	Parole/PPS	2	23	8.7	1	24	4.2	6.4
I II AI AI AI A	Probation	1	13	7.7	3	78	3.8	4.4
	Total	3		8.3	4		3.9	5.1

Shaded numbers are the combined total abscond rates for high risk cases

		High Risk	High Risk	High Risk	Other Risk	Other Risk	Other Risk	Total
		Absconds		Abscond Rate	Absconds		Abscond Rate	Abscond Rate
			Pool*	(%)		Pool*	(%)	(%)
HOOD	Parole/PPS	2	15	13.3	1	20	5.0	8.6
ПООВ	Probation	8	35	22.9	6	107	5.6	9.9
	Total	10	50	20.0	7	107	5.6 5.5	9.9
	Total	10	50	20.0	·	127	5.5	9.6
JACKSON	Parole/PPS	86	342	25.1	36	475	7.6	14.9
	Probation	43	226	19.0	97	1409	6.9	8.6
	Total	129	568	22.7	133	1884	7.1	10.7
JEFFERSON	Parole/PPS	5	48	10.4	5	58	8.6	9.4
	Probation	1	34	2.9	12	152	7.9	7.0
	Total	6	82	7.3	17	210	8.1	7.9
IOOEDI IINIE	DI-/DD0	40	400	45.4	00	0.40	<i>-</i>	0.0
JOSEPHINE	Parole/PPS	19	126	15.1	20	349	5.7	8.2
	Probation	10	67	14.9	28	689	4.1	5.0
	Total	29	193	15.0	48	1038	4.6	6.3
KLAMATH	Parole/PPS	14	103	13.6	8	177	4.5	7.9
	Probation	17	101	16.8	51	752	6.8	8.0
	Total	31	204	15.2	59	929	6.4	7.9
LAKE	Parole/PPS	2	9	22.2	0	20	0.0	6.9
	Probation	1	23	4.3	4	87	4.6	4.5
	Total	3	32	9.4	4	107	3.7	5.0
LANE	Parole/PPS	70	600	11.4	47	1015	4.6	7.4
LAINE		79	690		47	1015	4.6	7.4
	Probation	35	320	10.9	134	2164	6.2	6.8
	Total	114	1010	11.3	181	3179	5.7	7.0
LINCOLN	Parole/PPS	29	122	23.8	11	139	7.9	15.3
	Probation	32	114	28.1	38	359	10.6	14.8
	Total	61	236	25.8	49	498	9.8	15.0
LINN	Parole/PPS	70	305	23.0	20	372	5.4	13.3
	Probation	21	108	19.4	107	817	13.1	13.8
	Total	91	413	22.0	127	1189	10.7	13.6
MALHEUR	Parole/PPS	24	79	30.4	36	202	17.8	21.4
	Probation	6	32	18.8	43	314	13.7	14.2
	Total	30	111	27.0	79	516	15.7	17.4
MARION	D 1/222							0
MARION	Parole/PPS	114	786	14.5	66	1100	6.0	9.5
	Probation	25	201	12.4	84	1696	5.0	5.7
	Total	139	987	14.1	150	2796	5.4	7.6
MORROW	Parole/PPS	4	13	30.8	2	26	7.7	15.4
	Probation	5	17	29.4	6	75	8.0	12.0
	Total	9	30	30.0	8	101	7.9	13.0
MULTNOMAH-MTCB	Parole/PPS	0	16	0.0	1	432	0.2	0.2
	Probation	4	33	12.1	79	2400	3.3	3.4
	Total	4	49	8.2	80	2832	2.8	2.9

Shaded numbers are the combined total abscond rates for high risk cases

		High Risk	High Risk	High Risk	Other Risk	Other Risk	Other Risk	Total
		Absconds		Abscond Rate			Abscond Rate	
			Pool*	(%)		Pool*	(%)	(%)
MULTNOMAH-MTCE	Parole/PPS	119	449	26.5	29	422	6.9	17.0
	Probation	18	116	15.5	15	345	4.3	7.2
	Total	137	565	24.2	44	767	5.7	13.6
MULTNOMAH-MTEA	Parole/PPS	74	374	19.8	27	354	7.6	13.9
	Probation	19	138	13.8	26	381	6.8	8.7
	Total	93	512	18.2	53	735	7.2	11.7
MALII TAIOMAALI MATOD	D I - /DDO	0.4	000	04.0	0.4	407	5.0	40.4
MULTNOMAH-MTGR		64	302	21.2	24	407	5.9	12.4
	Probation	26	146	17.8	39	550	7.1	9.3
	Total	90	448	20.1	63	957	6.6	10.9
MULTNOMAH-MTNO	Parole/PPS	123	707	17.4	63	663	9.5	13.6
	Probation	32	210	15.2	29	419	6.9	9.7
	Total	155	917	16.9	92	1082	8.5	12.4
AALU TAIONAALI NATONI	D I - /DDO		404	00.0	00	4.40	00.5	00.0
MULTNOMAH-MTPN	Parole/PPS	44	164	26.8	30	146	20.5	23.9
	Probation	26	82	31.7	23	132	17.4	22.9
	Total	70	246	28.5	53	278	19.1	23.5
MULTNOMAH-MTSW	Parole/PPS	168	532	31.6	51	440	11.6	22.5
	Probation	22	101	21.8	37	248	14.9	16.9
	Total	190	633	30.0	88	688	12.8	21.0
MULTNOMAH-Other	Parole/PPS	68	521	13.1	40	704	5.7	8.8
INIOL I NOIVIAI I-Other	Probation	78						16.3
			367	21.3	280	1823	15.4	
	Total	146	888	16.4	320	2527	12.7	13.6
MULTNOMAH-TOTAL	Parole/PPS	660	3065	21.5	265	3568	7.4	13.9
	Probation	225	1193	18.9	528	6298	8.4	10.1
	Total	885	4258	20.8	793	9866	8.0	11.9
POLK	Parole/PPS	33	113	29.2	11	113	9.7	19.5
. 02.1	Probation	12	58	20.7	19	257	7.4	9.8
	Total	45	171	26.3	30	370	8.1	13.9
0.,=0.444								
SHERMAN	Parole/PPS	0	4	0.0	0	10	0.0	0.0
	Probation	0	1	0.0	3	23	13.0	12.5
	Total	0	5	0.0	3	33	9.1	7.9
TILLAMOOK	Parole/PPS	11	40	27.5	16	111	14.4	17.9
	Probation	2	18	11.1	5	153	3.3	4.1
	Total	13	58	22.4	21	264	8.0	10.6
UMATILLA	Parole/PPS	40	404	22.5	4.5	172	0.7	16.0
		43	191		15		8.7	
	Probation	32	125	25.6	60	648	9.3	11.9
	Total	75	316	23.7	75	820	9.1	13.2
UNION	Parole/PPS	4	34	11.8	5	71	7.0	8.6
	Probation	2	30	6.7	6	190	3.2	3.6
	Total	6	64	9.4	11	261	4.2	5.2

Shaded numbers are the combined total abscond rates for high risk cases

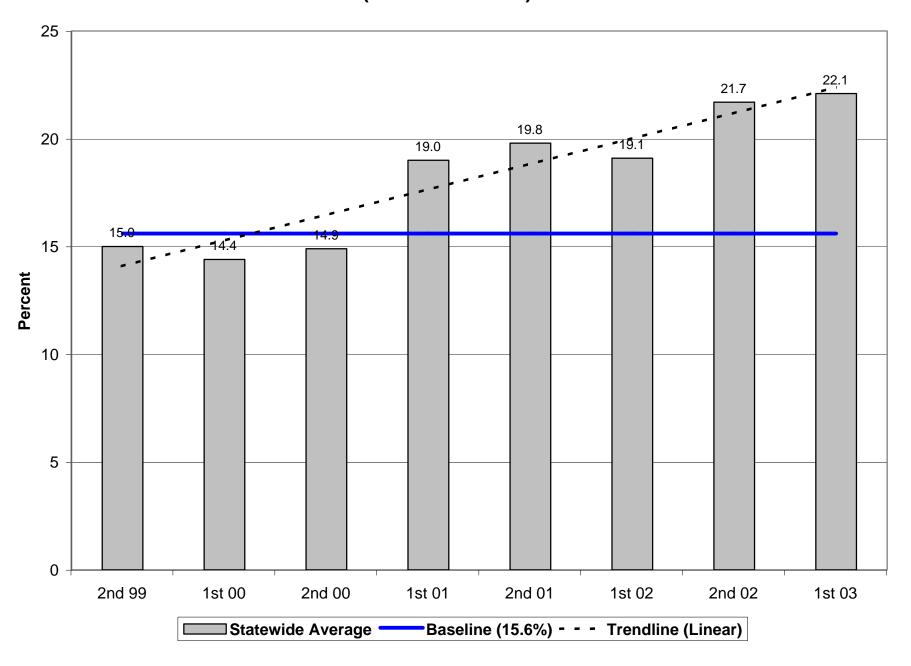
		High Risk	High Risk		Other Risk	Other Risk	Other Risk	Total
		Absconds		Abscond Rate	Absconds		Abscond Rate	
			Pool*	(%)		Pool*	(%)	(%)
WALLOWA	Parole/PPS	1	5	20.0	0	5	0.0	10.0
	Probation	0	3	0.0	2	26	7.7	6.9
	Total	1	8	12.5	2	31	6.5	7.7
WASCO	Parole/PPS	4	39	10.3	4	69	5.8	7.4
	Probation	3	25	12.0	10	188	5.3	6.1
	Total	7	64	10.9	14	257	5.4	6.5
WASHINGTON	Parole/PPS	114	642	17.8	76	915	8.3	12.2
	Probation	39	265	14.7	152	1823	8.3	9.1
	Total	153	907	16.9	228	2738	8.3	10.5
WHEELER	Parole/PPS	0	1	0.0	0	2	0.0	0.0
	Probation	0	1	0.0	1	8	12.5	11.1
	Total	0	2	0.0	1	10	10.0	8.3
YAMHILL	Parole/PPS	36	155	23.2	14	190	7.4	14.5
	Probation	8	85	9.4	11	506	2.2	3.2
	Total	44	240	18.3	25	696	3.6	7.4
Out of State	Parole/PPS	0	1	0.0	0	2	0.0	0.0
	Probation	0	1	0.0	0	0	0.0	0.0
	Total	0	2	0.0	0	2	0.0	0.0
TOTAL	Parole/PPS	1556	6477	24.0	763	9534	8.0	14.5
	Probation	593	3241	18.3	1596	20865	7.6	9.1
	Total	2149	9718	22.1	2359	30399	7.8	11.2

^{*} The active caseload pool is the total number of felony cases that were active at any time during the 6 month reporting period. Individual offenders can be counted more than once if, for example, they transferred, or absconded and returned during the reporting period. For the statewide totals, however, individuals are only counted once.

All abscond rates are calculated as Number of Absconds/Caseload Pool x 100. Multiple absconds by the same offender are all included.

High risk cases were identified as cases that <u>scored</u> high on the Oregon Case Management System (OCMS). Risk level was determined by the actual raw OCMS score of the last risk assessment completed prior to absconding. The standard risk tool was used for all cases, including sex offenders.

High Risk Abscond Rate through 1st Half 2003 (Statewide Total)



High Risk Abscond Rates for Counties with High Risk Caseload Pool Greater than 30 Cases - 1st Half 2003

