


## 2006 Traffic Fatalities in Alcohol-Impaired-Driving Crashes\* Tennessee

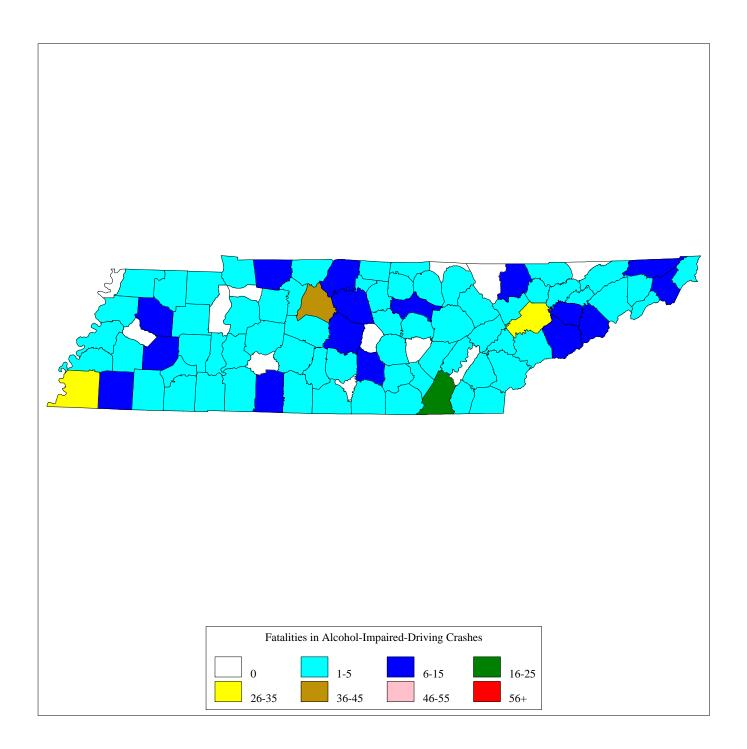


This Report Contains Data From the Following Sources: Fatality Data - NCSA Fatality Analysis Reporting System (FARS) 2006 Annual Report File (ARF) Population Data - U.S. Bureau of the Census

\* Drivers are considered to be alcohol-impaired when their blood alcohol concentration (BAC) is .08 grams per deciliter (g/dL) or higher. Thus, any fatality occurring in a crash involving a driver with a BAC of .08 or higher is considered to be an alcohol-impaired-driving fatality. "Driver" refers to the operator of any motor vehicle, including a motorcycle

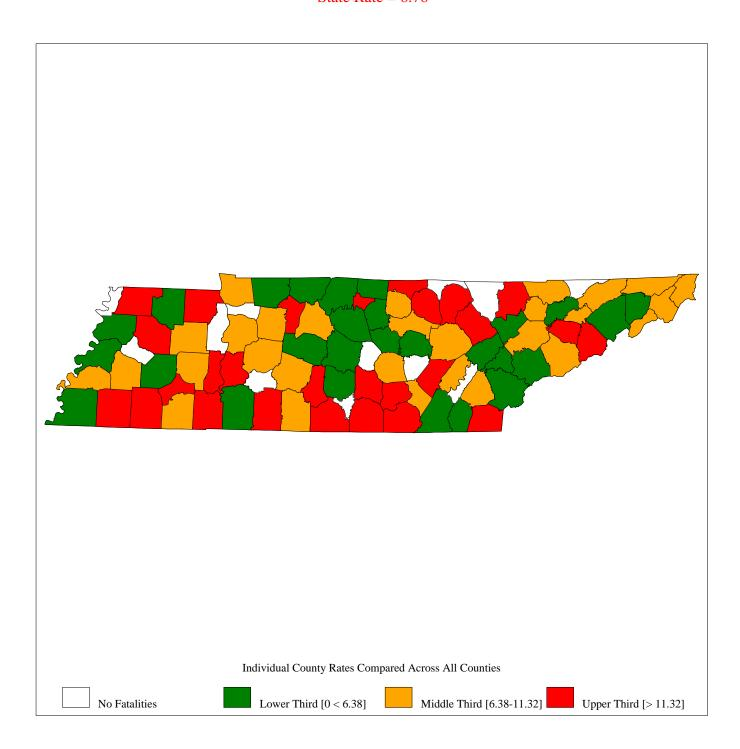


2006 Tennessee Traffic Fatalities in Alcohol-Impaired-Driving Crashes, by County Total Fatalities in Alcohol-Impaired-Driving Crashes = 408



U.S. Department of Transportation





U.S. Department of Transportation



## 2006 Tennessee Traffic Fatalities in Alcohol-Impaired-Driving Crashes, by County

\* Alcohol-Impaired-Driving Fatalities are Estimates, thus the Sum of the Individual Counties May Not Equal the State Total Due to Rounding \*\* Weekday=6:00AM Monday thru 5:59PM Friday and Weekend=6:00PM Friday thru 5:59AM Monday

\*\*\* The Table Only Shows Counties With at Least 1 Fatality With a Known Time and Day-of-Week. All Other Fatalities Are Excluded

	2006				
County	Weekday**		Weekend**		
	6pm-Midnight	Midnight-6pm	6pm-Midnight	Midnight-6pm	
<b>Anderson County</b>	0	1	1	2	
<b>Bledsoe County</b>	0	0	0	1	
<b>Blount County</b>	2	1	1	0	
<b>Bradley County</b>	1	1	0	1	
<b>Campbell County</b>	1	1	2	2	
Carroll County	3	0	0	0	
<b>Carter County</b>	2	1	1	1	
<b>Cheatham County</b>	4	0	1	0	
<b>Chester County</b>	2	0	0	0	
Claiborne County	0	0	1	2	
Clay County	1	0	1	0	
<b>Cocke County</b>	1	1	3	3	
<b>Coffee County</b>	1	2	2	3	
<b>Cumberland County</b>	2	0	1	2	
<b>Davidson County</b>	8	3	20	11	
<b>DeKalb County</b>	1	1	0	0	
<b>Decatur County</b>	1	0	0	0	
<b>Dickson County</b>	1	0	1	2	
<b>Dyer County</b>	0	0	1	0	
<b>Fayette County</b>	1	1	2	5	
<b>Fentress County</b>	1	0	1	0	
Franklin County	0	2	2	0	
<b>Gibson County</b>	1	0	3	2	
<b>Giles County</b>	0	0	2	0	
<b>Greene County</b>	2	0	1	1	
<b>Grundy County</b>	0	0	2	2	

(Continued)

	2006			
County	Weekday**		Weekend**	
	6pm-Midnight	Midnight-6pm	6pm-Midnight	Midnight-6pm
<b>Hamblen County</b>	1	1	0	1
<b>Hamilton County</b>	4	5	8	1
<b>Hardeman County</b>	0	1	1	2
<b>Hardin County</b>	1	1	0	1
<b>Hawkins County</b>	2	0	1	2
<b>Haywood County</b>	2	0	0	0
<b>Henderson County</b>	0	2	1	0
<b>Henry County</b>	2	2	1	0
<b>Hickman County</b>	0	0	0	1
<b>Humphreys County</b>	1	1	0	0
<b>Jackson County</b>	1	0	0	0
<b>Jefferson County</b>	1	0	5	1
<b>Johnson County</b>	0	0	1	1
<b>Knox County</b>	9	2	11	6
<b>Lauderdale County</b>	0	0	0	1
<b>Lawrence County</b>	2	1	3	1
<b>Lincoln County</b>	0	3	0	2
<b>Loudon County</b>	0	1	0	1
<b>Macon County</b>	0	0	0	1
<b>Madison County</b>	1	0	2	3
<b>Marion County</b>	2	1	2	0
Marshall County	1	0	3	0
<b>Maury County</b>	0	1	2	1
<b>McMinn County</b>	1	0	2	2
<b>McNairy County</b>	1	0	0	0
<b>Monroe County</b>	1	0	0	1
<b>Montgomery County</b>	3	1	1	3
<b>Morgan County</b>	0	2	0	3
<b>Obion County</b>	1	1	1	1
<b>Overton County</b>	0	2	1	0
<b>Perry County</b>	0	0	1	1
Polk County	0	1	0	1
<b>Putnam County</b>	1	0	5	1
Rhea County	0	0	0	1
<b>Roane County</b>	0	0	0	1

(Continued)

	2006				
County	Weekday**		Weekend**		
	6pm-Midnight	Midnight-6pm	6pm-Midnight	Midnight-6pm	
<b>Robertson County</b>	0	0	1	0	
<b>Rutherford County</b>	1	2	6	2	
<b>Sequatchie County</b>	0	0	1	0	
<b>Sevier County</b>	3	1	1	1	
<b>Shelby County</b>	9	6	14	5	
<b>Smith County</b>	0	0	0	1	
<b>Stewart County</b>	0	0	0	1	
Sullivan County	4	0	3	4	
<b>Sumner County</b>	3	0	3	0	
<b>Tipton County</b>	3	0	1	1	
<b>Trousdale County</b>	0	1	0	0	
Unicoi County	1	1	0	0	
<b>Union County</b>	2	0	0	0	
Warren County	0	1	2	0	
<b>Washington County</b>	1	2	0	0	
Wayne County	0	0	0	1	
White County	0	1	0	0	
Williamson County	0	0	2	0	
Wilson County	2	2	2	1	
_State Total_*	103	61	138	96	