


## 2006 Traffic Fatalities in Alcohol-Impaired-Driving Crashes\* North Dakota

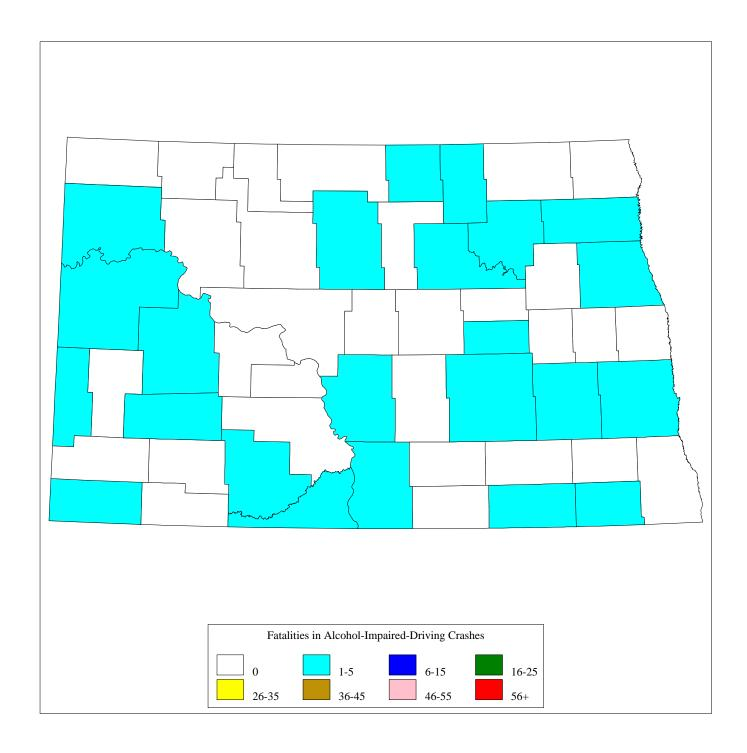


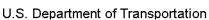
This Report Contains Data From the Following Sources:
Fatality Data - NCSA Fatality Analysis Reporting System (FARS) 2006 Annual Report File (ARF)
Population Data - U.S. Bureau of the Census

\* Drivers are considered to be alcohol-impaired when their blood alcohol concentration (BAC) is .08 grams per deciliter (g/dL) or higher. Thus, any fatality occurring in a crash involving a driver with a BAC of .08 or higher is considered to be an alcohol-impaired-driving fatality. "Driver" refers to the operator of any motor vehicle, including a motorcycle



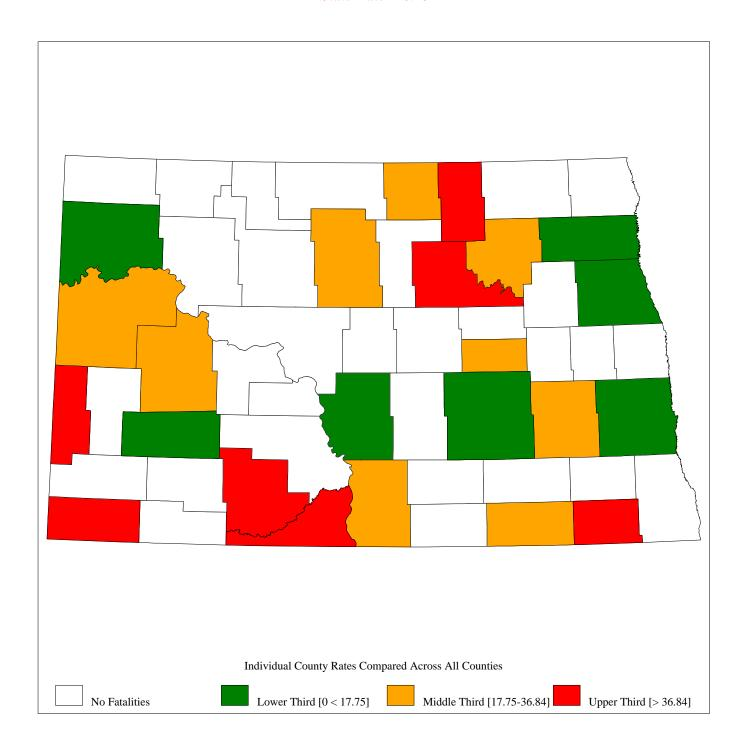
## 2006 North Dakota Traffic Fatalities in Alcohol-Impaired-Driving Crashes, by County Total Fatalities in Alcohol-Impaired-Driving Crashes = 41

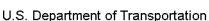




2006 North Dakota Traffic Fatalities in Alcohol-Impaired-Driving Crashes, by County, per 100,000 Population as Compared to Rates for all Counties in North Dakota

State Rate = 6.45





## 2006 North Dakota Traffic Fatalities in Alcohol-Impaired-Driving Crashes, by County

\* Alcohol-Impaired-Driving Fatalities are Estimates, thus the Sum of the Individual Counties May Not Equal the State Total Due to Rounding

\*\* Weekday=6:00AM Monday thru 5:59PM Friday and Weekend=6:00PM Friday thru 5:59AM Monday

\*\*\* The Table Only Shows Counties With at Least 1 Fatality With a Known Time and Day-of-Week. All Other Fatalities Are Excluded

	2006			
County	Weekday**		Weekend**	
	6pm-Midnight	Midnight-6pm	6pm-Midnight	Midnight-6pm
<b>Barnes County</b>	2	1	0	0
<b>Benson County</b>	1	1	1	0
<b>Bowman County</b>	0	2	0	0
<b>Burleigh County</b>	0	0	0	1
Cass County	0	0	1	0
<b>Dickey County</b>	0	0	1	0
<b>Dunn County</b>	0	1	0	0
<b>Emmons County</b>	1	0	0	0
<b>Foster County</b>	0	0	1	0
<b>Golden Valley County</b>	0	0	1	0
<b>Grand Forks County</b>	1	0	0	0
<b>Grant County</b>	0	0	1	0
McHenry County	1	0	0	1
McKenzie County	1	1	0	0
Ramsey County	0	0	0	1
<b>Rolette County</b>	1	0	2	0
Sargent County	0	1	0	1
Sioux County	2	0	1	0
Stark County	1	1	1	0
<b>Stutsman County</b>	1	0	0	0
<b>Towner County</b>	0	0	0	1
Walsh County	0	0	1	1
Williams County	1	0	0	0
_State Total_*	14	9	10	6