

## 2006 Traffic Fatalities in Alcohol-Impaired-Driving Crashes\* Missouri

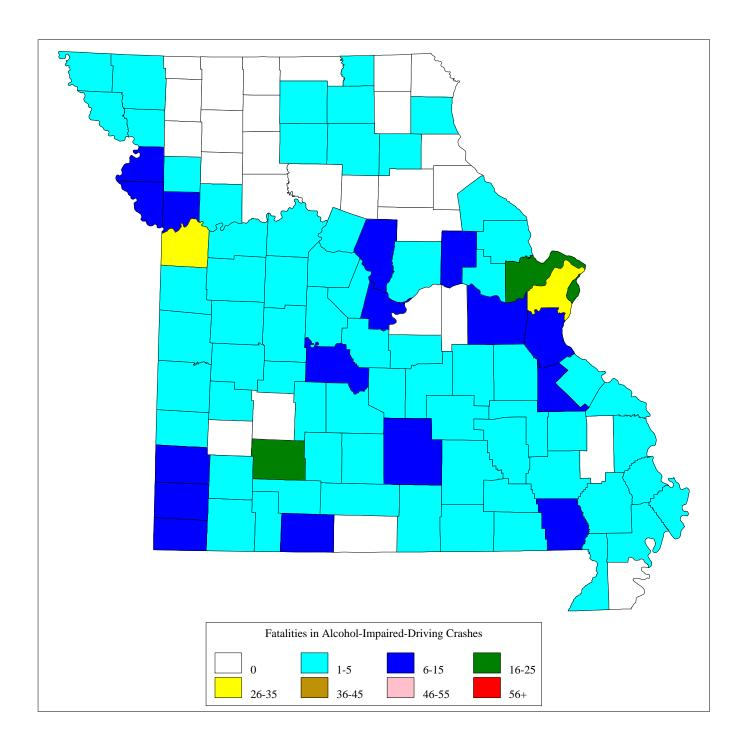


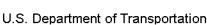
This Report Contains Data From the Following Sources:
Fatality Data - NCSA Fatality Analysis Reporting System (FARS) 2006 Annual Report File (ARF)
Population Data - U.S. Bureau of the Census

\* Drivers are considered to be alcohol-impaired when their blood alcohol concentration (BAC) is .08 grams per deciliter (g/dL) or higher. Thus, any fatality occurring in a crash involving a driver with a BAC of .08 or higher is considered to be an alcohol-impaired-driving fatality. "Driver" refers to the operator of any motor vehicle, including a motorcycle

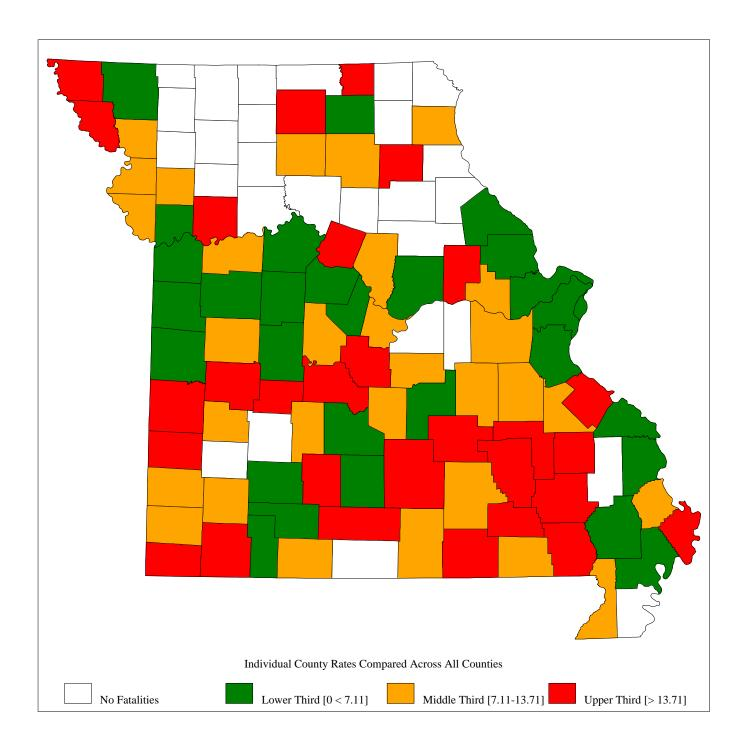


## 2006 Missouri Traffic Fatalities in Alcohol-Impaired-Driving Crashes, by County Total Fatalities in Alcohol-Impaired-Driving Crashes = 380





2006 Missouri Traffic Fatalities in Alcohol-Impaired-Driving Crashes, by County, per 100,000 Population as Compared to Rates for all Counties in Missouri State Rate = 6.5





## 2006 Missouri Traffic Fatalities in Alcohol-Impaired-Driving Crashes, by County

\* Alcohol-Impaired-Driving Fatalities are Estimates, thus the Sum of the Individual Counties May Not Equal the State Total Due to Rounding

\*\* Weekday=6:00AM Monday thru 5:59PM Friday and Weekend=6:00PM Friday thru 5:59AM Monday

\*\*\* The Table Only Shows Counties With at Least 1 Fatality With a Known Time and Day-of-Week. All Other Fatalities Are Excluded

County	2006				
	Weekday**		Weekend**		
	6pm-Midnight	Midnight-6pm	6pm-Midnight	Midnight-6pm	
Adair County	0	0	0	1	
<b>Andrew County</b>	0	0	1	1	
<b>Atchison County</b>	1	0	0	0	
<b>Barry County</b>	1	1	1	2	
<b>Barton County</b>	0	0	2	1	
<b>Benton County</b>	0	0	1	0	
<b>Boone County</b>	3	3	2	2	
<b>Buchanan County</b>	5	2	1	0	
<b>Butler County</b>	0	0	6	2	
<b>Callaway County</b>	0	0	3	0	
<b>Camden County</b>	1	4	1	1	
Cape Girardeau County	0	0	0	3	
<b>Carter County</b>	0	0	1	0	
Cass County	0	1	0	0	
Cedar County	1	0	0	0	
<b>Christian County</b>	0	0	1	2	
Clay County	1	0	4	3	
<b>Clinton County</b>	0	0	2	0	
Cole County	3	2	3	2	
<b>Cooper County</b>	0	1	0	0	
Crawford County	0	1	1	0	
<b>Dallas County</b>	0	1	0	0	
<b>Dent County</b>	0	1	2	0	
<b>Douglas County</b>	0	0	2	0	
<b>Dunklin County</b>	0	2	0	1	
Franklin County	4	0	1	4	

(Continued)

	2006			
County	Weekday**		Weekend**	
	6pm-Midnight	Midnight-6pm	6pm-Midnight	Midnight-6pm
<b>Greene County</b>	3	2	8	3
<b>Henry County</b>	0	0	3	0
<b>Hickory County</b>	2	0	1	1
<b>Howard County</b>	0	0	1	0
<b>Howell County</b>	0	2	1	1
<b>Iron County</b>	0	0	2	0
<b>Jackson County</b>	7	3	12	6
<b>Jasper County</b>	3	0	4	1
<b>Jefferson County</b>	6	3	2	1
<b>Laclede County</b>	0	0	0	2
<b>Lafayette County</b>	0	2	1	0
<b>Lawrence County</b>	0	2	1	0
<b>Lewis County</b>	0	1	0	0
Lincoln County	0	0	3	0
Linn County	1	0	0	0
Macon County	1	0	0	1
<b>Madison County</b>	0	0	2	0
Maries County	1	0	0	0
McDonald County	0	1	3	2
Miller County	0	3	2	0
Mississippi County	0	0	1	1
Moniteau County	0	0	0	1
<b>Montgomery County</b>	0	0	7	0
Morgan County	1	1	0	0
New Madrid County	0	0	0	1
Newton County	2	1	0	3
Oregon County	0	1	1	1
Pettis County	1	0	0	0
Phelps County	0	0	2	1
Pike County	0	0	1	0
Platte County	0	2	4	0
Pulaski County	2	0	3	0
Ray County	1	2	0	0
Reynolds County	2	0	2	0
Ripley County	0	1	1	0

(Continued)

	2006				
County	Weekday**		Weekend**		
	6pm-Midnight	Midnight-6pm	6pm-Midnight	Midnight-6pm	
Saline County	1	0	0	0	
<b>Schuyler County</b>	0	0	1	0	
Scott County	1	0	1	1	
<b>Shelby County</b>	0	0	1	0	
St. Charles County	6	1	8	1	
St. Clair County	1	0	2	0	
St. Francois County	2	0	1	5	
St. Louis County	5	7	10	5	
St. Louis city	6	3	5	3	
<b>Ste. Genevieve County</b>	1	0	2	0	
Stoddard County	1	0	0	1	
<b>Stone County</b>	0	2	0	0	
Sullivan County	0	0	1	0	
<b>Taney County</b>	1	1	1	3	
Texas County	1	3	2	0	
Vernon County	1	1	0	1	
Warren County	0	0	1	0	
<b>Washington County</b>	1	0	0	2	
Wayne County	0	0	1	1	
Webster County	3	1	1	0	
Wright County	0	0	1	0	
_State Total_*	88	67	142	74	