




2006 Traffic Fatalities in Alcohol-Impaired-Driving Crashes* Kansas



This Report Contains Data From the Following Sources: Fatality Data - NCSA Fatality Analysis Reporting System (FARS) 2006 Annual Report File (ARF) Population Data - U.S. Bureau of the Census

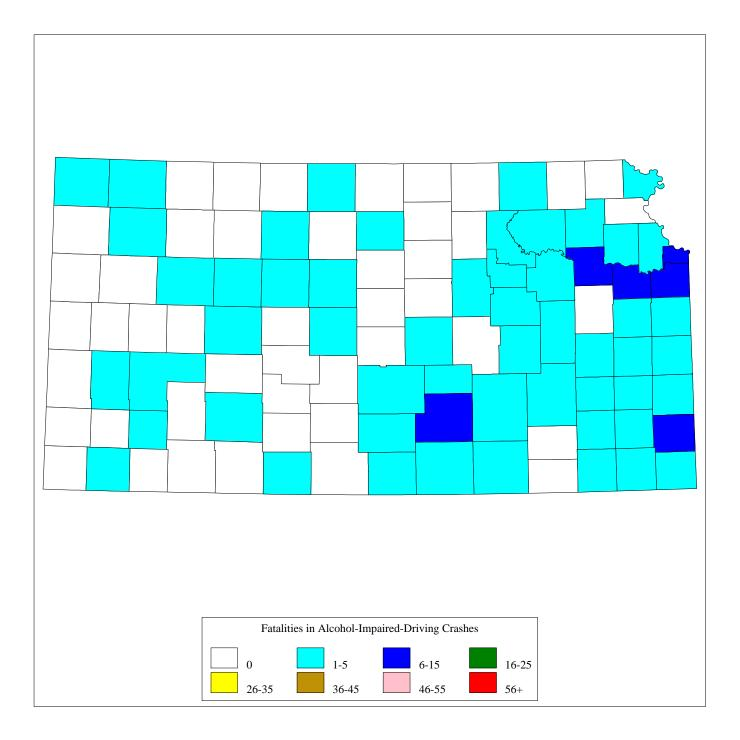
* Drivers are considered to be alcohol-impaired when their blood alcohol concentration (BAC) is .08 grams per deciliter (g/dL) or higher. Thus, any fatality occurring in a crash involving a driver with a BAC of .08 or higher is considered to be an alcohol-impaired-driving fatality. "Driver" refers to the operator of any motor vehicle, including a motorcycle





National Highway Traffic Safety Administration National Center for Statistics and Analysis

2006 Kansas Traffic Fatalities in Alcohol-Impaired-Driving Crashes, by County Total Fatalities in Alcohol-Impaired-Driving Crashes = 135

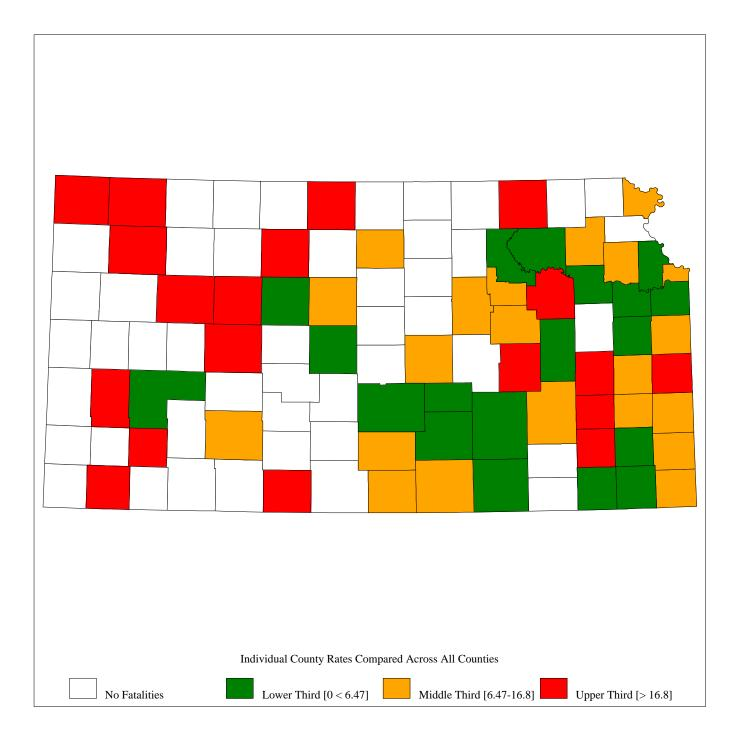






National Highway Traffic Safety Administration National Center for Statistics and Analysis

2006 Kansas Traffic Fatalities in Alcohol-Impaired-Driving Crashes, by County, per 100,000 Population as Compared to Rates for all Counties in Kansas State Rate = 4.88







2006 Kansas Traffic Fatalities in Alcohol-Impaired-Driving Crashes, by County

* Alcohol-Impaired-Driving Fatalities are Estimates, thus the Sum of the Individual Counties May Not Equal the State Total Due to Rounding ** Weekday=6:00AM Monday thru 5:59PM Friday and Weekend=6:00PM Friday thru 5:59AM Monday

*** The Table Only Shows Counties With at Least 1 Fatality With a Known Time and Day-of-Week. All Other Fatalities Are Excluded

	2006				
County	Weekday**		Weekend**		
	6pm-Midnight	Midnight-6pm	6pm-Midnight	Midnight-6pm	
Allen County	0	0	1	1	
Anderson County	0	0	1	0	
Barton County	1	0	0	0	
Bourbon County	0	0	1	0	
Butler County	0	1	0	2	
Chase County	0	0	1	0	
Cherokee County	0	1	1	0	
Cheyenne County	1	0	0	0	
Coffey County	0	0	2	0	
Comanche County	0	0	1	0	
Cowley County	0	0	1	0	
Crawford County	1	0	2	2	
Dickinson County	1	0	1	0	
Douglas County	4	0	1	1	
Ellis County	0	0	1	0	
Finney County	0	0	1	0	
Ford County	0	0	2	0	
Franklin County	0	0	1	0	
Geary County	0	1	0	0	
Gove County	0	1	0	0	
Greenwood County	1	0	0	0	
Harper County	0	0	1	0	
Harvey County	0	0	0	2	
Haskell County	1	0	0	0	
Jackson County	1	0	0	0	
Jefferson County	0	0	2	0	

(Continued)

	2006				
County	Weekday**		Weekend**		
	6pm-Midnight	Midnight-6pm	6pm-Midnight	Midnight-6pm	
Johnson County	2	1	7	4	
Kearny County	1	0	1	0	
Kingman County	0	0	1	0	
Labette County	1	0	0	0	
Leavenworth County	1	0	0	0	
Linn County	2	0	0	0	
Lyon County	1	0	1	0	
Marshall County	0	0	2	0	
McPherson County	1	1	1	0	
Miami County	0	0	1	0	
Mitchell County	0	0	1	0	
Montgomery County	1	1	0	0	
Morris County	0	0	1	0	
Neosho County	0	0	0	1	
Ness County	0	1	1	0	
Pottawatomie County	0	0	0	1	
Rawlins County	0	0	0	1	
Reno County	2	0	0	0	
Riley County	0	0	4	0	
Rooks County	0	0	1	1	
Russell County	0	0	1	0	
Sedgwick County	4	1	3	1	
Shawnee County	2	1	3	0	
Smith County	0	0	0	1	
Sumner County	0	1	1	0	
Thomas County	0	0	0	1	
Wabaunsee County	1	0	0	0	
Wilson County	0	0	1	2	
Wyandotte County	6	1	4	2	
State Total*	40	12	56	23	