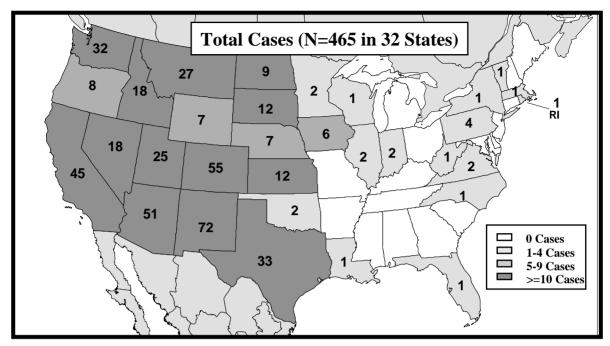
Hantavirus Pulmonary Syndrome Cases

By State of Residence, United States – March 26, 2007



Five cases were reported with unknown state of residence or were not residents of the United States.

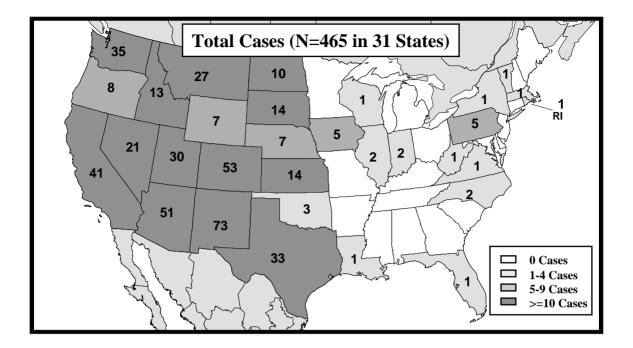
Descriptive Demographic Statistics

Characteristics		Total	
	Ν	465 (100%)	
Gender			
	Male	292 (64%)	
	Female	173 (37%)	
Race			
	White	355 (78%)	
	American Indian	87 (19%)	
	Black	7 (2%)	
	Asian	3 (1%)	
Ethnicity			
	Hispanic	65 (14%)	
Case Fatality			
	Dead	165 (35%)	
Age (years)	Mean=38 [10-83]		



Hantavirus Pulmonary Syndrome Cases

By Reporting State, United States – March 26, 2007

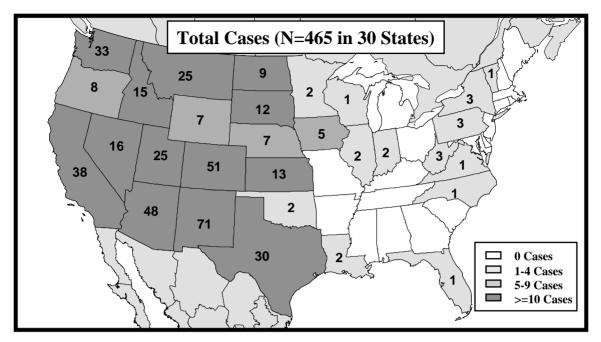


Descriptive Demographic Statistics				
Characteristics		Total		
	Ν	465 (100%)		
Gender				
	Male	292 (64%)		
	Female	173 (37%)		
Race				
	White	355 (78%)		
	American Indian	87 (19%)		
	Black	7 (2%)		
	Asian	3 (1%)		
Ethnicity				
	Hispanic	65 (14%)		
Case Fatality				
	Dead	165 (35%)		
Age (years)	Mean=38 [10-83]			



Hantavirus Pulmonary Syndrome Cases

By State of Exposure, United States – March 26, 2007



Twenty-seven cases were reported with unknown state of exposure.

Descriptive Demographic Statistics

Characteristics		Total	
	Ν	465 (100%)	
Gender			
	Male	292 (64%)	
	Female	173 (37%)	
Race			
	White	355 (78%)	
	American Indian	87 (19%)	
	Black	7 (2%)	
	Asian	3 (1%)	
Ethnicity			
	Hispanic	65 (14%)	
Case Fatality			
	Dead	165 (35%)	
Age (years)	Mean=38 [10-83]		

