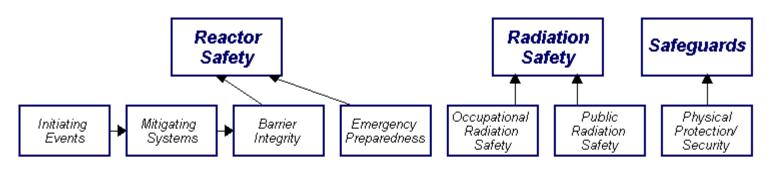

Catawba 2 1Q/2008 Performance Summary





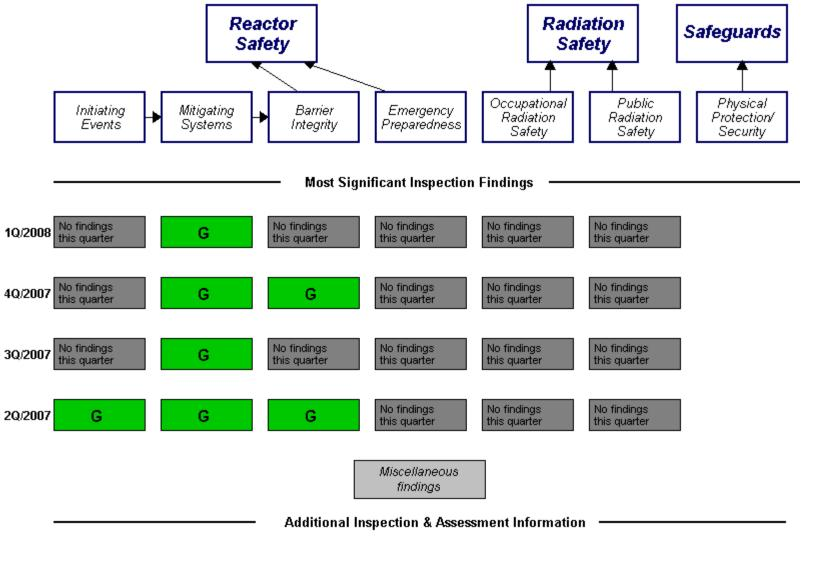
Performance Indicators



Last Modified: April 30, 2008

Cooling Water Systems (G)

N=Not Applicable V=Vnique Design Legend: R=Red W=White T=Thresholds under development I=Insufficient data to calculate PI Y=Yellow G=Green



Assessment Reports/Inspection Plans:

1Q/2008

4Q/2007

30/2007

20/2007

Cross Reference Of Assessment Reports

- List of Inspection Reports (IR)
- List of Security IR Cover Letters
- List of Assessment Letters/Inspection Plans
- ♦ Baseline Inspection Completion Information

Last Modified: June 5, 2008