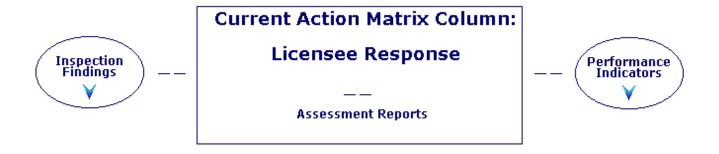
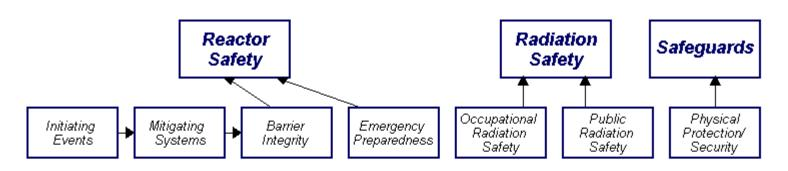
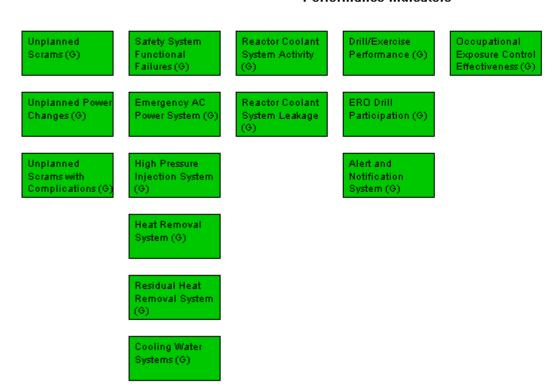
Comanche Peak 1 4Q/2007 Performance Summary





Performance Indicators



Last Modified: February 4, 2008

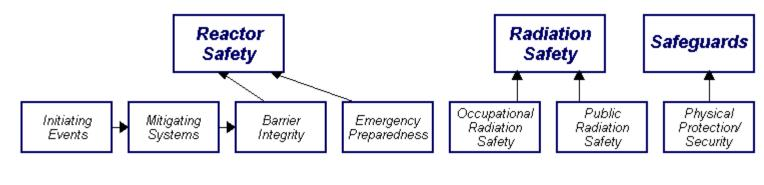
Legend: R=Red W=White T=Thresholds under development Y=Yellow G=Green I=Insufficient data to calculate PI

N=Not Applicable V=Unique Design

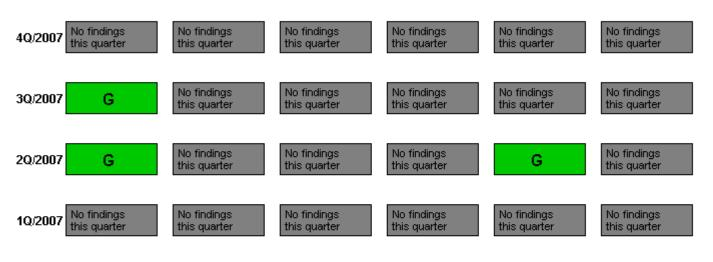
RETS/ODCM

Radiological

Effluent (G)



Most Significant Inspection Findings



Miscellaneous findings

Additional Inspection & Assessment Information

Assessment Reports/Inspection Plans:

4Q/2007

3Q/2007

20/2007

1Q/2007

Cross Reference Of Assessment Reports

- List of Inspection Reports (IR)
- List of Security IR Cover Letters
- List of Assessment Letters/Inspection Plans
- Baseline Inspection Completion Information

Last Modified: February 4, 2008