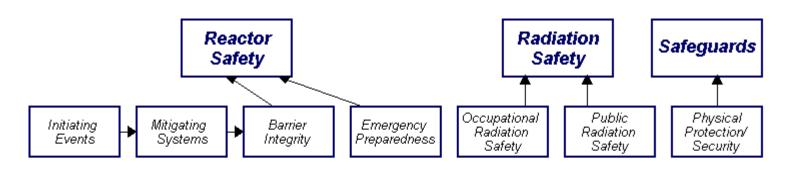
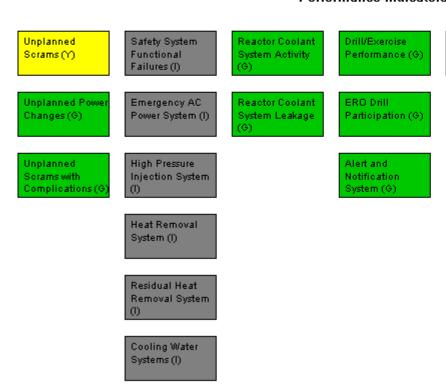
Browns Ferry 1 4Q/2007 Performance Summary





Performance Indicators



W=White

G=Green

Last Modified: February 4, 2008

Legend: R=Red

Y=Yellow

T=Thresholds under development N=I=Insufficient data to calculate PI U=

N=Not Applicable V=Unique Design

RETS/ODCM

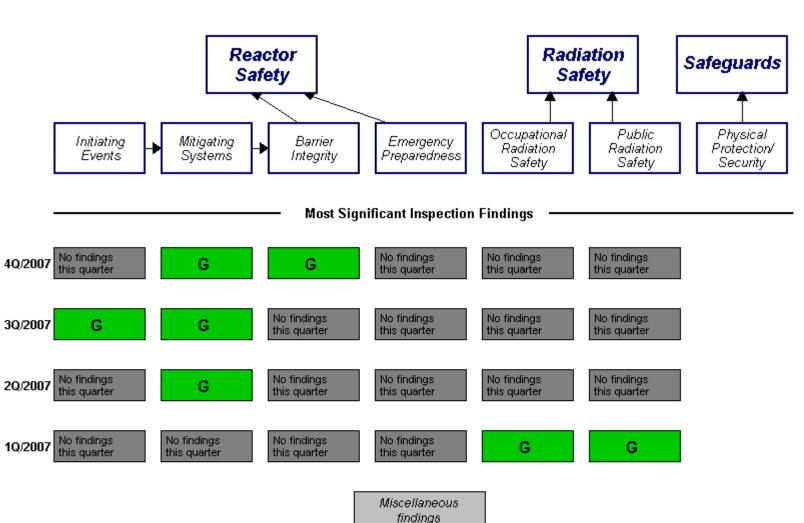
Radiological

Effluent (G)

Occupational

Exposure Control

Effectiveness (G)



Additional Inspection & Assessment Information

Assessment Reports/Inspection Plans:

4Q/2007

3Q/2007

20/2007

1Q/2007

Cross Reference Of Assessment Reports

List of Inspection Reports (IR)

- List of Security IR Cover Letters
- List of Assessment Letters/Inspection Plans
- **Baseline Inspection Completion Information**

Last Modified: February 4, 2008