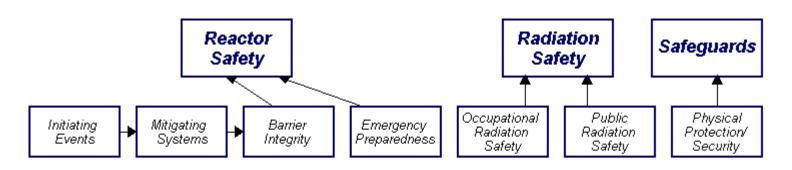
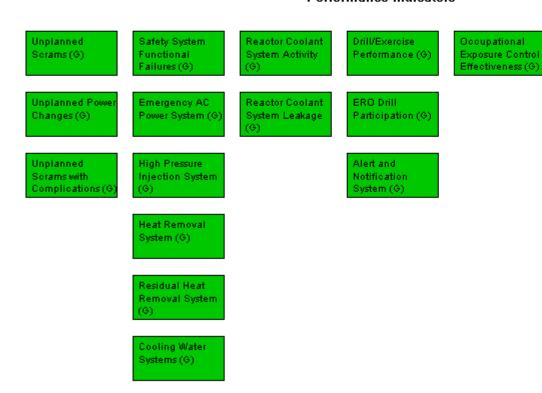
Nine Mile Point 1 3Q/2007 Performance Summary





Performance Indicators



Last Modified: December 7, 2007

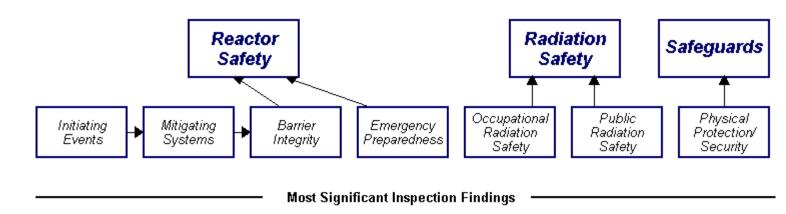
Legend: R=Red W=White T=Thresholds under development Y=Yellow G=Green I=Insufficient data to calculate PI


N=Not Applicable V=Unique Design

RETS/ODCM

Radiological

Effluent (G)





Miscellaneous findings

Additional Inspection & Assessment Information

Assessment Reports/Inspection Plans:

3Q/2007

2Q/2007

10/2007

4Q/2006

Cross Reference Of Assessment Reports

- List of Inspection Reports (IR)
- List of Security IR Cover Letters
- List of Assessment Letters/Inspection Plans
- Baseline Inspection Completion Information

Last Modified: December 7, 2007