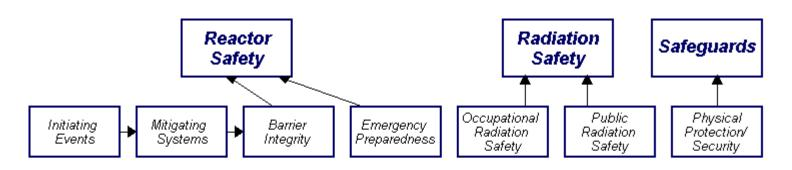
## Crystal River 3 3Q/2007 Performance Summary





## Performance Indicators

RETS/ODCM

Radiological

Effluent (G)

N=Not Applicable

V=Vnique Design

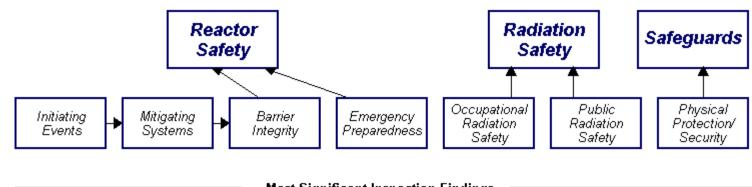


Last Modified: December 7, 2007

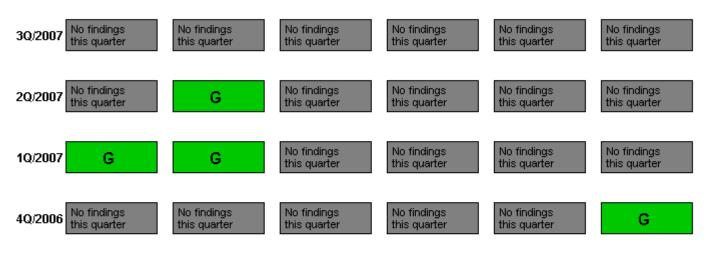
Legend: R=Red

Y=Yellow

W=White T=Thresholds under development G=Green I=Insufficient data to calculate PI



## **Most Significant Inspection Findings**



Miscellaneous findings

## Additional Inspection & Assessment Information

Assessment Reports/Inspection Plans:

3Q/2007

2Q/2007

10/2007

**Cross Reference Of Assessment Reports** 

- 4Q/2006

- List of Inspection Reports (IR)
- List of Security IR Cover Letters
- List of Assessment Letters/Inspection Plans
- Baseline Inspection Completion Information

Last Modified: December 7, 2007