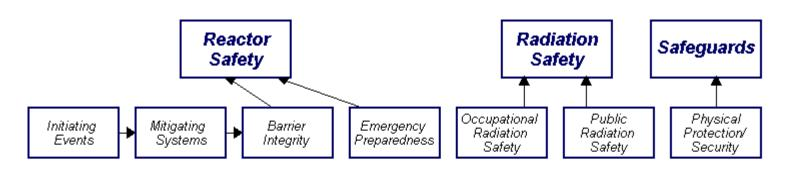
Comanche Peak 2 3Q/2007 Performance Summary





Performance Indicators

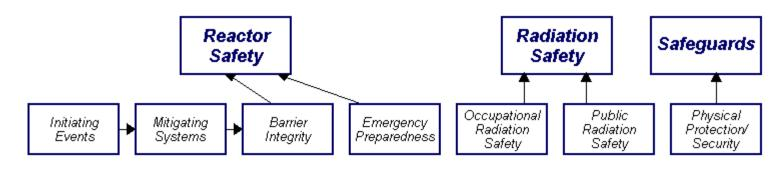


Last Modified: December 7, 2007


Legend: R=Red W=White T=Thresholds under development Y=Yellow G=Green I=Insufficient data to calculate PI

N=Not Applicable

V=Vnique Design



Most Significant Inspection Findings



Miscellaneous findings

Additional Inspection & Assessment Information

Assessment Reports/Inspection Plans:

3Q/2007

2Q/2007

10/2007

4Q/2006

Cross Reference Of Assessment Reports

- List of Inspection Reports (IR)
- List of Security IR Cover Letters
- List of Assessment Letters/Inspection Plans
- Baseline Inspection Completion Information

Last Modified: December 7, 2007