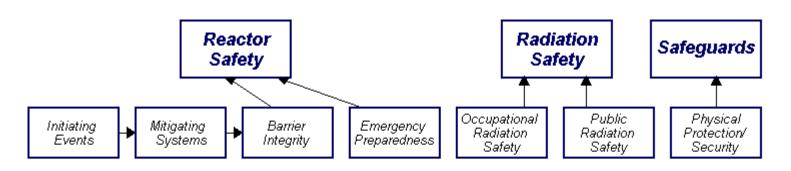
## **Nine Mile Point 1 2Q/2007 Performance Summary**





## Performance Indicators



Last Modified: August 6, 2007

Legend: R=Red

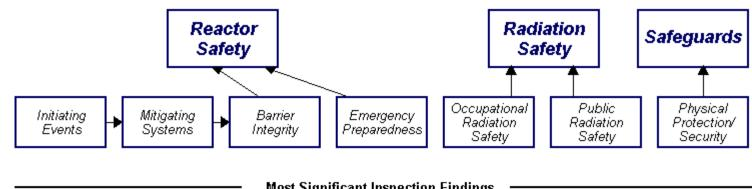
Y=Yellow

W=White T=Thresholds under development I=Insufficient data to calculate PI G=Green


N=Not Applicable V=Vnique Design

RETS/ODCM

Effluent (G)



## **Most Significant Inspection Findings**



Miscellaneous findings

## Additional Inspection & Assessment Information

Assessment Reports/Inspection Plans:

2Q/2007

1Q/2007

4Q/2006

3Q/2006

**Cross Reference Of Assessment Reports** 

- List of Inspection Reports (IR)
- List of Security IR Cover Letters
- List of Assessment Letters/Inspection Plans
- Baseline Inspection Completion Information

Last Modified: August 24, 2007