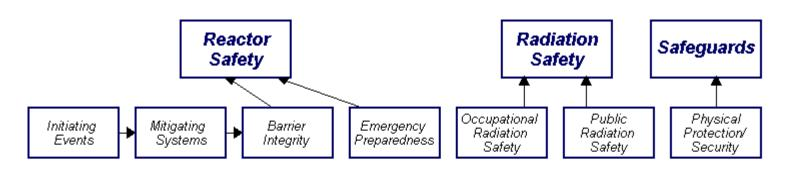
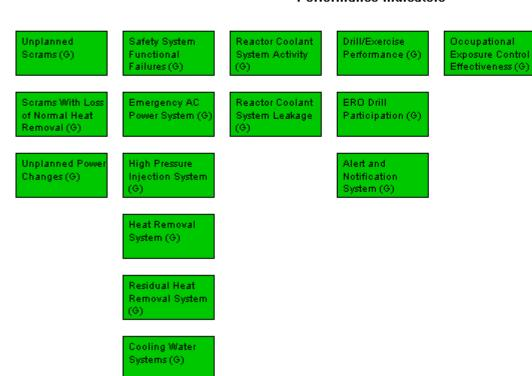
## Crystal River 3 2Q/2007 Performance Summary





## Performance Indicators



W=White

G=Green

Last Modified: August 6, 2007

Legend: R=Red

Y=Yellow

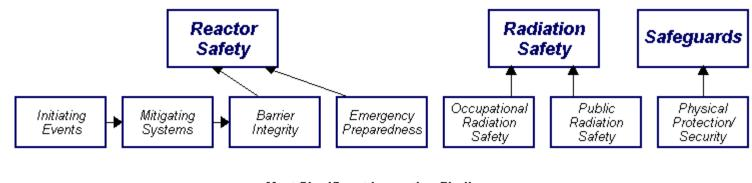
T=Thresholds under development
I=Insufficient data to calculate PI

N=Not Applicable V=Vnique Design


RETS/ODCM

Radiological

Effluent (G)



## **Most Significant Inspection Findings**



Miscellaneous findings

## Additional Inspection & Assessment Information

Assessment Reports/Inspection Plans:

2Q/2007

1Q/2007

4Q/2006

3Q/2006

Cross Reference Of Assessment Reports

- List of Inspection Reports (IR)
- List of Security IR Cover Letters
- List of Assessment Letters/Inspection Plans
- Baseline Inspection Completion Information

Last Modified: August 24, 2007