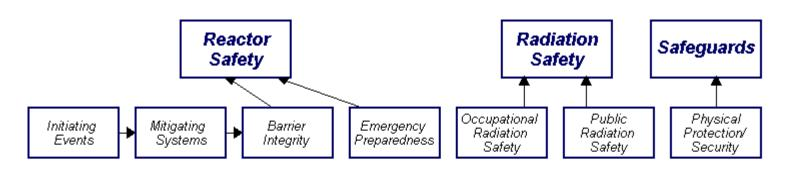
Catawba 2 2Q/2007 Performance Summary





Performance Indicators



W=White

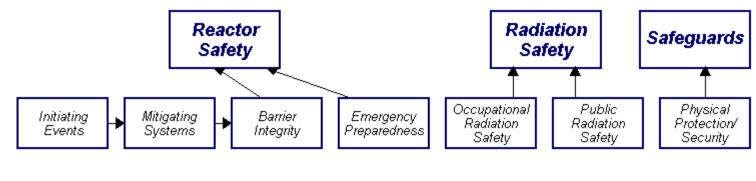
G=Green

Last Modified: August 6, 2007


Legend: R=Red

Y=Yellow

T=Thresholds under development I=Insufficient data to calculate PI N=Not Applicable V=Vnique Design



Most Significant Inspection Findings



Miscellaneous findings

Additional Inspection & Assessment Information

Assessment Reports/Inspection Plans:

2Q/2007

1Q/2007

4Q/2006

3Q/2006

Cross Reference Of Assessment Reports

- List of Inspection Reports (IR)
- List of Security IR Cover Letters
- List of Assessment Letters/Inspection Plans
- Baseline Inspection Completion Information

Last Modified: August 24, 2007