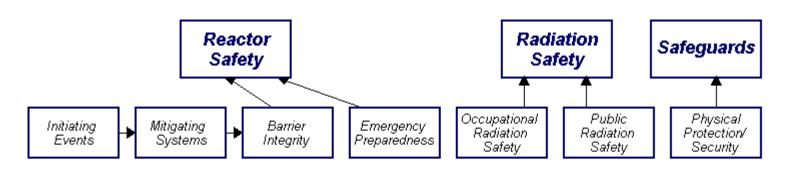
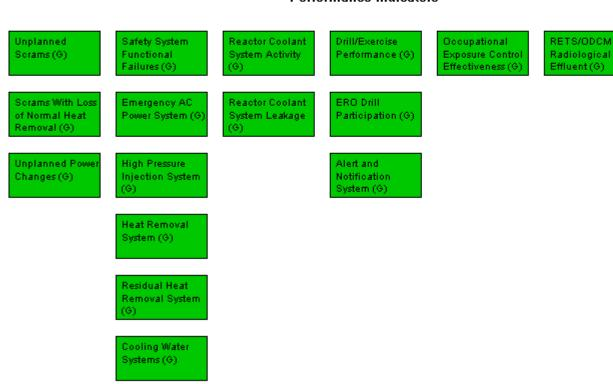
Beaver Valley 1 2Q/2007 Performance Summary





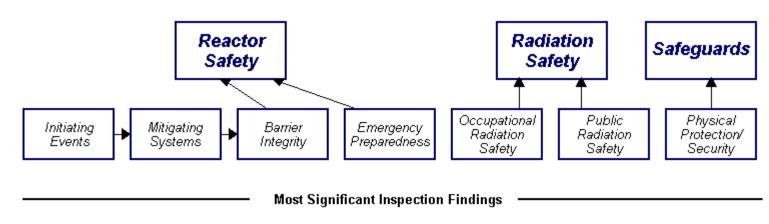
Performance Indicators



Last Modified: August 6, 2007

Legend: R=Red W=White T=Thresholds under development Y=Yellow G=Green I=Insufficient data to calculate PI

N=Not Applicable V=Unique Design



No findings No findings No findings No findings No findings No findings 2Q/2007 this quarter this quarter this quarter this quarter this quarter this quarter No findings No findings No findings No findings No findings 1Q/2007 G this quarter this quarter this quarter this quarter this quarter No findings No findings No findings No findings No findings No findings 4Q/2006 this quarter this quarter this quarter this quarter this quarter this quarter No findings No findings No findings 3Q/2006 G G W (1) this quarter this quarter this quarter

Miscellaneous findings

Additional Inspection & Assessment Information

Assessment Reports/Inspection Plans:

2Q/2007

1Q/2007

4Q/2006

3Q/2006

Cross Reference Of Assessment Reports

- List of Inspection Reports (IR)
- List of Security IR Cover Letters
- List of Assessment Letters/Inspection Plans
- Baseline Inspection Completion Information

Last Modified: August 24, 2007