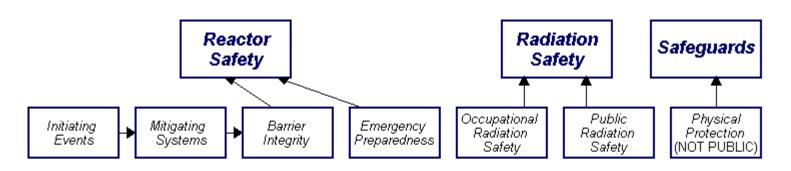
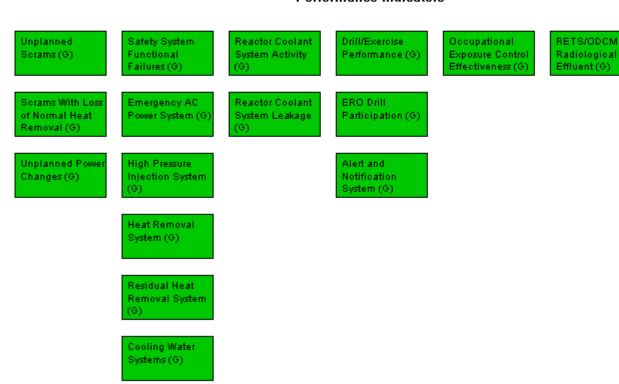
## Indian Point 2 1Q/2007 Performance Summary





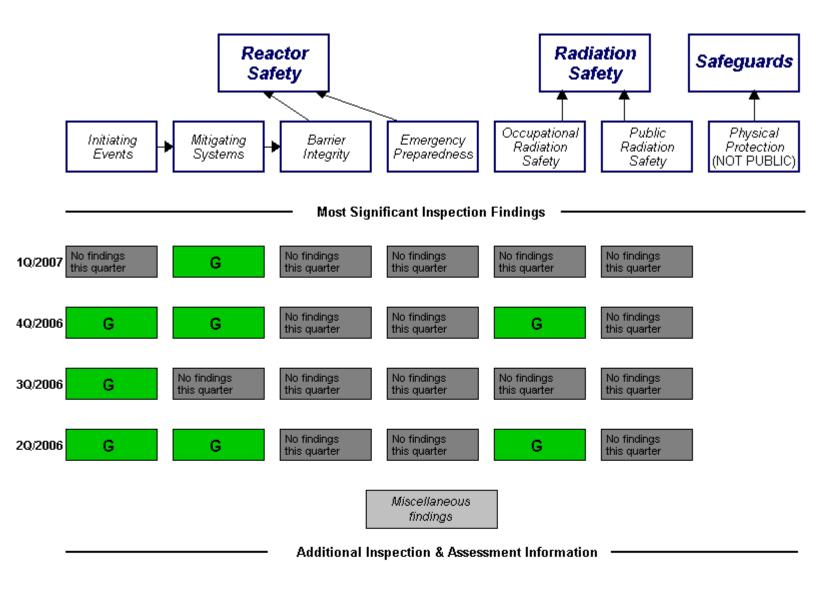
## Performance Indicators



Last Modified: June 1, 2007

Legend: R=Red W=White T=Thresholds under development Y=Yellow G=Green I=Insufficient data to calculate PI

N=Not Applicable V=Unique Design



Assessment Reports/Inspection Plans:

1Q/2007

4Q/2006

3Q/2006

2Q/2006

Cross Reference Of Assessment Reports

A 114 CA

List of Inspection Reports

- List of Assessment Letters/Inspection Plans
- Baseline Inspection Completion Information

Last Modified: June 1, 2007