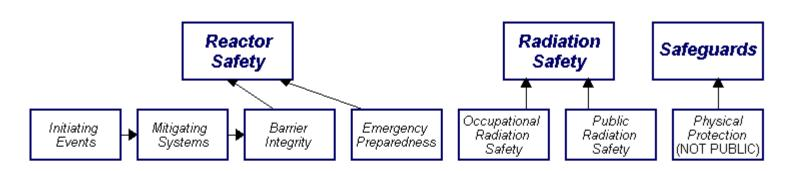
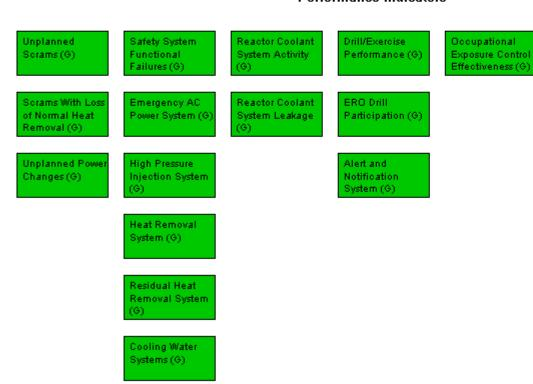
## Grand Gulf 1 1Q/2007 Performance Summary





## Performance Indicators



Last Modified: June 1, 2007

Legend: R=Red

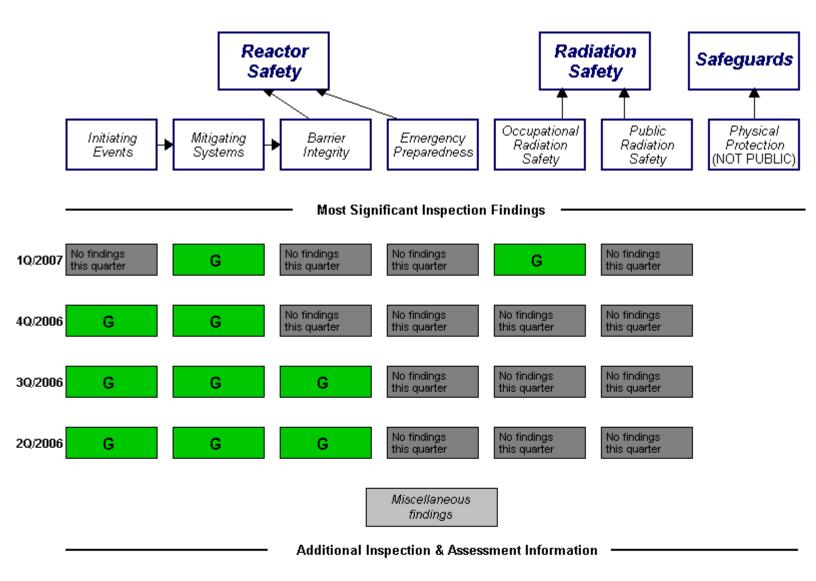
Y=Yellow

W=White T=Thresholds under development G=Green I=Insufficient data to calculate PI N=Not Applicable V=Vnique Design

RETS/ODCM

Radiological

Effluent (G)



Assessment Reports/Inspection Plans:

1Q/2007

4Q/2006

3Q/2006

2Q/2006

Cross Reference Of Assessment Reports

List of Inspection Reports

List of Assessment Letters/Inspection Plans

**Baseline Inspection Completion Information** 

Last Modified: June 1, 2007