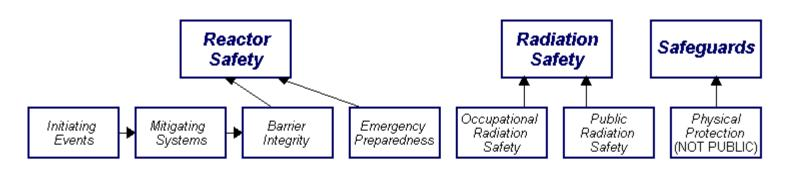
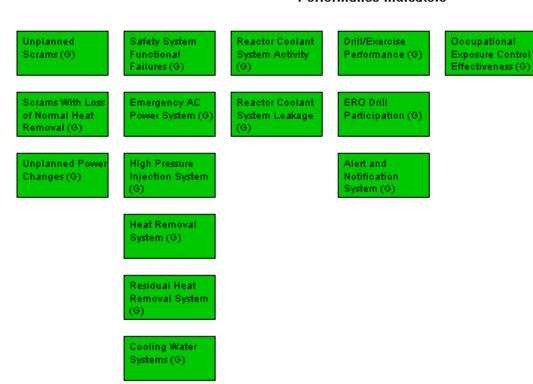
Farley 1 1Q/2007 Performance Summary





Performance Indicators



W=White

G=Green

Last Modified: June 1, 2007

Legend: R=Red

Y=Yellow

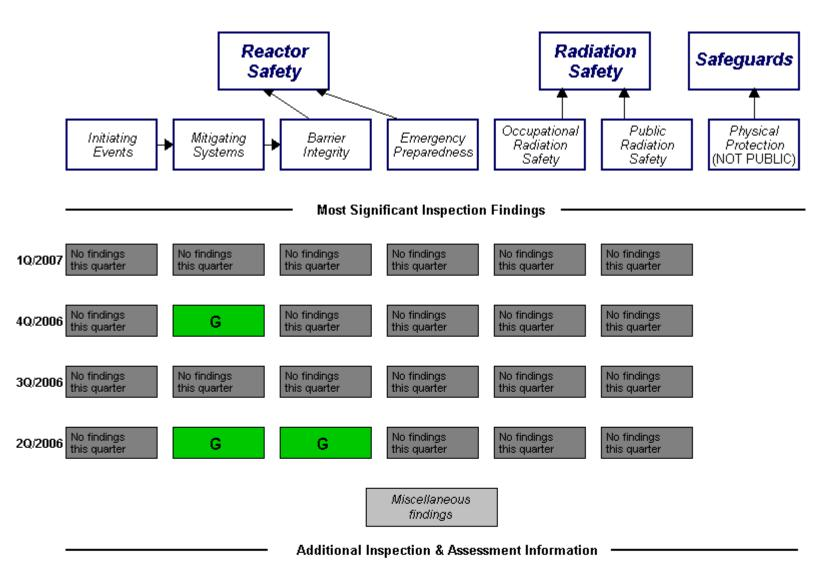
T=Thresholds under development I=Insufficient data to calculate PI

N=Not Applicable V=Vnique Design

RETS/ODCM

Radiological

Effluent (G)



- Assessment Reports/Inspection Plans:
 - 1Q/2007
 - 4Q/2006
 - 3Q/2006
 - 2Q/2006
- Cross Reference Of Assessment Reports

List of Inspection Reports

- List of Assessment Letters/Inspection Plans
- **Baseline Inspection Completion Information**

Last Modified: June 1, 2007