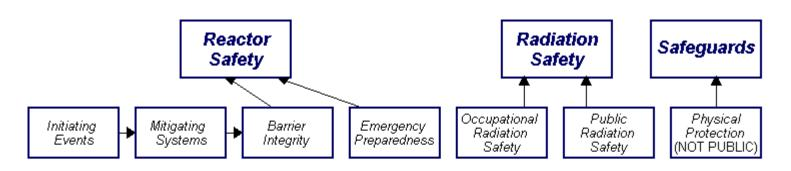
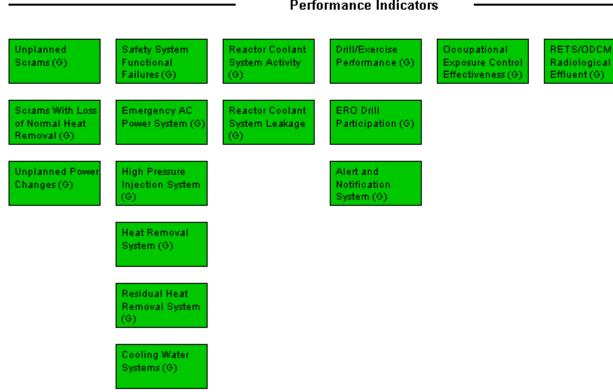
## D.C. Cook 2 1Q/2007 Performance Summary





## Performance Indicators

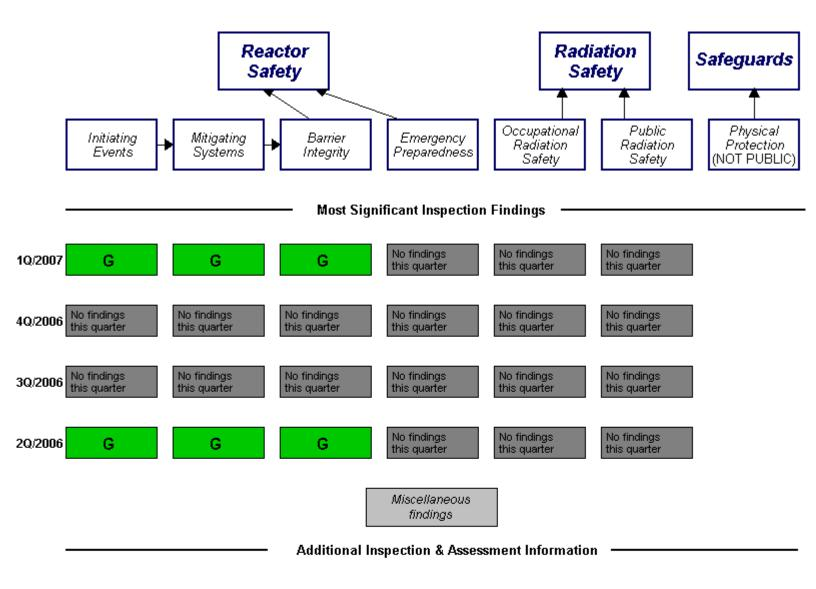


Last Modified: June 1, 2007

Legend: R=Red W=White T=Thresholds under development I=Insufficient data to calculate PI Y=Yellow G=Green

N=Not Applicable

V=Vnique Design



Assessment Reports/Inspection Plans:

1Q/2007

4Q/2006

3Q/2006

2Q/2006

Cross Reference Of Assessment Reports

List of Inspection Reports

List of Assessment Letters/Inspection Plans

**Baseline Inspection Completion Information** 

Last Modified: June 1, 2007