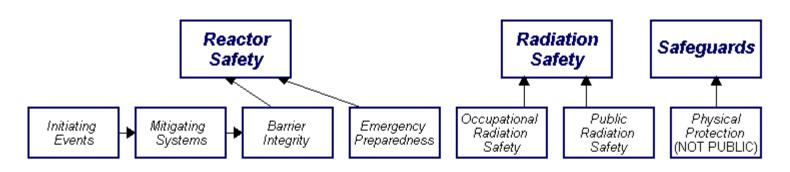
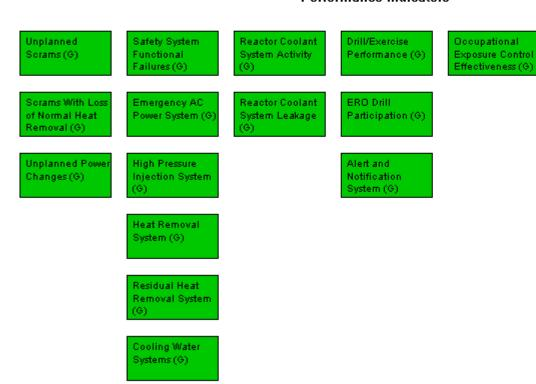
Clinton 1Q/2007 Performance Summary





Performance Indicators



W=White

G=Green

Last Modified: June 1, 2007

Legend: R=Red

Y=Yellow

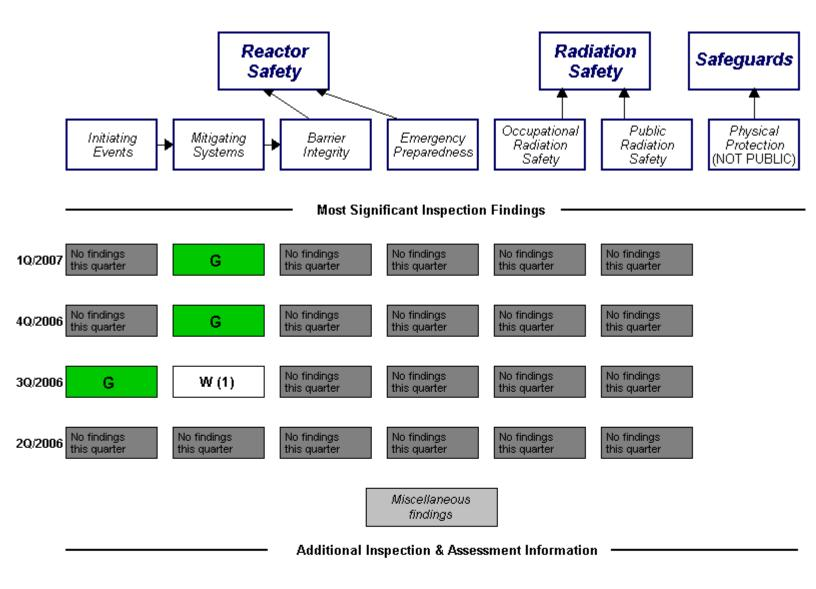
T=Thresholds under development I=Insufficient data to calculate PI

N=Not Applicable V=Vnique Design

RETS/ODCM

Radiological

Effluent (G)



Assessment Reports/Inspection Plans:

1Q/2007

4Q/2006

3Q/2006

2Q/2006

Cross Reference Of Assessment Reports

Last Modified: June 1, 2007

- List of Inspection Reports
- List of Assessment Letters/Inspection Plans
- **Baseline Inspection Completion Information**