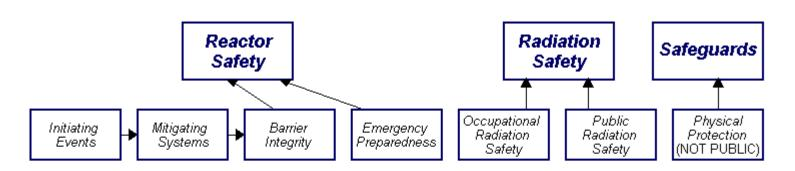
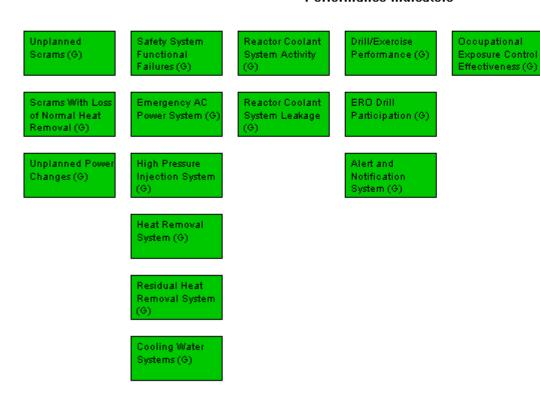
## Calvert Cliffs 2 1Q/2007 Performance Summary





## Performance Indicators



W=White

G=Green

Last Modified: June 1, 2007

Legend: R=Red

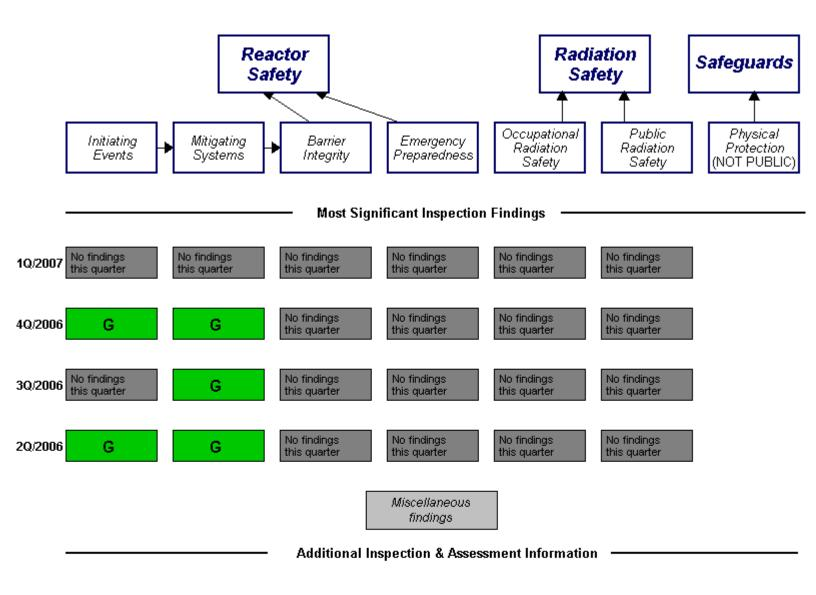
Y=Yellow

T=Thresholds under development I=Insufficient data to calculate PI N=Not Applicable V=Unique Design

RETS/ODCM

Radiological

Effluent (G)



Assessment Reports/Inspection Plans:

1Q/2007

4Q/2006

3Q/2006

2Q/2006

Cross Reference Of Assessment Reports

. \_ \_ \_ \_

List of Inspection Reports

List of Assessment Letters/Inspection Plans

Baseline Inspection Completion Information

Last Modified: June 1, 2007