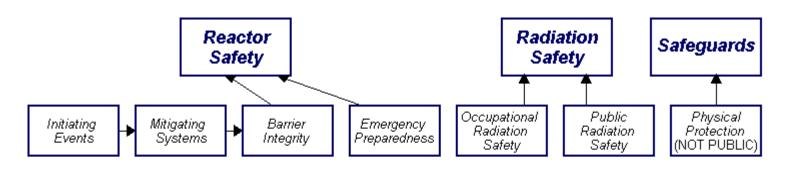
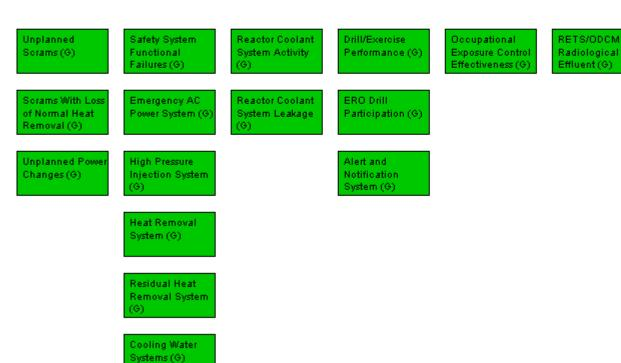
Hope Creek 1 4Q/2006 Performance Summary





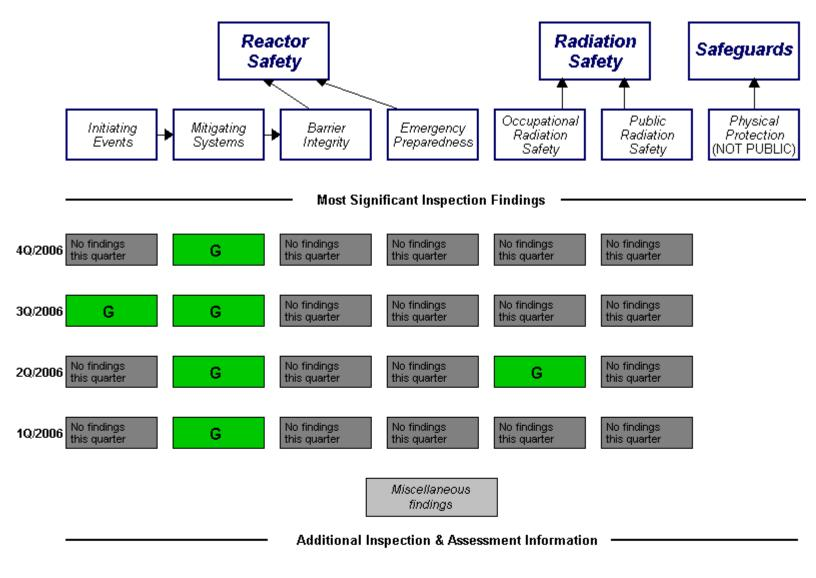
Performance Indicators



Last Modified: February 6, 2007

Legend: R=Red W= Y=Yellow G=

W=White G=Green T=Thresholds under development I=Insufficient data to calculate PI N=Not Applicable V=Unique Design



Assessment Reports/Inspection Plans:

4Q/2006

3Q/2006

2Q/2006

1Q/2006

Cross Reference Of Assessment Reports

List of Inspection Reports

List of Assessment Letters/Inspection Plans

Baseline Inspection Completion Information

Last Modified: March 1, 2007