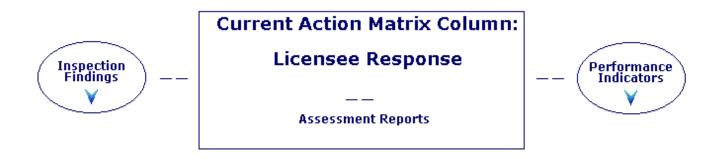
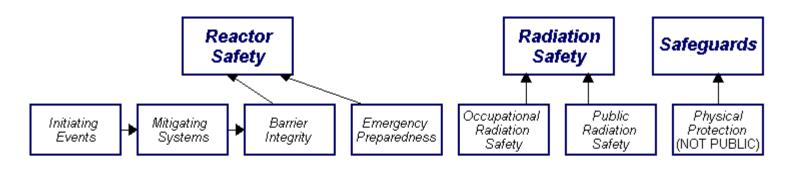
Browns Ferry 2 4Q/2006 Performance Summary





Performance Indicators

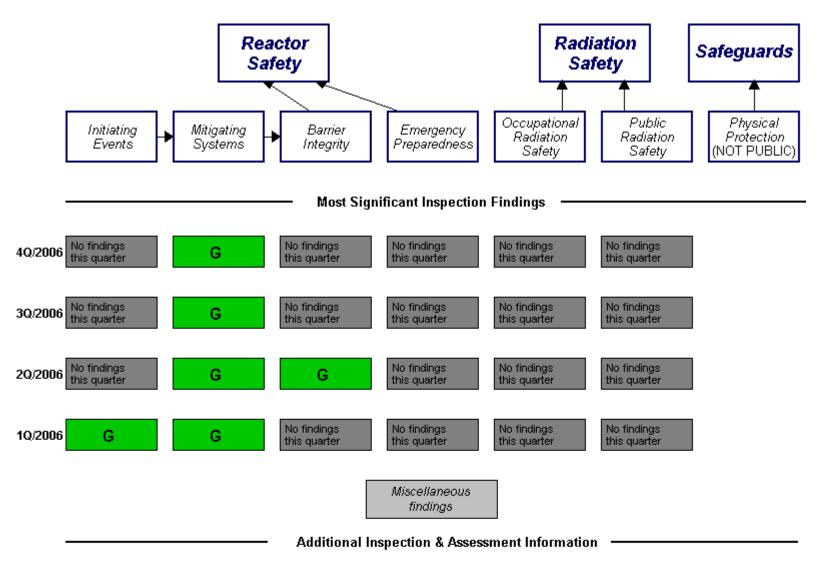


Last Modified: February 6, 2007

Legend: R = RedY=Yellow

W=White G=Green T=Thresholds under development I=Insufficient data to calculate PI

N=Not Applicable V=Unique Design



Assessment Reports/Inspection Plans:

4Q/2006

3Q/2006

2Q/2006

1Q/2006

Cross Reference Of Assessment Reports

Last Modified: March 1, 2007

- List of Inspection Reports
- List of Assessment Letters/Inspection Plans
- **Baseline Inspection Completion Information**