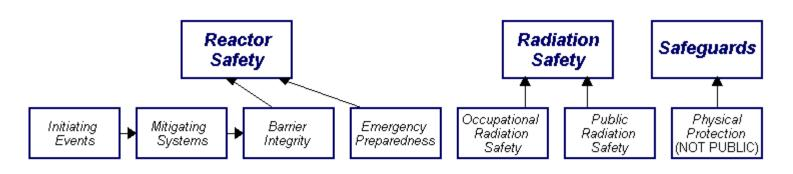
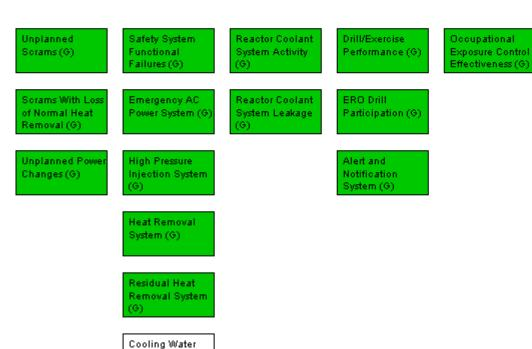
Farley 1 2Q/2006 Performance Summary





Performance Indicators



Last Modified: August 2, 2006

Systems (W)

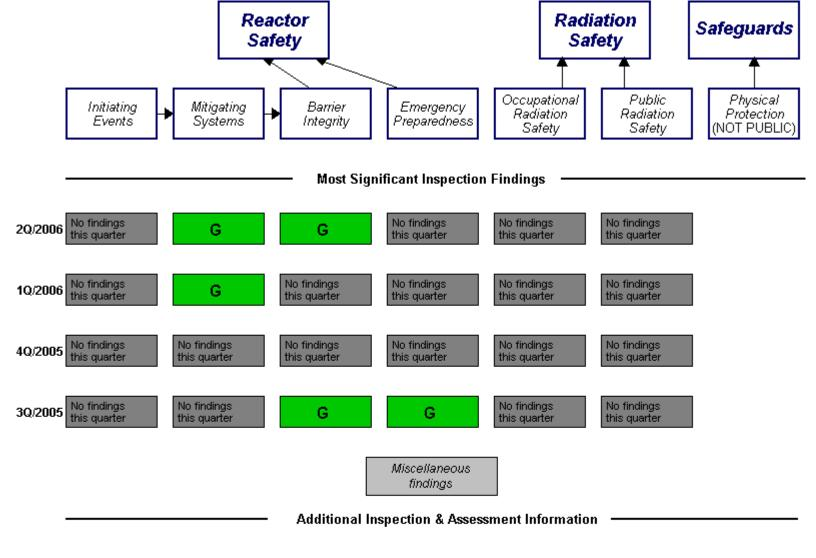
Legend: R=Red W=White T=Thresholds under development Y=Yellow G=Green I=Insufficient data to calculate PI

N=Not Applicable V=Unique Design

RETS/ODCM

Radiological

Effluent (G)



Assessment Reports/Inspection Plans:

2Q/2006

1Q/2006

40/2005

3Q/2005

Cross Reference Of Assessment Reports

- List of Inspection Reports
- List of Assessment Letters/Inspection Plans
- Baseline Inspection Completion Information

Last Modified: August 25, 2006