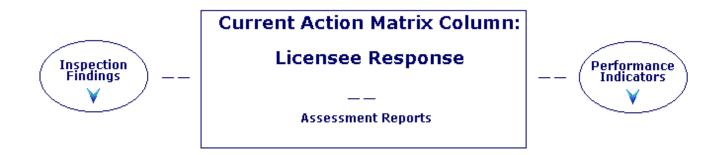
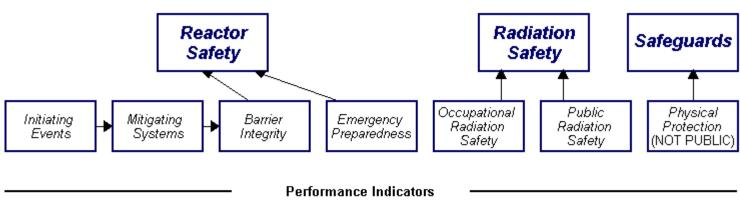

North Anna 2 1Q/2006 Performance Summary





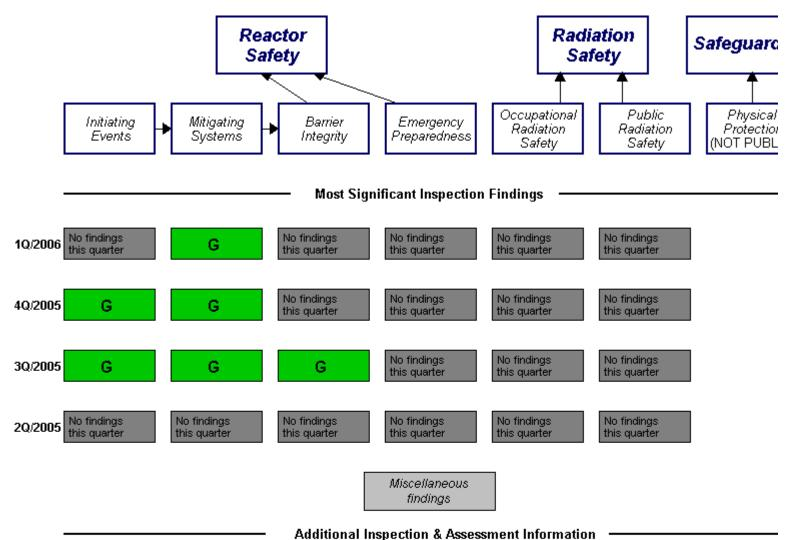


Last Modified: May 5, 2006

Safety System Functional Failures (G)

Legend: R=Red W=White T=Thresholds under development Y=Yellow G=Green I=Insufficient data to calculate PI

N=Not Applicable V=Unique Design



Assessment Reports/Inspection Plans:

1Q/2006

4Q/2005

3Q/2005

20/2005

Cross Reference Of Assessment Reports

List of Inspection Reports

List of Assessment Letters/Inspection Plans

Last Modified: May 25, 2006