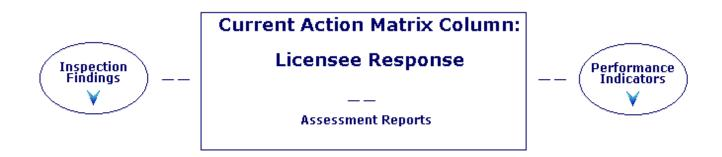
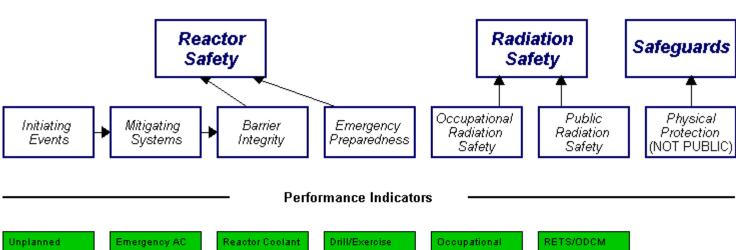

Farley 1 1Q/2006 Performance Summary







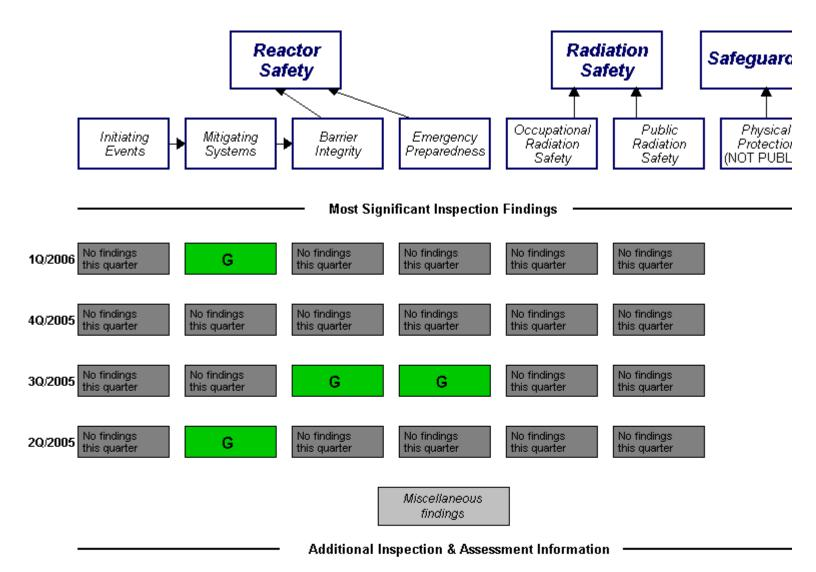
Last Modified: May 5, 2006

Unavailability (G)

Safety System Functional Failures (G)

Legend: R=Red W=White T=Thresholds under development Y=Yellow G=Green I=Insufficient data to calculate PI

N=Not Applicable V=Unique Design



- Assessment Reports/Inspection Plans:
 - 1Q/2006
 - 40/2005
 - 3Q/2005
 - 2Q/2005
- Cross Reference Of Assessment Reports

Last Modified: May 25, 2006

- List of Inspection Reports
- ♦ List of Assessment Letters/Inspection Plans