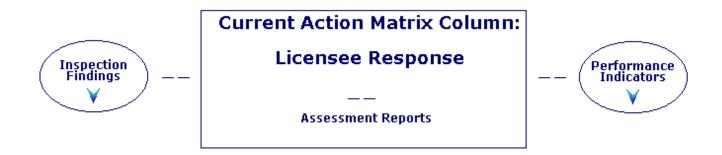
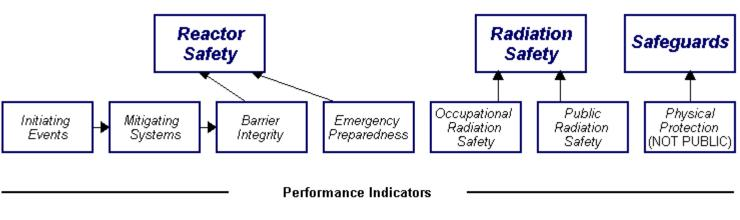

Browns Ferry 3 1Q/2006 Performance Summary





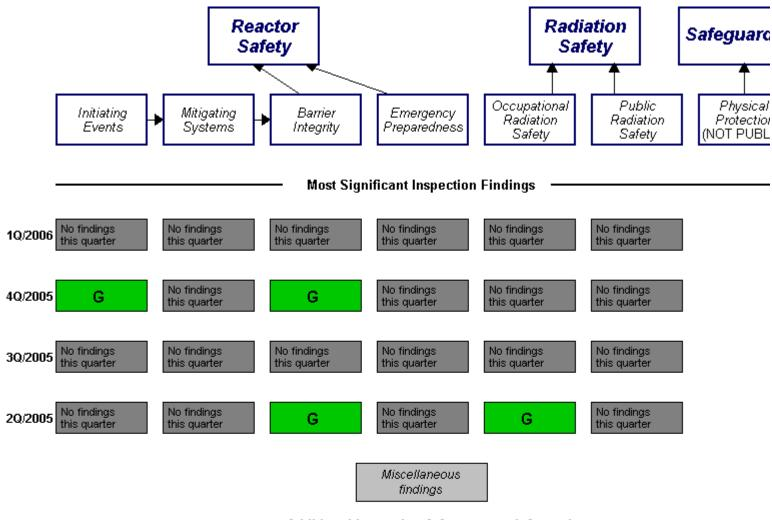


Last Modified: May 5, 2006

Safety System Functional Failures (G)

Legend: R=Red W=White T=Thresholds under development Y=Yellow G=Green I=Insufficient data to calculate PI

N=Not Applicable V=Unique Design



Additional Inspection & Assessment Information

List of Inspection Reports

List of Assessment Letters/Inspection Plans

- **Assessment Reports/Inspection Plans:**
 - 1Q/2006
 - 4Q/2005
 - 3Q/2005
 - 20/2005
- Cross Reference Of Assessment Reports

Last Modified: May 25, 2006