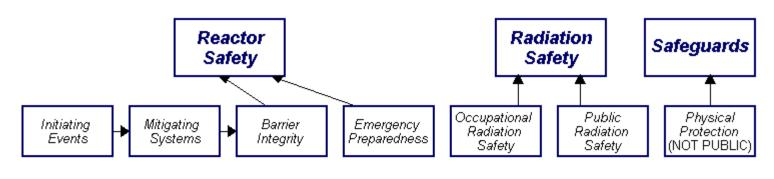
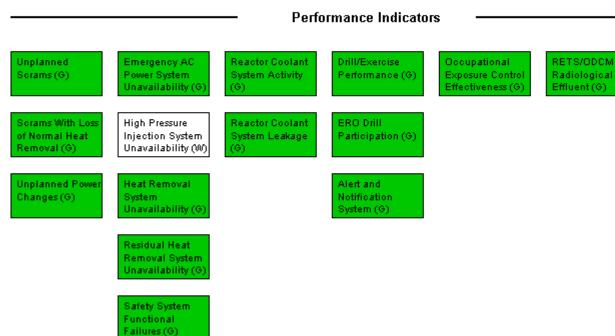
Columbia Generating Station 4Q/2005 Performance Summary



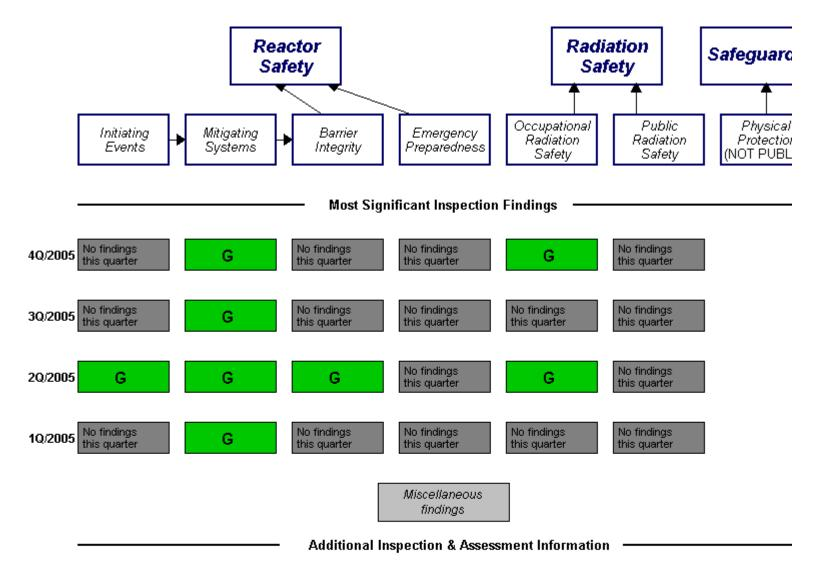




Last Modified: January 30, 2006

Legend: R=Red W=White T=Thresholds under development Y=Yellow G=Green I=Insufficient data to calculate PI

N=Not Applicable V=Unique Design



List of Inspection Reports

List of Assessment Letters/Inspection Plans

Assessment Reports/Inspection Plans:

4Q/2005

30/2005

2Q/2005

1Q/2005

Cross Reference Of Assessment Reports

Last Modified: March 3, 2006