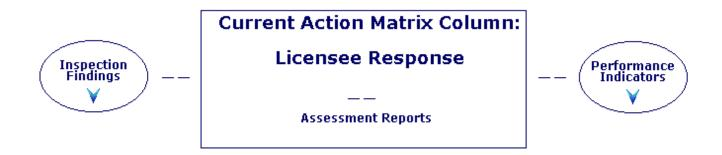
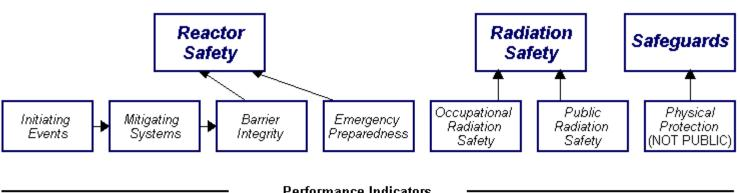
## **Browns Ferry 2** 4Q/2005 Performance Summary





## Performance Indicators

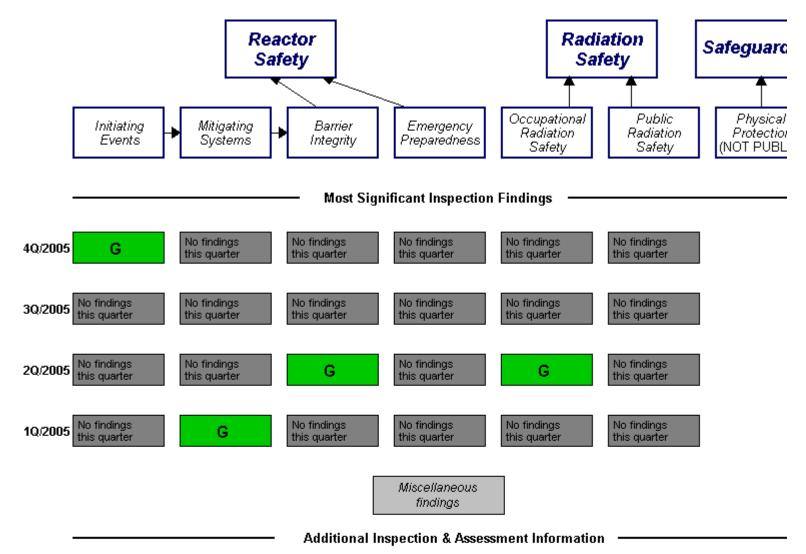


Last Modified: January 30, 2006

Failures (G)

T=Thresholds under development I=Insufficient data to calculate PI Legend: R=Red Y=Yellow W=White G=Green

N=Not Applicable V=Unique Design



Assessment Reports/Inspection Plans:

4Q/2005

30/2005

2Q/2005

10/2005

Cross Reference Of Assessment Reports

Last Modified: March 3, 2006

List of Assessment Letters/Inspection Plans