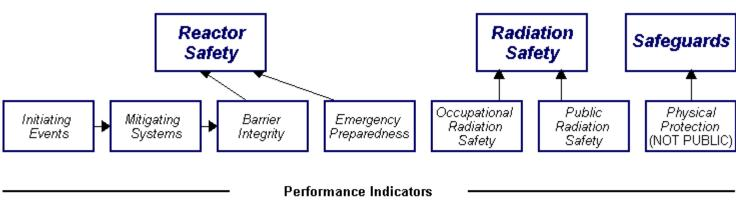

Farley 2 2Q/2005 Performance Summary





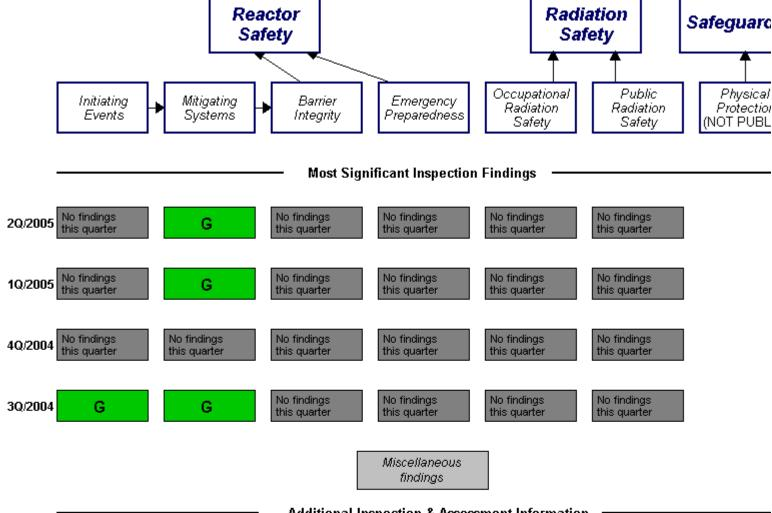


Last Modified: August 3, 2005

Safety System Functional Failures (G)

Legend: R=Red W=White T=Thresholds under development Y=Yellow G=Green I=Insufficient data to calculate PI

N=Not Applicable V=Unique Design



Additional Inspection & Assessment Information

Assessment Reports/Inspection Plans:

2Q/2005

10/2005

4Q/2004

30/2004

Cross Reference Of Assessment Reports

List of Inspection Reports

♦ List of Assessment Letters/Inspection Plans

Last Modified: August 24, 2005