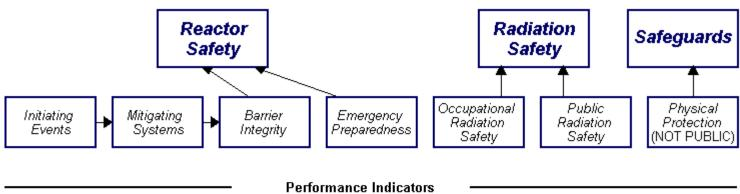
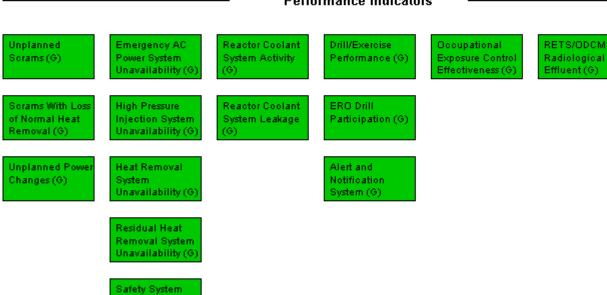
Farley 1 2Q/2005 Performance Summary



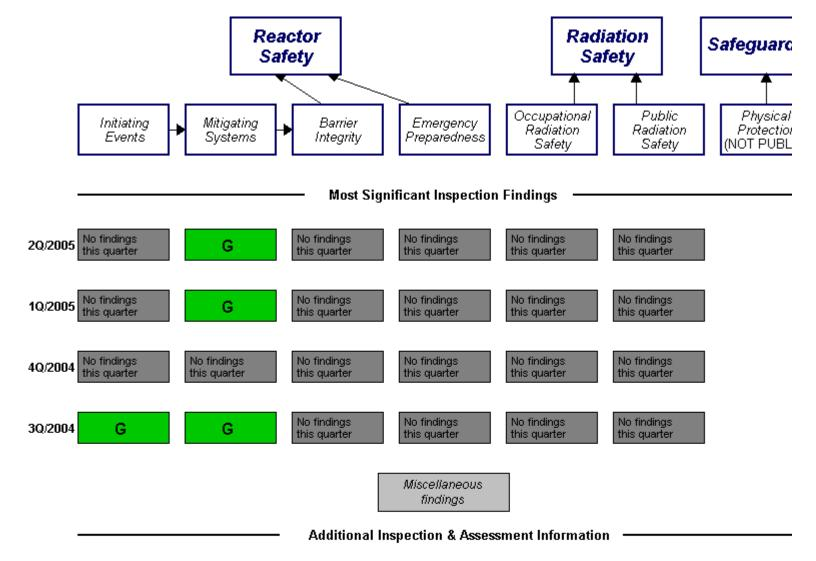




Last Modified: August 3, 2005

Functional Failures (G)

Legend: R=Red Y=Yellow W=White T=Thresholds under development G=Green I=Insufficient data to calculate PI N=Not Applicable V=Unique Design



- Assessment Reports/Inspection Plans:
 - 2Q/2005
 - 10/2005
 - 4Q/2004
 - 30/2004
- Cross Reference Of Assessment Reports

V Cross reference of Assessment reports

List of Inspection Reports

♦ List of Assessment Letters/Inspection Plans

Last Modified: August 24, 2005