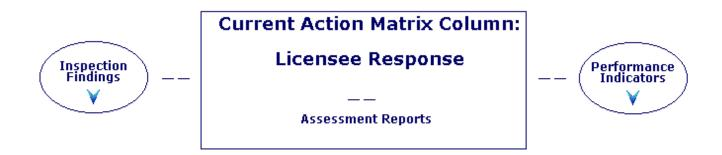
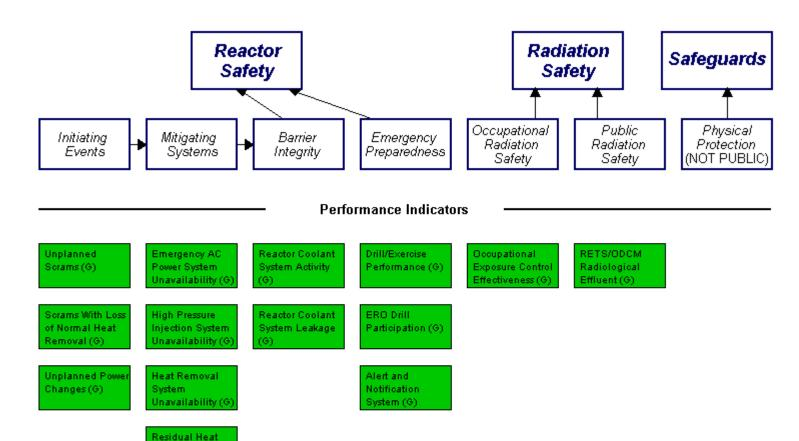
Farley 2 1Q/2005 Performance Summary





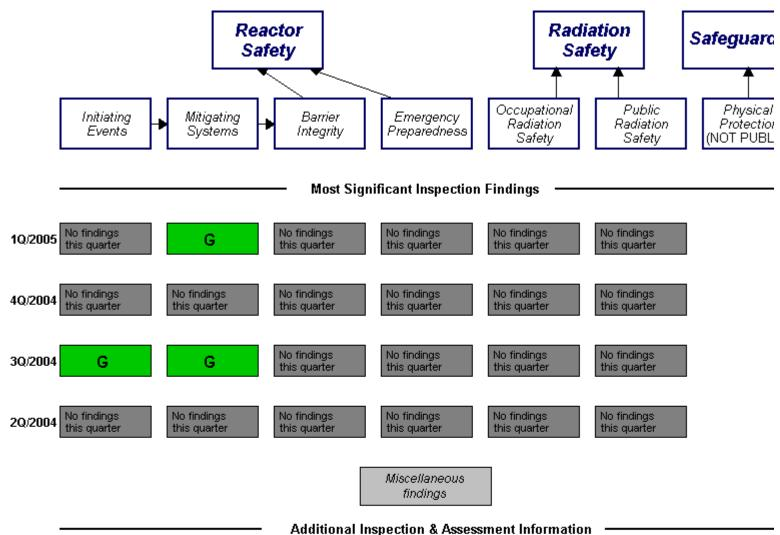
Last Modified: June 17, 2005

Removal System Unavailability (G)

Safety System Functional Failures (G)

Legend: R=Red W=White T=Thresholds under development Y=Yellow G=Green I=Insufficient data to calculate PI

N=Not Applicable V=Unique Design



- **Assessment Reports/Inspection Plans:**
 - 1Q/2005
 - 40/2004
 - 3Q/2004
 - 20/2004
- Cross Reference Of Assessment Reports

List of Inspection Reports

List of Assessment Letters/Inspection Plans

Last Modified: June 17, 2005