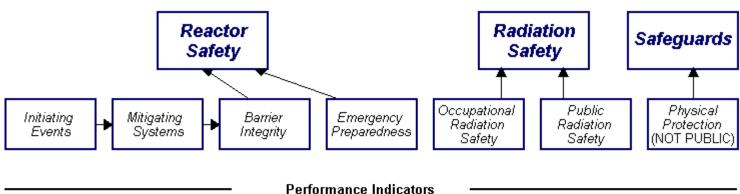
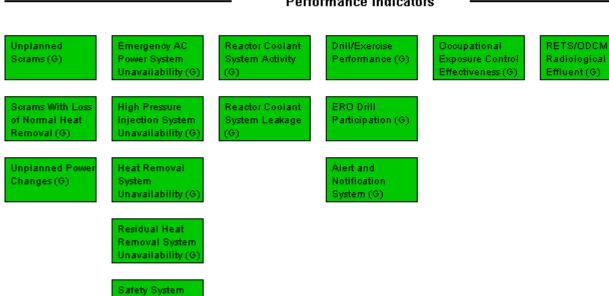
Callaway 1Q/2005 Performance Summary





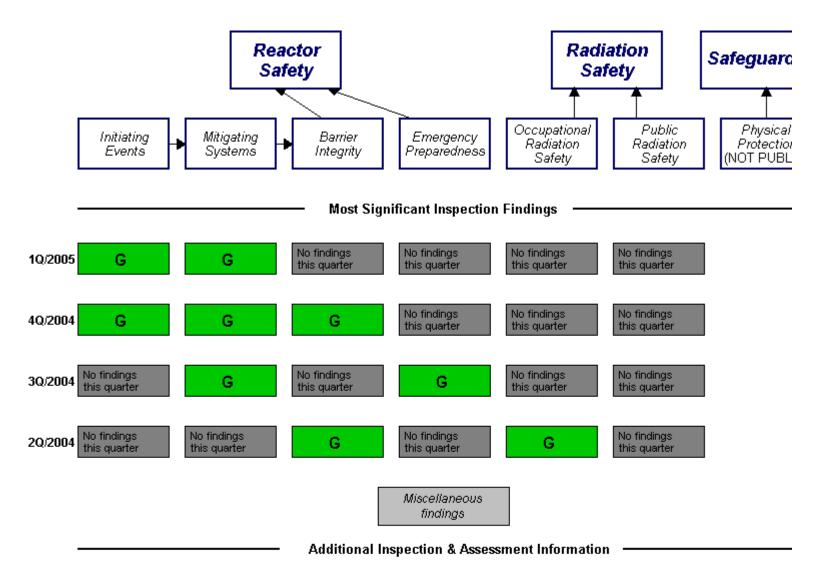


Last Modified: June 17, 2005

Functional Failures (G)

T=Thresholds under development I=Insufficient data to calculate PI Legend: R=Red Y=Yellow W=White G=Green

N=Not Applicable V=Unique Design



- Assessment Reports/Inspection Plans:
 - 1Q/2005
 - 40/2004
 - 3Q/2004
 - 20/2004
- Cross Reference Of Assessment Reports

Last Modified: June 17, 2005

- List of Inspection Reports
- List of Assessment Letters/Inspection Plans