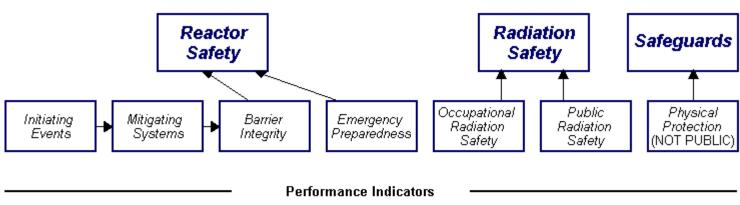
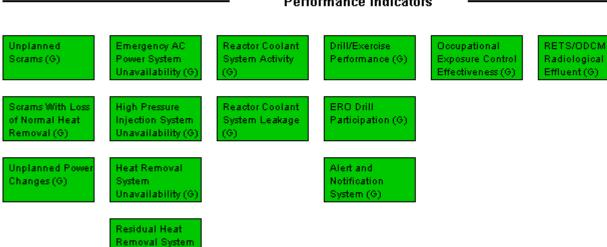
## Beaver Valley 1 1Q/2005 Performance Summary







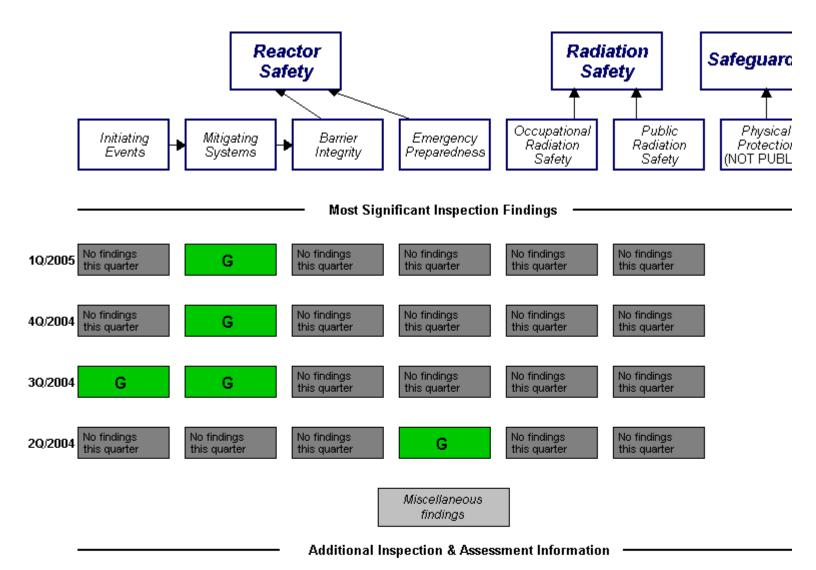
Last Modified: June 17, 2005

Unavailability (G)

Safety System Functional Failures (G)

Legend: R=Red W=White T=Thresholds under development Y=Yellow G=Green I=Insufficient data to calculate PI

N=Not Applicable V=Unique Design



**Assessment Reports/Inspection Plans:** 

1Q/2005

40/2004

3Q/2004

20/2004

Cross Reference Of Assessment Reports

Last Modified: June 17, 2005

List of Inspection Reports

List of Assessment Letters/Inspection Plans